

Product datasheet for MG227229

9620 Medical Center Drive, Ste 200 Rockville, MD 20850, US Phone: +1-888-267-4436 https://www.origene.com techsupport@origene.com EU: info-de@origene.com CN: techsupport@origene.cn

OriGene Technologies, Inc.

Cxcl12 (NM 013655) Mouse Tagged ORF Clone

Product data:

Product Type: Expression Plasmids

Product Name: Cxcl12 (NM_013655) Mouse Tagged ORF Clone

Tag: TurboGFP

Symbol: Cxcl12

Synonyms: PB; Pbsf; PBSF/SD; Scyb1; Scyb12; Sdf; SDF-; Sdf1; TLS; Tlsf; TP; Tpar1

Mammalian Cell

Selection:

Neomycin

Vector: pCMV6-AC-GFP (PS100010)

E. coli Selection: Ampicillin (100 ug/mL)

ORF Nucleotide >MG227229 representing NM_013655

Sequence: Red=Cloning site Blue=ORF Green=Tags(s)

TTTTGTAATACGACTCACTATAGGGCGGCCGGGAATTCGTCGACTGGATCCGGTACCGAGGAGATCTGCC

GCCGCGATCGCC

ATGGACGCCAAGGTCGTCGCCGTGCTGGCCCTGGTGCTGGCCGCGCTCTGCATCAGTGACGGTAAACCAG TCAGCCTGAGCTACCGATGCCCCTGCCGGTTCTTCGAGAGCCACATCGCCAGAGCCAACGTCAAGCATCT GAAAATCCTCAACACTCCAAACTGTGCCCTTCAGATTGTTGCACGGCTGAAGAACAACAACAACAGTG TGCATTGACCCGAAATTAAAGTGGATCCAAGAGTACCTGGAGAAAAGCTTTAAACAAGAGGCTCAAGATG

ACGCGTACGCGGCCGCTCGAG - GFP Tag - GTTTAA

Protein Sequence: >MG227229 representing NM_013655

Red=Cloning site Green=Tags(s)

MDAKVVAVLALVLAALCISDGKPVSLSYRCPCRFFESHIARANVKHLKILNTPNCALQIVARLKNNNRQV

CIDPKLKWIQEYLEKALNKRLKM

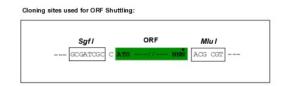
TRTRPLE - GFP Tag - V

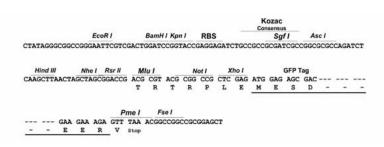
Restriction Sites: Sgfl-Mlul



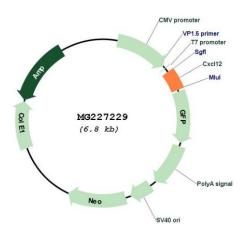


Cloning Scheme:





Plasmid Map:



ACCN: NM_013655

ORF Size: 279 bp



OTI Disclaimer:

Due to the inherent nature of this plasmid, standard methods to replicate additional amounts of DNA in E. coli are highly likely to result in mutations and/or rearrangements. Therefore, OriGene does not guarantee the capability to replicate this plasmid DNA. Additional amounts of DNA can be purchased from OriGene with batch-specific, full-sequence verification at a reduced cost. Please contact our customer care team at customercom or by calling 301.340.3188 option 3 for pricing and delivery.

The molecular sequence of this clone aligns with the gene accession number as a point of reference only. However, individual transcript sequences of the same gene can differ through naturally occurring variations (e.g. polymorphisms), each with its own valid existence. This clone is substantially in agreement with the reference, but a complete review of all prevailing variants is recommended prior to use. <u>More info</u>

OTI Annotation:

This clone was engineered to express the complete ORF with an expression tag. Expression varies depending on the nature of the gene.

Components:

The ORF clone is ion-exchange column purified and shipped in a 2D barcoded Matrix tube containing 10ug of transfection-ready, dried plasmid DNA (reconstitute with 100 ul of water).

Reconstitution Method:

- 1. Centrifuge at 5,000xg for 5min.
- 2. Carefully open the tube and add 100ul of sterile water to dissolve the DNA.
- 3. Close the tube and incubate for 10 minutes at room temperature.
- 4. Briefly vortex the tube and then do a quick spin (less than 5000xg) to concentrate the liquid at the bottom.
- 5. Store the suspended plasmid at -20°C. The DNA is stable for at least one year from date of shipping when stored at -20°C.

RefSeq: <u>NM 013655.4, NP 038683.1</u>

RefSeq Size: 3173 bp
RefSeq ORF: 282 bp
Locus ID: 20315
UniProt ID: P40224
Cytogenetics: 6 F1

Gene Summary:

This gene encodes a member of the alpha chemokine protein family. The encoded protein is secreted and functions as the ligand for the G-protein coupled receptor, chemokine (C-X-C motif) receptor 4. The encoded protein plays a role in many diverse cellular functions, including embryogenesis, immune surveillance, inflammation response, tissue homeostasis, and tumor growth and metastasis. Alternative splicing results in multiple transcript variants. [provided by RefSeq, May 2013]