

## **Product datasheet for MG227069**

## Igf1 (NM 001111276) Mouse Tagged ORF Clone

**Product data:** 

**Product Type:** Expression Plasmids

**Product Name:** Igf1 (NM\_001111276) Mouse Tagged ORF Clone

Tag: TurboGFP

Symbol: lgf1

Synonyms: C730016P09Rik; lgf; lgf-; lgf-1; lgf-l

Mammalian Cell Neomycin

Selection:

**Vector:** pCMV6-AC-GFP (PS100010)

E. coli Selection: Ampicillin (100 ug/mL)

ORF Nucleotide >MG227069 representing NM\_0011111276
Sequence: Red=Cloning site Blue=ORF Green=Tags(s)

TTTTGTAATACGACTCACTATAGGGCGGCCGGGAATTCGTCGACTGGATCCGGTACCGAGGAGATCTGCC

GCCGCGATCGCC

ATGACCGCACCTGCAATAAAGATACACATCATGTCGTCTTCACACCTCTTCTACCTGGCGCTCTGCTTGC
TCACCTTCACCAGCTCCACCACAGCTGGACCAGAGACCCTTTGCGGGGGCTGAGCTGGTGGATGCTCTTCA
GTTCGTGTGTGGACCGAGGGGCTTTTACTTCAACAAGCCCACAGGCTATGGCTCCAGCATTCGGAGGGCA
CCTCAGACAGGCATTGTGGATGAGTGTTGCTTCCGGAGCTGTGATCTGAGGAGACTGGAGATGTACTGTG
CCCCACTGAAGCCTACAAAAGCAGCCCGCTCTATCCGTGCCCAGCGCCACACTGACATGCCCAAGACTCA

 ${\sf GAAGGAAGTACATTTGAAGAACACAAGTAGAGGAAGTGCAGGAAACAAGACCTACAGAATG}$ 

ACGCGTACGCGGCCGCTCGAG - GFP Tag - GTTTAA

Protein Sequence: >MG227069 representing NM\_001111276

Red=Cloning site Green=Tags(s)

MTAPAIKIHIMSSSHLFYLALCLLTFTSSTTAGPETLCGAELVDALQFVCGPRGFYFNKPTGYGSSIRRA PQTGIVDECCFRSCDLRRLEMYCAPLKPTKAARSIRAQRHTDMPKTQKEVHLKNTSRGSAGNKTYRM

TRTRPLE - GFP Tag - V

Restriction Sites: Sgfl-Mlul



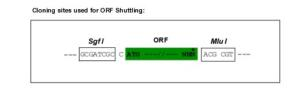
**OriGene Technologies, Inc.** 9620 Medical Center Drive, Ste 200

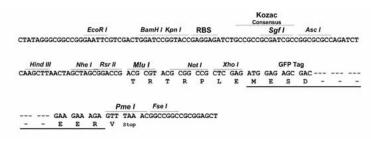
CN: techsupport@origene.cn

Rockville, MD 20850, US Phone: +1-888-267-4436 https://www.origene.com techsupport@origene.com EU: info-de@origene.com

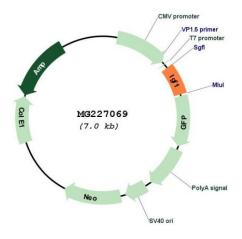


## **Cloning Scheme:**





## Plasmid Map:



**ACCN:** NM\_001111276

ORF Size: 411 bp

**OTI Disclaimer:** The molecular sequence of this clone aligns with the gene accession number as a point of

reference only. However, individual transcript sequences of the same gene can differ through naturally occurring variations (e.g. polymorphisms), each with its own valid existence. This clone is substantially in agreement with the reference, but a complete review of all prevailing

variants is recommended prior to use. More info

ORIGENE

**OTI Annotation:** This clone was engineered to express the complete ORF with an expression tag. Expression

varies depending on the nature of the gene.

**Components:** The ORF clone is ion-exchange column purified and shipped in a 2D barcoded Matrix tube

containing 10ug of transfection-ready, dried plasmid DNA (reconstitute with 100 ul of water).

**Reconstitution Method:** 1. Centrifuge at 5,000xg for 5min.

2. Carefully open the tube and add 100ul of sterile water to dissolve the DNA.

3. Close the tube and incubate for 10 minutes at room temperature.

4. Briefly vortex the tube and then do a quick spin (less than 5000xg) to concentrate the liquid

at the bottom.

5. Store the suspended plasmid at -20°C. The DNA is stable for at least one year from date of

shipping when stored at -20°C.

RefSeq: <u>NM 001111276.1</u>, <u>NP 001104746.1</u>

RefSeq Size: 6987 bp
RefSeq ORF: 414 bp
Locus ID: 16000
Cytogenetics: 10 43.7 cM

**Gene Summary:** This gene encodes a member of the insulin-like growth factor (IGF) family of proteins that

promote growth and development during fetal and postnatal life. This gene is predominantly expressed in the liver and the encoded protein undergoes proteolytic processing to generate a disulfide-linked mature polypeptide. Transgenic disruption of this gene in mice results in reduced postnatal survival and severe growth retardation. Mice lacking the encoded protein exhibit generalized organ hypoplasia including underdevelopment of the central nervous system and developmental defects in bone, muscle and reproductive systems. Alternative splicing results in multiple transcript variants encoding different isoforms that may undergo

similar processing to generate mature protein. [provided by RefSeq, Sep 2015]