



Product datasheet for MG226372

Tial1 (NM_009383) Mouse Tagged ORF Clone

Product data:

Product Type:	Expression Plasmids
Product Name:	Tial1 (NM_009383) Mouse Tagged ORF Clone
Tag:	TurboGFP
Symbol:	Tial1
Synonyms:	5330433G13Rik; AL033329; mTIAR; TIAR
Mammalian Cell Selection:	Neomycin
Vector:	pCMV6-AC-GFP (PS100010)
E. coli Selection:	Ampicillin (100 ug/mL)
Restriction Sites:	Sgfl-Mlul
Cloning Scheme:	Cloning sites used for ORF Shuttling:
	Seef ORF Mini





---- GAA GAA AGA AGA GTT TAA ACGGCCGGCCGCGGAGCT - - E E R V Stop

 ACCN:
 NM_009383

 ORF Size:
 1176 bp



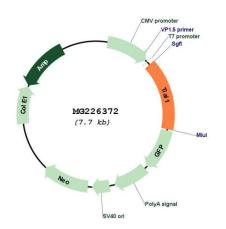
This product is to be used for laboratory only. Not for diagnostic or therapeutic use. ©2023 OriGene Technologies, Inc., 9620 Medical Center Drive, Ste 200, Rockville, MD 20850, US

OriGene Technologies, Inc.

9620 Medical Center Drive, Ste 200 Rockville, MD 20850, US Phone: +1-888-267-4436 https://www.origene.com techsupport@origene.com EU: info-de@origene.com CN: techsupport@origene.cn

GRIGENE Tial1 (NM_009383) Mouse Tagged ORF Clone – MG226372	
OTI Disclaimer:	The molecular sequence of this clone aligns with the gene accession number as a point of reference only. However, individual transcript sequences of the same gene can differ through naturally occurring variations (e.g. polymorphisms), each with its own valid existence. This clone is substantially in agreement with the reference, but a complete review of all prevailing variants is recommended prior to use. <u>More info</u>
OTI Annotation:	This clone was engineered to express the complete ORF with an expression tag. Expression varies depending on the nature of the gene.
Components:	The ORF clone is ion-exchange column purified and shipped in a 2D barcoded Matrix tube containing 10ug of transfection-ready, dried plasmid DNA (reconstitute with 100 ul of water).
Reconstitution Method:	 Centrifuge at 5,000xg for 5min. Carefully open the tube and add 100ul of sterile water to dissolve the DNA. Close the tube and incubate for 10 minutes at room temperature. Briefly vortex the tube and then do a quick spin (less than 5000xg) to concentrate the liquid at the bottom. Store the suspended plasmid at -20°C. The DNA is stable for at least one year from date of shipping when stored at -20°C.
RefSeq:	<u>NM 009383.2, NP 033409.1</u>
RefSeq Size:	4292 bp
RefSeq ORF:	1179 bp
Locus ID:	21843
UniProt ID:	<u>P70318</u>
Cytogenetics:	7 F3
Gene Summary:	RNA-binding protein. Possesses nucleolytic activity against cytotoxic lymphocyte target cells. May be involved in apoptosis (By similarity).[UniProtKB/Swiss-Prot Function]

Product images:



Circular map for MG226372

This product is to be used for laboratory only. Not for diagnostic or therapeutic use. ©2023 OriGene Technologies, Inc., 9620 Medical Center Drive, Ste 200, Rockville, MD 20850, US