

Product datasheet for MG226003

Triqk (NM_173746) Mouse Tagged ORF Clone

Product data:

Product Type: Expression Plasmids

Product Name: Triqk (NM_173746) Mouse Tagged ORF Clone

Tag: TurboGFP

Symbol: Triqk

Synonyms: C130086A10; Gm11818; OTTMUSG00000004461

Mammalian Cell Neomycin

Selection:

E. coli Selection:

Ampicillin (100 ug/mL)

Vector: pCMV6-AC-GFP (PS100010)

ORF Nucleotide >MG226003 representing NM_173746

Sequence: Red=Cloning site Blue=ORF Green=Tags(s)

TTTTGTAATACGACTCACTATAGGGCGGCCGGGAATTCGTCGACTGGATCCGGTACCGAGGAGATCTGCC

GCCGCGATCGCC

CTCCGACTGTCCACGAATATTGACTCTGATCTGGACCTGGATGAAGAT

ACGCGTACGCGGCCGCTCGAG - GFP Tag - GTTTAA

Protein Sequence: >MG226003 representing NM_173746

Red=Cloning site Green=Tags(s)

MGRKDSSNTKLPVDQYRKQIGKQDYKKTKPILRATKLKAEAKKTAIGIKEVGLMLAAILALLLAFYAFFY

LRLSTNIDSDLDLDED

TRTRPLE - GFP Tag - V

Restriction Sites: Sgfl-Mlul



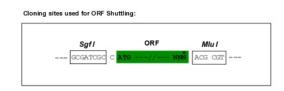
OriGene Technologies, Inc. 9620 Medical Center Drive, Ste 200

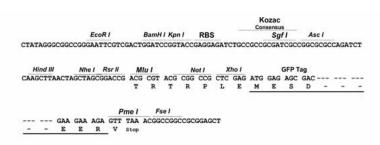
CN: techsupport@origene.cn

Rockville, MD 20850, US Phone: +1-888-267-4436 https://www.origene.com techsupport@origene.com EU: info-de@origene.com

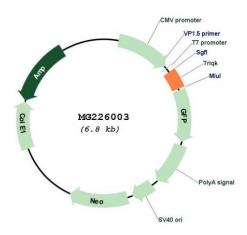


Cloning Scheme:





Plasmid Map:



ACCN: NM_173746

ORF Size: 258 bp

OTI Disclaimer: The molecular sequence of this clone aligns with the gene accession number as a point of

reference only. However, individual transcript sequences of the same gene can differ through naturally occurring variations (e.g. polymorphisms), each with its own valid existence. This clone is substantially in agreement with the reference, but a complete review of all prevailing

variants is recommended prior to use. More info



Triqk (NM_173746) Mouse Tagged ORF Clone - MG226003

OTI Annotation: This clone was engineered to express the complete ORF with an expression tag. Expression

varies depending on the nature of the gene.

Components: The ORF clone is ion-exchange column purified and shipped in a 2D barcoded Matrix tube

containing 10ug of transfection-ready, dried plasmid DNA (reconstitute with 100 ul of water).

Reconstitution Method: 1. Centrifuge at 5,000xg for 5min.

2. Carefully open the tube and add 100ul of sterile water to dissolve the DNA.

3. Close the tube and incubate for 10 minutes at room temperature.

4. Briefly vortex the tube and then do a quick spin (less than 5000xg) to concentrate the liquid

at the bottom.

5. Store the suspended plasmid at -20°C. The DNA is stable for at least one year from date of

shipping when stored at -20°C.

RefSeq: <u>NM 173746.3</u>, <u>NP 776107.2</u>

 RefSeq Size:
 1498 bp

 RefSeq ORF:
 261 bp

 Locus ID:
 208820

 UniProt ID:
 B2B9E1

Cytogenetics: 4

Gene Summary: May play a role in cell growth and maintenance of cell morphology.[UniProtKB/Swiss-Prot

Function]