

Product datasheet for MG225945

9620 Medical Center Drive, Ste 200 Rockville, MD 20850, US Phone: +1-888-267-4436 https://www.origene.com techsupport@origene.com EU: info-de@origene.com CN: techsupport@origene.cn

OriGene Technologies, Inc.

Ccl21a (NM_011124) Mouse Tagged ORF Clone

Product data:

Product Type: Expression Plasmids

Product Name: Ccl21a (NM_011124) Mouse Tagged ORF Clone

Tag: TurboGFP

Symbol: Ccl21a

Synonyms: 6CKBAC2; 6Ckine; ALP; AW987545; CKb9; plt; Scya21; SCYA21a; Scya21b; SLC; Tca4

Mammalian Cell Neomycin

Selection:


Vector: pCMV6-AC-GFP (PS100010)

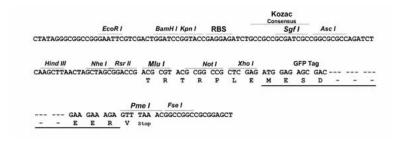
E. coli Selection: Ampicillin (100 ug/mL)

Restriction Sites: Sgfl-Mlul

Cloning Scheme:







ACCN: NM_011124

ORF Size: 399 bp

Ccl21a (NM_011124) Mouse Tagged ORF Clone - MG225945

OTI Disclaimer: The molecular sequence of this clone aligns with the gene accession number as a point of

reference only. However, individual transcript sequences of the same gene can differ through naturally occurring variations (e.g. polymorphisms), each with its own valid existence. This clone is substantially in agreement with the reference, but a complete review of all prevailing

variants is recommended prior to use. More info

OTI Annotation: This clone was engineered to express the complete ORF with an expression tag. Expression

varies depending on the nature of the gene.

Components: The ORF clone is ion-exchange column purified and shipped in a 2D barcoded Matrix tube

containing 10ug of transfection-ready, dried plasmid DNA (reconstitute with 100 ul of water).

Reconstitution Method: 1. Centrifuge at 5,000xg for 5min.

2. Carefully open the tube and add 100ul of sterile water to dissolve the DNA.

3. Close the tube and incubate for 10 minutes at room temperature.

4. Briefly vortex the tube and then do a quick spin (less than 5000xg) to concentrate the liquid

at the bottom.

5. Store the suspended plasmid at -20°C. The DNA is stable for at least one year from date of

shipping when stored at -20°C.

Note: Plasmids are not sterile. For experiments where strict sterility is required, filtration with

0.22um filter is required.

RefSeq: <u>NM 011124.4, NP 035254.1</u>

RefSeq Size: 868 bp
RefSeq ORF: 402 bp
Locus ID: 18829
UniProt ID: P84444

Cytogenetics: 4 22.81 cM

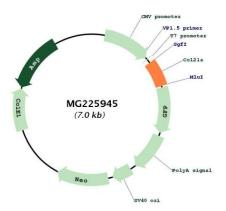
Gene Summary: Inhibits hemopoiesis and stimulates chemotaxis. Chemotactic in vitro for thymocytes and

activated T-cells, but not for B-cells, macrophages, or neutrophils. Potent mesangial cell chemoattractant. Shows preferential activity towards naive T-cells. May play a role in mediating homing of lymphocytes to secondary lymphoid organs. [UniProtKB/Swiss-Prot

Function]



Product images:



Circular map for MG225945