

# **Product datasheet for MG225513**

## Rara (NM\_009024) Mouse Tagged ORF Clone

### **Product data:**

**Product Type:** Expression Plasmids

**Product Name:** Rara (NM\_009024) Mouse Tagged ORF Clone

Tag: TurboGFP

Symbol: Rara

Synonyms: Nr1b1; RAR; RARalpha1

Mammalian Cell Neomycin

Selection:

**Vector:** pCMV6-AC-GFP (PS100010)

E. coli Selection: Ampicillin (100 ug/mL)

#### OriGene Technologies, Inc.

9620 Medical Center Drive, Ste 200 Rockville, MD 20850, US Phone: +1-888-267-4436 https://www.origene.com techsupport@origene.com EU: info-de@origene.com CN: techsupport@origene.cn





ORF Nucleotide Sequence:

>MG225513 representing NM\_009024
Red=Cloning site Blue=ORF Green=Tags(s)

TTTTGTAATACGACTCACTATAGGGCGGCCGGGAATTCGTCGACTGGATCCGGTACCGAGGAGATCTGCCGCCGCGATCGCC

ACGCCTTCTTCTTCCCCCTATGCTGGGTGGACTCTCCCCACCCGGCGCTCTCACCAGCCTCCAGCACCA GCTTCCAGTCAGTGGTTACAGCACACCGTCCCCAGCCACCATCGAGACCCAGAGCAGCAGTTCCGAAGAG AATCATCCGGCTACCACTATGGGGTCAGTGCCTGTGAGGGCTGTAAGGGCTTCTTCCGACGAAGCATCCA GAAGAACATGGTGTATACGTGTCACCGGGACAAGAACTGCATCATCAACAAGGTGACCCGGAACCGCTGC CAGTACTGCCGGCTGCAGAAATGTTTCGACGTGGGCATGTCCAAGGAGTCGGTGCGAAACGATCGAAACA AAAAGAAGAAGAAGCCCCAAGCCCGAGTGCTCAGAGAGCTACACGCTGACGCCTGAGGTGGGCGAGCT CATTGAGAAGGTTCGCAAAGCGCACCAGGAGACCTTCCCGGCCCTCTGCCAGCTGGGCAAGTACACTACG AACAACAGCTCAGAACAACGAGTCTCCCTGGACATTGACCTCTGGGACAAGTTCAGTGAACTCTCCACCA AGTGCATCATTAAGACTGTGGAGTTCGCCAAGCAGCTTCCCGGCTTCACCACCCTCACCATCGCCGACCA GATCACCCTCCTCAAGGCTGCCTGCCTGGATATCCTGATTCTGCGAATCTGCACGCCGGTACACGCCTGAG CAAGACACAATGACCTTCTCAGATGGACTGACCCTGAACCGGACTCAGATGCACAACGCTGGCTTTGGCC CCCTCACCGACTTGGTCTTTGCCTTCGCCAACCAGCTGCTGCCCCTGGAGATGGACGATGCTGAGACTGG ACTGCTCAGTGCCATCTGCCTCATCTGTGGAGACCGACAGGACCTGGAGCCAGACAAGGTGGACATG CTGCAAGAGCCGCTGCTGGAAGCACTGAAAGTCTACGTCCGGAAACGGAGGCCCAGCCGACCCACATGT TCCCCAAGATGCTGATGAAGATCACAGACCTTCGGAGCATCAGCGCCCAAGGGAGCTGAACGGGTGATCAC ATTGAAGATGGAGATCCCAGGCTCCATGCCACCGCTGATCCAGGAAATGCTGGAGAACTCTGAGGGCTTG GACACTCTAAGCGGACAGTCGGGGGGGGGAACACGAGATGGGGGTGGCCTGGCCCCCCCTCCGGGTAGCT GTAGCCCCAGCCTCAGTCCCAGCTCCCACAGAAGCAGCCCAGCCACCCAATCCCCA

ACGCGTACGCGGCCGCTCGAG - GFP Tag - GTTTAA

**Protein Sequence:** 

>MG225513 representing NM\_009024 Red=Cloning site Green=Tags(s)

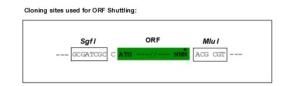
MASNSSSCPTPGGGHLNGYPVPPYAFFFPPMLGGLSPPGALTSLQHQLPVSGYSTPSPATIETQSSSSEE IVPSPPSPPPPLPRIYKPCFVCQDKSSGYHYGVSACEGCKGFFRRSIQKNMVYTCHRDKNCIINKVTRNRC QYCRLQKCFDVGMSKESVRNDRNKKKKEAPKPECSESYTLTPEVGELIEKVRKAHQETFPALCQLGKYTT NNSSEQRVSLDIDLWDKFSELSTKCIIKTVEFAKQLPGFTTLTIADQITLLKAACLDILILRICTRYTPE QDTMTFSDGLTLNRTQMHNAGFGPLTDLVFAFANQLLPLEMDDAETGLLSAICLICGDRQDLEQPDKVDM LQEPLLEALKVYVRKRRPSRPHMFPKMLMKITDLRSISAKGAERVITLKMEIPGSMPPLIQEMLENSEGL DTLSGQSGGGTRDGGGLAPPPGSCSPSLSPSSHRSSPATQSP

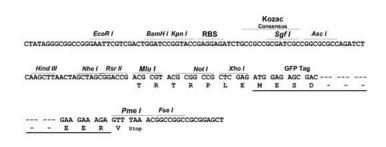
TRTRPLE - GFP Tag - V

**Restriction Sites:** Sgfl-Mlul



#### **Cloning Scheme:**





**ACCN:** NM\_009024

ORF Size: 1386 bp

**OTI Disclaimer:** Due to the inherent nature of this plasmid, standard methods to replicate additional amounts

of DNA in E. coli are highly likely to result in mutations and/or rearrangements. Therefore, OriGene does not guarantee the capability to replicate this plasmid DNA. Additional amounts of DNA can be purchased from OriGene with batch-specific, full-sequence verification at a reduced cost. Please contact our customer care team at <a href="mailto:customercom">customercom</a> or by

calling 301.340.3188 option 3 for pricing and delivery.

The molecular sequence of this clone aligns with the gene accession number as a point of reference only. However, individual transcript sequences of the same gene can differ through naturally occurring variations (e.g. polymorphisms), each with its own valid existence. This clone is substantially in agreement with the reference, but a complete review of all prevailing

variants is recommended prior to use. More info

**OTI Annotation:** This clone was engineered to express the complete ORF with an expression tag. Expression

varies depending on the nature of the gene.

**Components:** The ORF clone is ion-exchange column purified and shipped in a 2D barcoded Matrix tube

containing 10ug of transfection-ready, dried plasmid DNA (reconstitute with 100 ul of water).

**Reconstitution Method:** 1. Centrifuge at 5,000xg for 5min.

2. Carefully open the tube and add 100ul of sterile water to dissolve the DNA.

3. Close the tube and incubate for 10 minutes at room temperature.

4. Briefly vortex the tube and then do a quick spin (less than 5000xg) to concentrate the liquid

at the bottom.

5. Store the suspended plasmid at -20°C. The DNA is stable for at least one year from date of

shipping when stored at -20°C.

RefSeq: <u>NM 009024.2, NP 033050.2</u>



### Rara (NM\_009024) Mouse Tagged ORF Clone - MG225513

 RefSeq Size:
 3251 bp

 RefSeq ORF:
 1389 bp

 Locus ID:
 19401

 UniProt ID:
 P11416

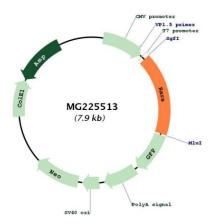
Cytogenetics: 11 62.76 cM

**Gene Summary:** 

Receptor for retinoic acid (PubMed:17205979). Retinoic acid receptors bind as heterodimers to their target response elements in response to their ligands, all-trans or 9-cis retinoic acid, and regulate gene expression in various biological processes (PubMed:17205979). The RXR/RAR heterodimers bind to the retinoic acid response elements (RARE) composed of tandem 5'-AGGTCA-3' sites known as DR1-DR5 (PubMed:17205979). In the absence of ligand, the RXR-RAR heterodimers associate with a multiprotein complex containing transcription corepressors that induce histone deacetylation, chromatin condensation and transcriptional suppression (By similarity). On ligand binding, the corepressors dissociate from the receptors and associate with the coactivators leading to transcriptional activation (PubMed:17205979, PubMed:9230306, PubMed:19078967). Formation of heterocomplex with histone deacetylases might lead to inhibition of RARE DNA element binding and to transcriptional repression (By similarity). Transcriptional activation and RARE DNA element binding might be supported by the transcription factor KLF2 (By similarity). RARA plays an essential role in the regulation of retinoic acid-induced germ cell development during spermatogenesis (PubMed:15901285). Has a role in the survival of early spermatocytes at the beginning prophase of meiosis (PubMed:15901285, PubMed:17905941). In Sertoli cells, may promote the survival and development of early meiotic prophase spermatocytes (PubMed:10660575, PubMed:17905941). In concert with RARG, required for skeletal growth, matrix homeostasis and growth plate function (PubMed:19389355). Together with RXRA, positively regulates microRNA-10a expression, thereby inhibiting the GATA6/VCAM1 signaling response to pulsatile shear stress in vascular endothelial cells (By similarity). In association with HDAC3, HDAC5 and HDAC7 corepressors, plays a role in the repression of microRNA-10a and thereby promotes the inflammatory response (By similarity).[UniProtKB/Swiss-Prot Function]



## **Product images:**



Circular map for MG225513