

Product datasheet for MG225303

Ptp4a3 (NM 008975) Mouse Tagged ORF Clone

Product data:

Product Type: Expression Plasmids

Product Name: Ptp4a3 (NM_008975) Mouse Tagged ORF Clone

Tag: TurboGFP Symbol: Ptp4a3

Synonyms: AV088979; pPtp4a3; Prl-3

Mammalian Cell Neomycin

Selection:

Vector: pCMV6-AC-GFP (PS100010)

E. coli Selection: Ampicillin (100 ug/mL)

ORF Nucleotide >MG225303 representing NM_008975

Sequence: Red=Cloning site Blue=ORF Green=Tags(s)

TTTTGTAATACGACTCACTATAGGGCGGCCGGGAATTCGTCGACTGGATCCGGTACCGAGGAGATCTGCC

GCCGCGATCGCC

ATGGCCCGCATGAACCGGCCTGCGCCTGTGGAGGTGAGCTACCGGCACATGCGCTTCCTCATCACCCACA ACCCCAGCAATGCCACCCTCAGCACGTTCATCGAGGACCTGAAGAAGTACGGGGCTACCACTGTGGTGCG CGTGTGTGAAGTGACCCTATGACAAGACCCCCCTGGAGAAGGACGGCATCACTGTTGTGGACTGGCCCTTT GATGATGGAGCGCCCCTCCTGGCAAAGTGGTAGAGGACTGGCTGAGCCTGCTGAAGGCCAAGTTCTACA ATGACCCGGGAAGCTGCGTAGCTGTGCACTGTTGTGGCGGGCCTGGGAAGGCCCCAGTGCTCGTGGCTCT CGCCCTCATCGAGAGCCGGGATGAAGTACCAGGACGCCCATCCAGTTCATCCGACAGAAGCGCCGTGGGGCC ATCAACAGCAAGCAGCTCACCTACCTGGAGAAGTACCGGCCTAAGCAGAAGCTGAGGTTCAAAAGACCCAC

ACACGCACAAGACCAGATGCTGCGTCATG

ACGCGTACGCGGCCGCTCGAG - GFP Tag - GTTTAA

Protein Sequence: >MG225303 representing NM_008975

Red=Cloning site Green=Tags(s)

MARMNRPAPVEVSYRHMRFLITHNPSNATLSTFIEDLKKYGATTVVRVCEVTYDKTPLEKDGITVVDWPF DDGAPPPGKVVEDWLSLLKAKFYNDPGSCVAVHCVAGLGRAPVLVALALIESGMKYEDAIQFIRQKRRGA

INSKQLTYLEKYRPKQRLRFKDPHTHKTRCCVM

TRTRPLE - GFP Tag - V

Restriction Sites: Sgfl-Mlul



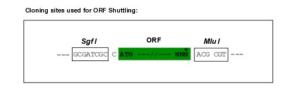
OriGene Technologies, Inc. 9620 Medical Center Drive, Ste 200

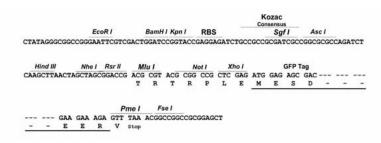
CN: techsupport@origene.cn

Rockville, MD 20850, US Phone: +1-888-267-4436 https://www.origene.com techsupport@origene.com EU: info-de@origene.com

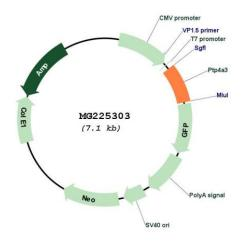


Cloning Scheme:





Plasmid Map:



ACCN: NM_008975

ORF Size: 519 bp

OTI Disclaimer: The molecular sequence of this clone aligns with the gene accession number as a point of

reference only. However, individual transcript sequences of the same gene can differ through naturally occurring variations (e.g. polymorphisms), each with its own valid existence. This clone is substantially in agreement with the reference, but a complete review of all prevailing

variants is recommended prior to use. More info

OTI Annotation: This clone was engineered to express the complete ORF with an expression tag. Expression

varies depending on the nature of the gene.



Components: The ORF clone is ion-exchange column purified and shipped in a 2D barcoded Matrix tube

containing 10ug of transfection-ready, dried plasmid DNA (reconstitute with 100 ul of water).

Reconstitution Method: 1. Centrifuge at 5,000xg for 5min.

2. Carefully open the tube and add 100ul of sterile water to dissolve the DNA.

3. Close the tube and incubate for 10 minutes at room temperature.

4. Briefly vortex the tube and then do a quick spin (less than 5000xg) to concentrate the liquid

at the bottom.

5. Store the suspended plasmid at -20°C. The DNA is stable for at least one year from date of

shipping when stored at -20°C.

RefSeq: <u>NM 008975.3, NP 033001.2</u>

RefSeq Size: 3608 bp
RefSeq ORF: 522 bp
Locus ID: 19245
UniProt ID: Q9D658
Cytogenetics: 15 D3

Gene Summary: Protein tyrosine phosphatase which stimulates progression from G1 into S phase during

mitosis. Enhances cell proliferation, cell motility and invasive activity, and promotes cancer metastasis. May be involved in the progression of cardiac hypertrophy by inhibiting

intracellular calcium mobilization in response to angiotensin II.[UniProtKB/Swiss-Prot

Function]