

Product datasheet for MG225150

9620 Medical Center Drive, Ste 200 Rockville, MD 20850, US Phone: +1-888-267-4436 https://www.origene.com techsupport@origene.com EU: info-de@origene.com CN: techsupport@origene.cn

OriGene Technologies, Inc.

Tomm6 (NM 001164729) Mouse Tagged ORF Clone

Product data:

Product Type: Expression Plasmids

Product Name: Tomm6 (NM_001164729) Mouse Tagged ORF Clone

Tag: TurboGFP Symbol: Tomm6

Synonyms: 1110002E23Rik; Al663970

Mammalian Cell Neomycin

Selection:

Vector: pCMV6-AC-GFP (PS100010)

E. coli Selection: Ampicillin (100 ug/mL)

ORF Nucleotide >MG225150 representing NM_001164729
Sequence: Red=Cloning site Blue=ORF Green=Tags(s)

TTTTGTAATACGACTCACTATAGGGCGGCCGGGAATTCGTCGACTGGATCCGGTACCGAGGAGATCTGCC

GCCGCGATCGCC

ATGGCTTCCAGCGGAGTGACGGTGAGCGCCGCCGGGTCGGCCAGCGAGGCCTCAGAGGTTCCAGACAACG TGGGAGACTGGCTCCGCGGTGTCTTCCGCTTCGCCACCGATCGAAACGACTTCCGGAGGAACTTGATCCT CAATTTGGGACTCTTTGCTGCGGGAGTCTGGCTGGCCAGGAACTTGAGTGACATTGATTTGATGGCCCCT

CAGCCAGGGGTG

ACGCGTACGCGGCCGCTCGAG - GFP Tag - GTTTAA

Protein Sequence: >MG225150 representing NM_001164729

Red=Cloning site Green=Tags(s)

MASSGVTVSAAGSASEASEVPDNVGDWLRGVFRFATDRNDFRRNLILNLGLFAAGVWLARNLSDIDLMAP

QPGV

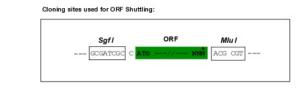
TRTRPLE - GFP Tag - V

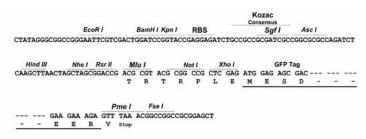
Restriction Sites: Sgfl-Mlul



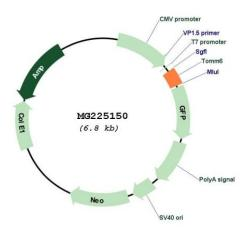


Cloning Scheme:





Plasmid Map:



ACCN: NM_001164729

ORF Size: 222 bp

OTI Disclaimer: The molecular sequence of this clone aligns with the gene accession number as a point of

reference only. However, individual transcript sequences of the same gene can differ through naturally occurring variations (e.g. polymorphisms), each with its own valid existence. This clone is substantially in agreement with the reference, but a complete review of all prevailing

variants is recommended prior to use. More info



Tomm6 (NM_001164729) Mouse Tagged ORF Clone - MG225150

OTI Annotation: This clone was engineered to express the complete ORF with an expression tag. Expression

varies depending on the nature of the gene.

The ORF clone is ion-exchange column purified and shipped in a 2D barcoded Matrix tube Components:

containing 10ug of transfection-ready, dried plasmid DNA (reconstitute with 100 ul of water).

Reconstitution Method: 1. Centrifuge at 5,000xg for 5min.

2. Carefully open the tube and add 100ul of sterile water to dissolve the DNA.

3. Close the tube and incubate for 10 minutes at room temperature.

4. Briefly vortex the tube and then do a quick spin (less than 5000xg) to concentrate the liquid

at the bottom.

5. Store the suspended plasmid at -20°C. The DNA is stable for at least one year from date of

shipping when stored at -20°C.

NM 001164729.1, NP 001158201.1 RefSeq:

RefSeq Size: 1026 bp RefSeq ORF: 225 bp Locus ID: 66119 **UniProt ID:** Q9CQN3 17 C

Cytogenetics: