

Product datasheet for MG224969

Batf3 (NM 030060) Mouse Tagged ORF Clone

Product data:

Product Type: Expression Plasmids

Product Name: Batf3 (NM_030060) Mouse Tagged ORF Clone

Tag: TurboGFP

Symbol: Batf3

Synonyms: 9130211I03Rik; Snft

Mammalian Cell Neomycin

Selection:

Vector:

pCMV6-AC-GFP (PS100010)

E. coli Selection: Ampicillin (100 ug/mL)

ORF Nucleotide >MG224969 representing NM_030060

Sequence: Red=Cloning site Blue=ORF Green=Tags(s)

TTTTGTAATACGACTCACTATAGGGCGGCCGGGAATTCGTCGACTGGATCCGGTACCGAGGAGATCTGCC

GCCGCGATCGCC

ACGA

ACGCGTACGCGGCCGCTCGAG - GFP Tag - GTTTAA

Protein Sequence: >MG224969 representing NM_030060

Red=Cloning site Green=Tags(s)

MSQGPPAVSVLQRSVDAPGNQPQSPKDDDRKVRRREKNRVAAQRSRKKQTQKADKLHEEHESLEQENSVL

RREISKLKEELRHLSEVLKEHEKMCPLLLCPMNFVQLRSDPVASCLPR

TRTRPLE - GFP Tag - V

Restriction Sites: Sgfl-Mlul




OriGene Technologies, Inc. 9620 Medical Center Drive, Ste 200

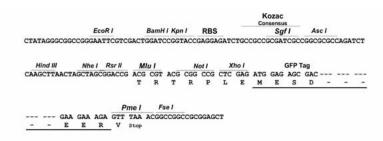
CN: techsupport@origene.cn

Rockville, MD 20850, US Phone: +1-888-267-4436 https://www.origene.com techsupport@origene.com EU: info-de@origene.com

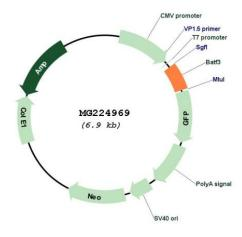


Cloning Scheme:





Plasmid Map:



ACCN: NM_030060

ORF Size: 354 bp

OTI Disclaimer: The molecular sequence of this clone aligns with the gene accession number as a point of

reference only. However, individual transcript sequences of the same gene can differ through naturally occurring variations (e.g. polymorphisms), each with its own valid existence. This clone is substantially in agreement with the reference, but a complete review of all prevailing

variants is recommended prior to use. More info

Batf3 (NM_030060) Mouse Tagged ORF Clone - MG224969

OTI Annotation: This clone was engineered to express the complete ORF with an expression tag. Expression

varies depending on the nature of the gene.

Components: The ORF clone is ion-exchange column purified and shipped in a 2D barcoded Matrix tube

containing 10ug of transfection-ready, dried plasmid DNA (reconstitute with 100 ul of water).

Reconstitution Method: 1. Centrifuge at 5,000xg for 5min.

2. Carefully open the tube and add 100ul of sterile water to dissolve the DNA.

3. Close the tube and incubate for 10 minutes at room temperature.

4. Briefly vortex the tube and then do a quick spin (less than 5000xg) to concentrate the liquid

at the bottom.

5. Store the suspended plasmid at -20°C. The DNA is stable for at least one year from date of

shipping when stored at -20°C.

RefSeq: <u>NM 030060.2</u>, <u>NP 084336.1</u>

 RefSeq Size:
 712 bp

 RefSeq ORF:
 357 bp

 Locus ID:
 381319

 UniProt ID:
 Q9D275

 Cytogenetics:
 1 H6

Gene Summary: AP-1 family transcription factor that controls the differentiation of CD8(+) thymic conventional

dendritic cells in the immune system. Acts via the formation of a heterodimer with JUN family proteins that recognizes and binds DNA sequence 5'-TGA[CG]TCA-3' and regulates expression of target genes. Required for development of CD8-alpha(+) classical dendritic cells (cDCs) and

related CD103(+) dendritic cells that cross-present antigens to CD8 T-cells and produce

interleukin-12 (IL12) in response to pathogens.[UniProtKB/Swiss-Prot Function]