

## **Product datasheet for MG224608**

# Tbata (NM 001017409) Mouse Tagged ORF Clone

**Product data:** 

**Product Type:** Expression Plasmids

**Product Name:** Tbata (NM\_001017409) Mouse Tagged ORF Clone

Tag: TurboGFP

Symbol: Tbata

Synonyms: 1700021K02Rik; Al428928; S; Spatial; Titest

Mammalian Cell

Selection:

Neomycin

Vector: pCMV6-AC-GFP (PS100010)

**E. coli Selection:** Ampicillin (100 ug/mL)

ORF Nucleotide >MG224608 representing NM\_001017409
Sequence: Red=Cloning site Blue=ORF Green=Tags(s)

TTTTGTAATACGACTCACTATAGGGCGGCCGGGAATTCGTCGACTGGATCCGGTACCGAGGAGATCTGCC

GCCGCGATCGCC

TGGCTTCCCGAGTGACTGTCTTCAC

ACGCGTACGCGGCCGCTCGAG - GFP Tag - GTTTAA

Protein Sequence: >MG224608 representing NM\_001017409

Red=Cloning site Green=Tags(s)

LFLGNVYKGSLAPRRDEVTSPKAEPQPETKPENLPRSHGDVGLQKETVVPGIVDFELIHEELKTTKPQTS QPTPSAYRFGRLSHHSFFSRHHPQPQRVTHIQDIAGKPVCVVRDEFSLSALTQPTFLSRCLMGMPTISVP

IGDPQSNRNPQLSTSVLKTQGGQTTPTAPHPHLSCPLRHLEEETEGPGFPSDCLH

TRTRPLE - GFP Tag - V

**Restriction Sites:** Sgfl-Mlul



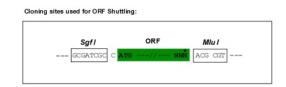
**OriGene Technologies, Inc.** 9620 Medical Center Drive, Ste 200

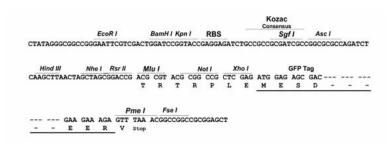
CN: techsupport@origene.cn

Rockville, MD 20850, US Phone: +1-888-267-4436 https://www.origene.com techsupport@origene.com EU: info-de@origene.com



#### **Cloning Scheme:**





**ACCN:** NM\_001017409

ORF Size: 585 bp

**OTI Disclaimer:** The molecular sequence of this clone aligns with the gene accession number as a point of

reference only. However, individual transcript sequences of the same gene can differ through naturally occurring variations (e.g. polymorphisms), each with its own valid existence. This clone is substantially in agreement with the reference, but a complete review of all prevailing

variants is recommended prior to use. More info

**OTI Annotation:** This clone was engineered to express the complete ORF with an expression tag. Expression

varies depending on the nature of the gene.

Components: The ORF clone is ion-exchange column purified and shipped in a 2D barcoded Matrix tube

containing 10ug of transfection-ready, dried plasmid DNA (reconstitute with 100 ul of water).

**Reconstitution Method:** 1. Centrifuge at 5,000xg for 5min.

2. Carefully open the tube and add 100ul of sterile water to dissolve the DNA.

3. Close the tube and incubate for 10 minutes at room temperature.

4. Briefly vortex the tube and then do a quick spin (less than 5000xg) to concentrate the liquid

at the bottom.

5. Store the suspended plasmid at -20°C. The DNA is stable for at least one year from date of

shipping when stored at -20°C.

RefSeq: <u>NM 001017409.1</u>, <u>NP 001017409.1</u>

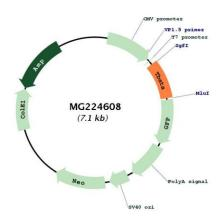
RefSeq Size: 999 bp
RefSeq ORF: 588 bp
Locus ID: 65971
UniProt ID: Q7TSD4
Cytogenetics: 10 B4



### **Gene Summary:**

This gene encodes a putative transcription factor that is highly expressed in thymic cortical stromal cells, and may be involved in T-cell development. Its expression is developmentally regulated in the testis, where it is restricted to the haploid round spermatids during spermatogenesis, and thus this gene may also have a role in the control of male germ cell development. Alternative splicing of this gene results in two sets of transcript variants: the variants containing 5 additional exons at the 3' end encode long isoforms that are highly expressed in the testis, while the variants lacking the 3' end exons encode short isoforms that are highly expressed in the thymus. Most of the transcripts encoding the short isoforms have been shown to initiate translation from non-AUG (CUG) start sites. [provided by RefSeq, Jul 2008]

## **Product images:**



Circular map for MG224608