

Product datasheet for MG224447

Ankrd2 (NM_020033) Mouse Tagged ORF Clone

Product data:

Product Type: Expression Plasmids

Product Name: Ankrd2 (NM_020033) Mouse Tagged ORF Clone

Tag: TurboGFP Symbol: Ankrd2

Synonyms: Arpp; mArpp
Mammalian Cell Neomycin

Selection:


Vector: pCMV6-AC-GFP (PS100010)

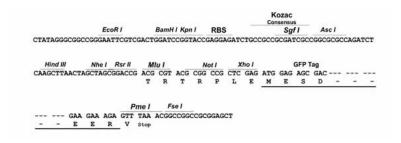
E. coli Selection: Ampicillin (100 ug/mL)

Restriction Sites: Sgfl-Mlul

Cloning Scheme:

Cloning sites used for ORF Shuttling:





ACCN: NM_020033

ORF Size: 984 bp



OriGene Technologies, Inc. 9620 Medical Center Drive, Ste 200

CN: techsupport@origene.cn

Rockville, MD 20850, US Phone: +1-888-267-4436 https://www.origene.com techsupport@origene.com EU: info-de@origene.com

Ankrd2 (NM_020033) Mouse Tagged ORF Clone - MG224447

OTI Disclaimer: The molecular sequence of this clone aligns with the gene accession number as a point of

reference only. However, individual transcript sequences of the same gene can differ through naturally occurring variations (e.g. polymorphisms), each with its own valid existence. This clone is substantially in agreement with the reference, but a complete review of all prevailing

variants is recommended prior to use. More info

OTI Annotation: This clone was engineered to express the complete ORF with an expression tag. Expression

varies depending on the nature of the gene.

Components: The ORF clone is ion-exchange column purified and shipped in a 2D barcoded Matrix tube

containing 10ug of transfection-ready, dried plasmid DNA (reconstitute with 100 ul of water).

Reconstitution Method: 1. Centrifuge at 5,000xg for 5min.

2. Carefully open the tube and add 100ul of sterile water to dissolve the DNA.

3. Close the tube and incubate for 10 minutes at room temperature.

4. Briefly vortex the tube and then do a quick spin (less than 5000xg) to concentrate the liquid

at the bottom.

5. Store the suspended plasmid at -20°C. The DNA is stable for at least one year from date of

shipping when stored at -20°C.

RefSeq: NM 020033.1, NP 064417.1

19 C3

 RefSeq Size:
 1100 bp

 RefSeq ORF:
 987 bp

 Locus ID:
 56642

 UniProt ID:
 Q9WV06

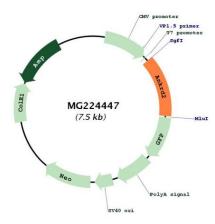
Cytogenetics:

Gene Summary: Functions as a negative regulator of myocyte differentiation. May interact with both

sarcoplasmic structural proteins and nuclear proteins to regulate gene expression during muscle development and in response to muscle stress.[UniProtKB/Swiss-Prot Function]



Product images:



Circular map for MG224447