

Product datasheet for MG224234

Mymx (NM_001177470) Mouse Tagged ORF Clone

Product data:

Product Type: Expression Plasmids

Product Name: Mymx (NM_001177470) Mouse Tagged ORF Clone

Tag: TurboGFP

Symbol: Mymx

Synonyms: EG653016; Esgp; Gm7325; minion; myomerger

Mammalian Cell Neomycin

Selection:


Vector: pCMV6-AC-GFP (PS100010)

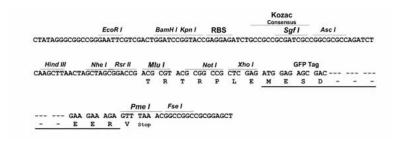
E. coli Selection: Ampicillin (100 ug/mL)

Restriction Sites: Sgfl-Mlul

Cloning Scheme:

Cloning sites used for ORF Shuttling:





ACCN: NM_001177470

ORF Size: 324 bp



OriGene Technologies, Inc. 9620 Medical Center Drive, Ste 200

CN: techsupport@origene.cn

Rockville, MD 20850, US Phone: +1-888-267-4436 https://www.origene.com techsupport@origene.com EU: info-de@origene.com

Mymx (NM_001177470) Mouse Tagged ORF Clone - MG224234

OTI Disclaimer: The molecular sequence of this clone aligns with the gene accession number as a point of

reference only. However, individual transcript sequences of the same gene can differ through naturally occurring variations (e.g. polymorphisms), each with its own valid existence. This clone is substantially in agreement with the reference, but a complete review of all prevailing

variants is recommended prior to use. More info

OTI Annotation: This clone was engineered to express the complete ORF with an expression tag. Expression

varies depending on the nature of the gene.

Components: The ORF clone is ion-exchange column purified and shipped in a 2D barcoded Matrix tube

containing 10ug of transfection-ready, dried plasmid DNA (reconstitute with 100 ul of water).

Reconstitution Method: 1. Centrifuge at 5,000xg for 5min.

2. Carefully open the tube and add 100ul of sterile water to dissolve the DNA.

3. Close the tube and incubate for 10 minutes at room temperature.

4. Briefly vortex the tube and then do a quick spin (less than 5000xg) to concentrate the liquid

at the bottom.

5. Store the suspended plasmid at -20°C. The DNA is stable for at least one year from date of

shipping when stored at -20°C.

RefSeq: <u>NM 001177470.1</u>, <u>NP 001170941.1</u>

17 B3

 RefSeq Size:
 852 bp

 RefSeq ORF:
 327 bp

 Locus ID:
 653016

 UniProt ID:
 Q2Q5T5

Cytogenetics:

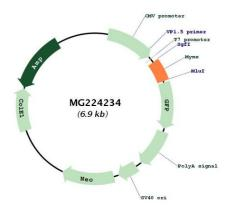
Gene Summary: Myoblast-specific protein that mediates myoblast fusion, an essential step for the formation

of multi-nucleated muscle fibers (PubMed:28386024, PubMed:28569745, PubMed:28569755, PubMed:30197239). Involved in membrane fusion downstream of the lipid mixing step mediated by MYMK (PubMed:30197239). Acts by generating membrane stresses via its extracellular C-terminus, leading to drive fusion pore formation (PubMed:30197239). Acts independently of MYMK (PubMed:30197239). Involved in skeletal muscle regeneration in response to injury by mediating the fusion of satellite cells, a population of muscle stem cells,

with injured myofibers (PubMed:29581287).[UniProtKB/Swiss-Prot Function]



Product images:



Circular map for MG224234