

Product datasheet for MG223760

Lbx1 (NM_010691) Mouse Tagged ORF Clone

Product data:

Product Type: Expression Plasmids

Product Name: Lbx1 (NM_010691) Mouse Tagged ORF Clone

Tag: TurboGFP

Symbol: Lbx1

Synonyms: Lbx1h

Mammalian Cell Neomycin

Selection:

Vector: pCMV6-AC-GFP (PS100010)

E. coli Selection: Ampicillin (100 ug/mL)

ORF Nucleotide >MG223760 representing NM_010691

Sequence: Red=Cloning site Blue=ORF Green=Tags(s)

 ${\tt TTTTGTAATACGACTCACTATAGGGCGGCCGGGAATTCGTCGACTGGATCCGGTACCGAGGAGATCTGCC}$

GCCGCGATCGCC

ACGCGTACGCGGCCGCTCGAG - GFP Tag - GTTTAA



OriGene Technologies, Inc. 9620 Medical Center Drive, Ste 200

CN: techsupport@origene.cn

Rockville, MD 20850, US Phone: +1-888-267-4436 https://www.origene.com techsupport@origene.com EU: info-de@origene.com



Protein Sequence: >MG223760 representing NM_010691

Red=Cloning site Green=Tags(s)

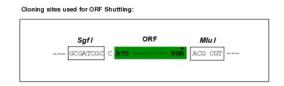
MTSKEDGKAAPGEERRRSPLDHLPPPANSNKPLTPFSIEDILNKPSVRRSYSLCGAAHLLAAADKHAPGG LPLAGRALLSQTSPLCALEELASKTFKGLEVSVLQAAEGRDGMTIFGQRQTPKKRRKSRTAFTNHQIYEL EKRFLYQKYLSPADRDQIAQQLGLTNAQVITWFQNRRAKLKRDLEEMKADVESAKKLGPSGQMDIVALAE LEQNSEASGGGGGGGCGRAKSRPGSPALPPGAPQAPGGGPLQLSPASPLTDQRASSQDCSEDEEDEEIDV DD

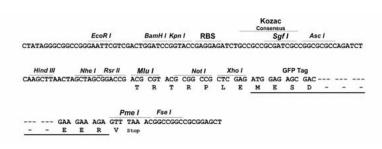
TRTRPLE - GFP Tag - V

Chromatograms: https://cdn.origene.com/chromatograms/ja1884-a10.zip

Restriction Sites: Sgfl-Mlul

Cloning Scheme:





ACCN: NM_010691

ORF Size: 846 bp

OTI Disclaimer: Due to the inherent nature of this plasmid, standard methods to replicate additional amounts

of DNA in E. coli are highly likely to result in mutations and/or rearrangements. Therefore, OriGene does not guarantee the capability to replicate this plasmid DNA. Additional amounts of DNA can be purchased from OriGene with batch-specific, full-sequence verification at a reduced cost. Please contact our customer care team at customercom or by

calling 301.340.3188 option 3 for pricing and delivery.

The molecular sequence of this clone aligns with the gene accession number as a point of reference only. However, individual transcript sequences of the same gene can differ through naturally occurring variations (e.g. polymorphisms), each with its own valid existence. This clone is substantially in agreement with the reference, but a complete review of all prevailing variants is recommended prior to use. <u>More info</u>



OTI Annotation: This clone was engineered to express the complete ORF with an expression tag. Expression

varies depending on the nature of the gene.

Components: The ORF clone is ion-exchange column purified and shipped in a 2D barcoded Matrix tube

containing 10ug of transfection-ready, dried plasmid DNA (reconstitute with 100 ul of water).

Reconstitution Method: 1. Centrifuge at 5,000xg for 5min.

2. Carefully open the tube and add 100ul of sterile water to dissolve the DNA.

3. Close the tube and incubate for 10 minutes at room temperature.

4. Briefly vortex the tube and then do a quick spin (less than 5000xg) to concentrate the liquid

at the bottom.

5. Store the suspended plasmid at -20°C. The DNA is stable for at least one year from date of

shipping when stored at -20°C.

RefSeq: <u>NM 010691.6</u>

 RefSeq Size:
 864 bp

 RefSeq ORF:
 849 bp

 Locus ID:
 16814

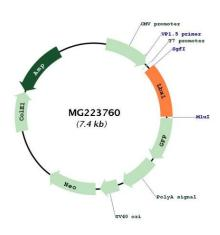
 UniProt ID:
 P52955

 Cytogenetics:
 19 C3

Gene Summary: Transcription factor required for the development of GABAergic interneurons in the dorsal

horn of the spinal cord and migration and further development of hypaxial muscle precursor cells for limb muscles, diaphragm and hypoglossal cord.[UniProtKB/Swiss-Prot Function]

Product images:



Circular map for MG223760