

Product datasheet for MG223414

Artn (NM_009711) Mouse Tagged ORF Clone

Product data:

Product Type: Expression Plasmids

Product Name: Artn (NM_009711) Mouse Tagged ORF Clone

Tag: TurboGFP

Symbol: Artn

Synonyms: neub; neublastin

Mammalian Cell Neomycin

Selection:

Vector: pCMV6-AC-GFP (PS100010)

E. coli Selection: Ampicillin (100 ug/mL)

ORF Nucleotide >MG223414 representing NM_009711

Sequence: Red=Cloning site Blue=ORF Green=Tags(s)

TTTTGTAATACGACTCACTATAGGGCGGCCGGGAATTCGTCGACTGGATCCGGTACCGAGGAGATCTGCC

GCCGCGATCGCC

ACCGTGGACCACCTCTCCGCCACTGCCTGCGGCTGTCTGGGC

ACGCGTACGCGGCCGCTCGAG - GFP Tag - GTTTAA



OriGene Technologies, Inc. 9620 Medical Center Drive, Ste 200

CN: techsupport@origene.cn

Rockville, MD 20850, US Phone: +1-888-267-4436 https://www.origene.com techsupport@origene.com EU: info-de@origene.com



Protein Sequence: >MG223414 representing NM_009711

Red=Cloning site Green=Tags(s)

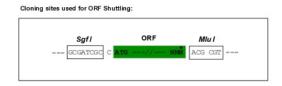
MELGLAEPTALSHCLRPRWQSAWWPTLAVLALLSCVTEASLDPMSRSPAARDGPSPVLAPPTDHLPGGHT AHLCSERTLRPPPQSPQPAPPPPGPALQSPPAALRGARAARAGTRSSRARTTDARGCRLRSQLVPVSALG LGHSSDELIRFRFCSGSCRRARSQHDLSLASLLGAGALRSPPGSRPISQPCCRPTRYEAVSFMDVNSTWR TVDHLSATACGCLG

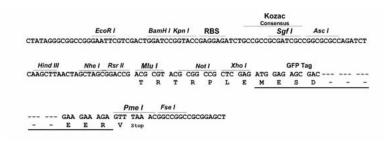
TRTRPLE - GFP Tag - V

Restriction Sites:

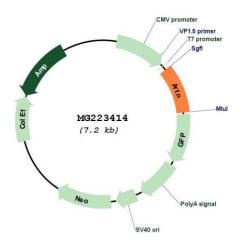
Sgfl-Mlul

Cloning Scheme:





Plasmid Map:



ACCN: NM_009711

ORF Size: 672 bp

Artn (NM_009711) Mouse Tagged ORF Clone - MG223414

OTI Disclaimer: The molecular sequence of this clone aligns with the gene accession number as a point of

reference only. However, individual transcript sequences of the same gene can differ through naturally occurring variations (e.g. polymorphisms), each with its own valid existence. This clone is substantially in agreement with the reference, but a complete review of all prevailing

variants is recommended prior to use. More info

OTI Annotation: This clone was engineered to express the complete ORF with an expression tag. Expression

varies depending on the nature of the gene.

Components: The ORF clone is ion-exchange column purified and shipped in a 2D barcoded Matrix tube

containing 10ug of transfection-ready, dried plasmid DNA (reconstitute with 100 ul of water).

Reconstitution Method: 1. Centrifuge at 5,000xg for 5min.

2. Carefully open the tube and add 100ul of sterile water to dissolve the DNA.

3. Close the tube and incubate for 10 minutes at room temperature.

4. Briefly vortex the tube and then do a quick spin (less than 5000xg) to concentrate the liquid

at the bottom.

5. Store the suspended plasmid at -20°C. The DNA is stable for at least one year from date of

shipping when stored at -20°C.

RefSeq: NM 009711.4, NP 033841.1

 RefSeq Size:
 2177 bp

 RefSeq ORF:
 675 bp

 Locus ID:
 11876

 UniProt ID:
 Q9Z0L2

Cytogenetics: 4 D1

Gene Summary:

This gene encodes a secreted ligand of the glial cell line-derived neurotrophic factor (GDNF) subfamily and TGF-beta (transforming growth factor-beta) superfamily of proteins. Ligands of this family bind various TGF-beta receptors leading to recruitment and activation of SMAD family transcription factors that regulate gene expression. The encoded preproprotein is proteolytically processed to generate each subunit of the disulfide-linked homodimer. This protein signals through the RET receptor and GFR alpha 3 coreceptor, and supports the survival of a number of peripheral neuron populations and at least one population of dopaminergic CNS neurons. Mice lacking a functional copy of this gene exhibit ptosis and impaired development of the sympathetic nervous system. [provided by RefSeq, Aug 2016]