

Product datasheet for MG223045

Tmed9 (NM_026211) Mouse Tagged ORF Clone

Product data:

Product Type: Expression Plasmids

Product Name: Tmed9 (NM_026211) Mouse Tagged ORF Clone

Tag: TurboGFP

Synonyms: 2400003B06Rik

Mammalian Cell Neomycin

Selection:

Symbol:

Vector: pCMV6-AC-GFP (PS100010)

E. coli Selection: Ampicillin (100 ug/mL)

ORF Nucleotide >MG223045 representing NM_026211

Tmed9

Sequence: Red=Cloning site Blue=ORF Green=Tags(s)

TTTTGTAATACGACTCACTATAGGGCGGCCGGGAATTCGTCGACTGGATCCGGTACCGAGGAGATCTGCC

GCCGCGATCGCC

TGGTG

ACGCGTACGCGGCCGCTCGAG - GFP Tag - GTTTAA



OriGene Technologies, Inc. 9620 Medical Center Drive, Ste 200

CN: techsupport@origene.cn

Rockville, MD 20850, US Phone: +1-888-267-4436 https://www.origene.com techsupport@origene.com EU: info-de@origene.com



Protein Sequence: >MG223045 representing NM_026211

Red=Cloning site Green=Tags(s)

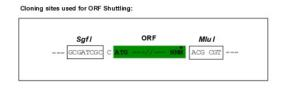
MAAVRGVRVVGSSPGLLLGRGMRAFLLLLWLAARGSALYFHIGETEKKCFIEEIPDETMVIGNYRTQLYD KQREEYQPATPGLGMFVEVKDPEDKVILARQYGSEGRFTFTSHTPGEHQICLHSNSTKFSLFAGGMLRVH LDIQVGEHANDYAEIAAKDKLSELQLRVRQLVEQVEQIQKEQNYQRWREERFRQTSESTNQRVLWWSILQ TLILVAIGVWQMRHLKSFFEAKKLV

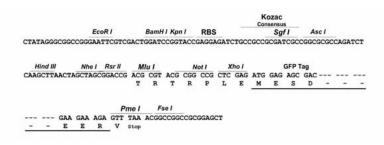
TRTRPLE - GFP Tag - V

Restriction Sites:

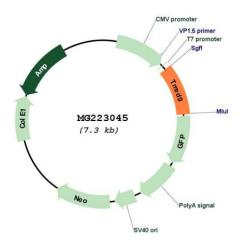
Sgfl-Mlul

Cloning Scheme:





Plasmid Map:



ACCN: NM_026211

ORF Size: 705 bp



Tmed9 (NM_026211) Mouse Tagged ORF Clone - MG223045

OTI Disclaimer: The molecular sequence of this clone aligns with the gene accession number as a point of

reference only. However, individual transcript sequences of the same gene can differ through naturally occurring variations (e.g. polymorphisms), each with its own valid existence. This clone is substantially in agreement with the reference, but a complete review of all prevailing

variants is recommended prior to use. More info

OTI Annotation: This clone was engineered to express the complete ORF with an expression tag. Expression

varies depending on the nature of the gene.

Components: The ORF clone is ion-exchange column purified and shipped in a 2D barcoded Matrix tube

containing 10ug of transfection-ready, dried plasmid DNA (reconstitute with 100 ul of water).

Reconstitution Method: 1. Centrifuge at 5,000xg for 5min.

2. Carefully open the tube and add 100ul of sterile water to dissolve the DNA.

3. Close the tube and incubate for 10 minutes at room temperature.

4. Briefly vortex the tube and then do a quick spin (less than 5000xg) to concentrate the liquid

at the bottom.

5. Store the suspended plasmid at -20°C. The DNA is stable for at least one year from date of

shipping when stored at -20°C.

RefSeq: <u>NM 026211.3, NP 080487.2</u>

13 B1

 RefSeq Size:
 1463 bp

 RefSeq ORF:
 708 bp

 Locus ID:
 67511

 UniProt ID:
 Q99KF1

Cytogenetics:

Gene Summary: Appears to be involved in vesicular protein trafficking, mainly in the early secretory pathway.

In COPI vesicle-mediated retrograde transport involved in the coatomer recruitment to membranes of the early secretory pathway. Increases coatomer-dependent activity of

ARFGAP2. Thought to play a crucial role in the specific retention of p24 complexes in cis-Golgi membranes; specifically contributes to the coupled localization of TMED2 and TMED10 in the cis-Golgi network. May be involved in organization of intracellular membranes, such as of the ER-Golgi intermediate compartment and the Golgi apparatus. Involved in ER localization of

PTPN2 (By similarity).[UniProtKB/Swiss-Prot Function]