

Product datasheet for MG222156

Syt7 (NM_173067) Mouse Tagged ORF Clone

Product data:

Product Type: Expression Plasmids

Product Name: Syt7 (NM_173067) Mouse Tagged ORF Clone

Tag: TurboGFP

Symbol: Syt7

Synonyms: Al851541; B230112P13Rik

Mammalian Cell Neomycin

Selection:

Vector: pCMV6-AC-GFP (PS100010)

E. coli Selection: Ampicillin (100 ug/mL)

OriGene Technologies, Inc.

9620 Medical Center Drive, Ste 200 Rockville, MD 20850, US Phone: +1-888-267-4436 https://www.origene.com techsupport@origene.com EU: info-de@origene.com CN: techsupport@origene.cn





ORF Nucleotide Sequence:

>MG222156 representing NM_173067
Red=Cloning site Blue=ORF Green=Tags(s)

TTTTGTAATACGACTCACTATAGGGCGGCCGGGAATTCGTCGACTGGATCCGGTACCGAGGAGATCTGCCGCCGCGATCGCC

ATGTACCGGGACCCGGAGGCGGCCAGCCCAGGGGCACCTACCCGCGATGTCCTGCTGGTCTCTGCAATCA TCACCGTCAGCCTTAGCGTCACTATCGTCCTCTGCGGCCTGTGCCACTGGTGTCAGCGCAAACTGGGCAA ACGCTACAAGAATTCCTTGGAGACGGTGGGCACGCCAGACTCGGGGCGTGGGCGCGGTGAGAAGAAGCC ATCAACGACCTAGACAGAGACTTTTGGAATAACAATGAAAGCACAGTGCAGCAGAAATGGAGTTCCTATC CTCCCAAGGAGTTTATTCTAAACATTTCACCCTACGCCCCTTATGGCGACCCTCGACTGTCCCTCAAGTT GCCTGCAGGAGGGAAGGCTGTGAATACAGCCCCAGTGCCCGGCCAGACGCCACACGATGAGTCTGACCGC AGAACGGAGACCCGTTCCTCTGTCTCGGACCTCGTCAACTCCCTTACCAGCGAGATGCTCATGCTCTCCC CGGGTTCTGAGGAGGATGAGGCCCACGAGGGCTGCAGCCGAGAGAACCTGGGCCGAATCCAGTTCAGTGT TTCAGCGGTACTAGTGACCCCTTTGTCAAGATCTACCTGCTACCCGACAAGAAGCACAAACTGGAGACCA AGGTGAAGCGGAAGAATCTAAACCCGCACTGGAATGAGACCTTTCTATTTGAAGGGTTTCCCTACGAGAA AGTGGTGCAGAGGGTCCTCTACCTCCAGGTCCTGGATTATGACCGTTTCAGCCGCAATGACCCCATTGGG GAGGTGTCCATCCCTCTGAACAAGGTGGACCTGACCCAGATGCAGACCTTCTGGAAGGATCTGAAGCCAT GCAGCGATGGGAGTGGGAGCCGAGGGGAGCTGCTCTTGTCCCTCTGCTACAACCCCTCTGCCAACTCCAT CATCGTGAACATCATCAAAGCTCGAAACCTCAAAGCCATGGACATCGGGGGCACATCAGACCCCTATGTG AAGGTGTGGCTGATGTATAAAGACAAGCGGGTAGAGAAAAAGAAGACCGTGACAAAGAAGAAGACCTGA ACCCCATCTTCAATGAGTCTTTCGCCTTCGACATACCCACGGAGAAGCTGAGGGAGACCACGATCATCAT CACTGTCATGGACAAAGACAAGCTCAGCCGCAACGACGTCATCGGCAAGATCTACCTGTCCTGGAAGAGC GGACCAGGTGAAGTGAAACACTGGAAGGACATGATCGCTCGTCCCCGGCAGCCTGTGGCCCAGTGGCACC **AGCTGAAAGCC**

ACGCGTACGCGGCCGCTCGAG - GFP Tag - GTTTAA

Protein Sequence:

>MG222156 representing NM_173067 Red=Cloning site Green=Tags(s)

MYRDPEAASPGAPTRDVLLVSAIITVSLSVTIVLCGLCHWCQRKLGKRYKNSLETVGTPDSGRGRGEKKA INDLDRDFWNNNESTVQQKWSSYPPKEFILNISPYAPYGDPRLSLKLPAGGKAVNTAPVPGQTPHDESDR RTETRSSVSDLVNSLTSEMLMLSPGSEEDEAHEGCSRENLGRIQFSVGYNFQESTLTVKVMKAQELPAKD FSGTSDPFVKIYLLPDKKHKLETKVKRKNLNPHWNETFLFEGFPYEKVVQRVLYLQVLDYDRFSRNDPIG EVSIPLNKVDLTQMQTFWKDLKPCSDGSGSRGELLLSLCYNPSANSIIVNIIKARNLKAMDIGGTSDPYV KVWLMYKDKRVEKKKTVTKKRNLNPIFNESFAFDIPTEKLRETTIIITVMDKDKLSRNDVIGKIYLSWKS GPGEVKHWKDMIARPRQPVAQWHQLKA

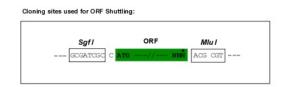
TRTRPLE - GFP Tag - V

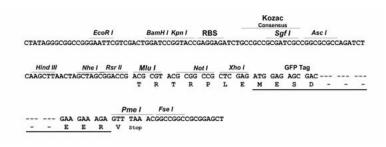
Restriction Sites:

Sgfl-Mlul



Cloning Scheme:





ACCN: NM_173067

ORF Size: 1341 bp

OTI Disclaimer: The molecular sequence of this clone aligns with the gene accession number as a point of

reference only. However, individual transcript sequences of the same gene can differ through naturally occurring variations (e.g. polymorphisms), each with its own valid existence. This clone is substantially in agreement with the reference, but a complete review of all prevailing

variants is recommended prior to use. More info

OTI Annotation: This clone was engineered to express the complete ORF with an expression tag. Expression

varies depending on the nature of the gene.

Components: The ORF clone is ion-exchange column purified and shipped in a 2D barcoded Matrix tube

containing 10ug of transfection-ready, dried plasmid DNA (reconstitute with 100 ul of water).

Reconstitution Method: 1. Centrifuge at 5,000xg for 5min.

2. Carefully open the tube and add 100ul of sterile water to dissolve the DNA.

3. Close the tube and incubate for 10 minutes at room temperature.

4. Briefly vortex the tube and then do a quick spin (less than 5000xg) to concentrate the liquid

at the bottom.

5. Store the suspended plasmid at -20°C. The DNA is stable for at least one year from date of

shipping when stored at -20°C.

RefSeq: <u>NM 173067.3</u>, <u>NP 775090.1</u>

 RefSeq Size:
 6474 bp

 RefSeq ORF:
 1344 bp

 Locus ID:
 54525

 UniProt ID:
 Q9R0N7

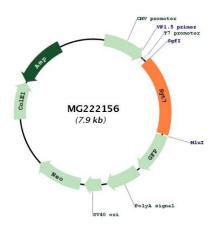
 Cytogenetics:
 19 A



Gene Summary:

Ca(2+) sensor involved in Ca(2+)-dependent exocytosis of secretory and synaptic vesicles through Ca(2+) and phospholipid binding to the C2 domain. Ca(2+) induces binding of the C2domains to phospholipid membranes and to assembled SNARE-complexes; both actions contribute to triggering exocytosis. SYT7 binds Ca(2+) with high affinity and slow kinetics compared to other synaptotagmins (PubMed:26738595). Involved in Ca(2+)-triggered lysosomal exocytosis, a major component of the plasma membrane repair (By similarity). Ca(2+)-regulated delivery of lysosomal membranes to the cell surface is also involved in the phagocytic uptake of particles by macrophages (PubMed:16982801, PubMed:21041449). Ca(2+)-triggered lysosomal exocytosis also plays a role in bone remodeling by regulating secretory pathways in osteoclasts and osteoblasts (PubMed:18539119). Involved in cholesterol transport from lysosome to peroxisome by promoting membrane contacts between lysosomes and peroxisomes: probably acts by promoting vesicle fusion by binding phosphatidylinositol-4,5-bisphosphate on peroxisomal membranes (PubMed:25860611). Acts as a key mediator of synaptic facilitation, a process also named short-term synaptic potentiation: synaptic facilitation takes place at synapses with a low initial release probability and is caused by influx of Ca(2+) into the axon terminal after spike generation, increasing the release probability of neurotransmitters (PubMed:24569478, PubMed:26738595). Probably mediates synaptic facilitation by directly increasing the probability of release (PubMed:26738595). May also contribute to synaptic facilitation by regulating synaptic vesicle replenishment, a process required to ensure that synaptic vesicles are ready for the arrival of the next action potential: SYT7 is required for synaptic vesicle replenishment by acting as a sensor for Ca(2+) and by forming a complex with calmodulin (PubMed:24569478). Also acts as a regulator of Ca(2+)-dependent insulin and glucagon secretion in beta-cells (PubMed:18308938, PubMed:19171650). Triggers exocytosis by promoting fusion pore opening and fusion pore expansion in chromaffin cells (PubMed:20956309). Also regulates the secretion of some non-synaptic secretory granules of specialized cells (By similarity). [UniProtKB/Swiss-Prot Function]

Product images:



Circular map for MG222156