

## **Product datasheet for MG222066**

## Sybu (NM\_176998) Mouse Tagged ORF Clone

## **Product data:**

**Product Type:** Expression Plasmids

**Product Name:** Sybu (NM\_176998) Mouse Tagged ORF Clone

Tag: TurboGFP

Symbol: Sybu

Synonyms: Golsyn

Mammalian Cell Neomycin

Selection:


**Vector:** pCMV6-AC-GFP (PS100010)

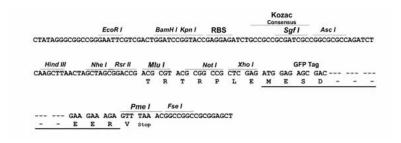
E. coli Selection: Ampicillin (100 ug/mL)

Restriction Sites: Sgfl-Mlul

**Cloning Scheme:** 

Cloning sites used for ORF Shuttling:





**ACCN:** NM\_176998

ORF Size: 2379 bp



**OriGene Technologies, Inc.** 9620 Medical Center Drive, Ste 200

CN: techsupport@origene.cn

Rockville, MD 20850, US Phone: +1-888-267-4436 https://www.origene.com techsupport@origene.com EU: info-de@origene.com ORIGENE

**OTI Disclaimer:** The molecular sequence of this clone aligns with the gene accession number as a point of

reference only. However, individual transcript sequences of the same gene can differ through naturally occurring variations (e.g. polymorphisms), each with its own valid existence. This clone is substantially in agreement with the reference, but a complete review of all prevailing

variants is recommended prior to use. More info

**OTI Annotation:** This clone was engineered to express the complete ORF with an expression tag. Expression

varies depending on the nature of the gene.

**Components:** The ORF clone is ion-exchange column purified and shipped in a 2D barcoded Matrix tube

containing 10ug of transfection-ready, dried plasmid DNA (reconstitute with 100 ul of water).

**Reconstitution Method:** 1. Centrifuge at 5,000xg for 5min.

2. Carefully open the tube and add 100ul of sterile water to dissolve the DNA.

3. Close the tube and incubate for 10 minutes at room temperature.

4. Briefly vortex the tube and then do a quick spin (less than 5000xg) to concentrate the liquid

at the bottom.

5. Store the suspended plasmid at -20°C. The DNA is stable for at least one year from date of

shipping when stored at -20°C.

RefSeq: <u>NM 176998.4</u>, <u>NP 795972.2</u>

 RefSeq Size:
 3255 bp

 RefSeq ORF:
 2382 bp

 Locus ID:
 319613

 UniProt ID:
 Q8BHS8

Cytogenetics: 15 B3.2

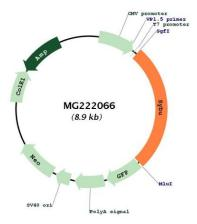
**Gene Summary:** Part of a kinesin motor-adapter complex that is critical for the anterograde axonal transport

of active zone components and contributes to activity-dependent presynaptic assembly

during neuronal development.[UniProtKB/Swiss-Prot Function]



## **Product images:**



Circular map for MG222066