

## **Product datasheet for MG221746**

## Ccdc167 (NM 001163741) Mouse Tagged ORF Clone

**Product data:** 

**Product Type:** Expression Plasmids

**Product Name:** Ccdc167 (NM 001163741) Mouse Tagged ORF Clone

Tag: TurboGFP Symbol: Ccdc167

**Synonyms:** 1110021J02Rik

Mammalian Cell Neomycin

Selection:

**Vector:** pCMV6-AC-GFP (PS100010)

E. coli Selection: Ampicillin (100 ug/mL)

ORF Nucleotide >MG221746 representing NM\_001163741
Sequence: Red=Cloning site Blue=ORF Green=Tags(s)

TTTTGTAATACGACTCACTATAGGGCGGCCGGGAATTCGTCGACTGGATCCGGTACCGAGGAGATCTGCC

GCCGCGATCGCC

ACTGGACTATCCGATACACCTCCTTCACCCTG

ACGCGTACGCGGCCGCTCGAG - GFP Tag - GTTTAA

**Protein Sequence:** >MG221746 representing NM\_001163741

Red=Cloning site Green=Tags(s)

MTKKKRENLGVAQEIDGLEEKLSRCRKDLEAVTSQLYRAELSPEDRRSLEKEKHTLMNKASKYEKELKLL

RHENRKNTLLSVAIFTVFALLYAYWTIRYTSFTL

TRTRPLE - GFP Tag - V

**Restriction Sites:** Sgfl-Mlul



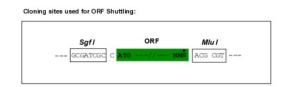
**OriGene Technologies, Inc.** 9620 Medical Center Drive, Ste 200

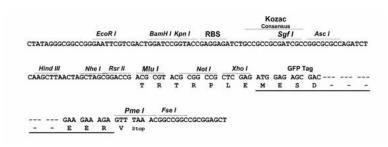
CN: techsupport@origene.cn

Rockville, MD 20850, US Phone: +1-888-267-4436 https://www.origene.com techsupport@origene.com EU: info-de@origene.com



## **Cloning Scheme:**





**ACCN:** NM\_001163741

ORF Size: 312 bp

**OTI Disclaimer:** The molecular sequence of this clone aligns with the gene accession number as a point of

reference only. However, individual transcript sequences of the same gene can differ through naturally occurring variations (e.g. polymorphisms), each with its own valid existence. This clone is substantially in agreement with the reference, but a complete review of all prevailing

variants is recommended prior to use. More info

**OTI Annotation:** This clone was engineered to express the complete ORF with an expression tag. Expression

varies depending on the nature of the gene.

Components: The ORF clone is ion-exchange column purified and shipped in a 2D barcoded Matrix tube

containing 10ug of transfection-ready, dried plasmid DNA (reconstitute with 100 ul of water).

**Reconstitution Method:** 1. Centrifuge at 5,000xg for 5min.

2. Carefully open the tube and add 100ul of sterile water to dissolve the DNA.

3. Close the tube and incubate for 10 minutes at room temperature.

4. Briefly vortex the tube and then do a quick spin (less than 5000xg) to concentrate the liquid

at the bottom.

5. Store the suspended plasmid at -20°C. The DNA is stable for at least one year from date of

shipping when stored at -20°C.

**Note:** Plasmids are not sterile. For experiments where strict sterility is required, filtration with

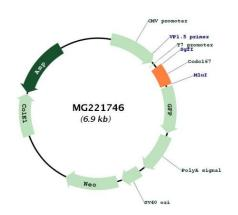
0.22um filter is required.

RefSeq: <u>NM 001163741.2</u>, <u>NP 001157213.1</u>



RefSeq Size: 4625 bp
RefSeq ORF: 315 bp
Locus ID: 68597
UniProt ID: Q9D162
Cytogenetics: 17

## **Product images:**



Circular map for MG221746