

# **Product datasheet for MG221740**

### 9620 Medical Center Drive, Ste 200 Rockville, MD 20850, US Phone: +1-888-267-4436 https://www.origene.com techsupport@origene.com EU: info-de@origene.com CN: techsupport@origene.cn

OriGene Technologies, Inc.

## Minos1 (NM 001163006) Mouse Tagged ORF Clone

**Product data:** 

**Product Type:** Expression Plasmids

**Product Name:** Minos1 (NM\_001163006) Mouse Tagged ORF Clone

Tag: TurboGFP

Symbol: Minos1

**Synonyms:** 2310028O11Rik

Mammalian Cell Neomycin

Selection:

**Vector:** pCMV6-AC-GFP (PS100010)

E. coli Selection: Ampicillin (100 ug/mL)

ORF Nucleotide >MG221740 representing NM\_001163006 Sequence: Red=Cloning site Blue=ORF Green=Tags(s)

TTTTGTAATACGACTCACTATAGGGCGGCCGGGAATTCGTCGACTGGATCCGGTACCGAGGAGATCTGCC

GCCGCGATCGCC

**AAATACGTCAAAGAGCAG** 

ACGCGTACGCGGCCGCTCGAG - GFP Tag - GTTTAA

Protein Sequence: >MG221740 representing NM\_001163006

Red=Cloning site Green=Tags(s)

 ${\tt MSESELGRKWDRCMADTVVKLGTGFGLGIVFSLTFFKRRMWPLAFGSGVGLGMAYSNCQHDFQAPYLLHG}$ 

KYVKEQ


TRTRPLE - GFP Tag - V

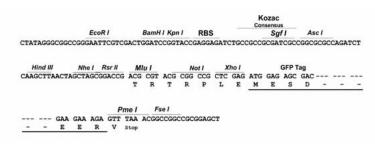
Restriction Sites: Sgfl-Mlul



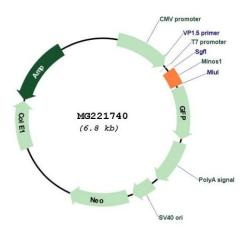


#### **Cloning Scheme:**





#### Plasmid Map:



ACCN: NM\_001163006

ORF Size: 228 bp

**OTI Disclaimer:** The molecular sequence of this clone aligns with the gene accession number as a point of

reference only. However, individual transcript sequences of the same gene can differ through naturally occurring variations (e.g. polymorphisms), each with its own valid existence. This clone is substantially in agreement with the reference, but a complete review of all prevailing

variants is recommended prior to use. More info



## Minos1 (NM\_001163006) Mouse Tagged ORF Clone - MG221740

**OTI Annotation:** This clone was engineered to express the complete ORF with an expression tag. Expression

varies depending on the nature of the gene.

**Components:** The ORF clone is ion-exchange column purified and shipped in a 2D barcoded Matrix tube

containing 10ug of transfection-ready, dried plasmid DNA (reconstitute with 100 ul of water).

**Reconstitution Method:** 1. Centrifuge at 5,000xg for 5min.

2. Carefully open the tube and add 100ul of sterile water to dissolve the DNA.

3. Close the tube and incubate for 10 minutes at room temperature.

4. Briefly vortex the tube and then do a quick spin (less than 5000xg) to concentrate the liquid

at the bottom.

5. Store the suspended plasmid at -20°C. The DNA is stable for at least one year from date of

shipping when stored at -20°C.

RefSeq: <u>NM 001163006.2</u>, <u>NP 001156478.1</u>

RefSeq Size: 2566 bp
RefSeq ORF: 231 bp
Locus ID: 433771
UniProt ID: Q7TNS2
Cytogenetics: 4 D3

**Gene Summary:** Component of the MICOS complex, a large protein complex of the mitochondrial inner

membrane that plays crucial roles in the maintenance of crista junctions, inner membrane architecture, and formation of contact sites to the outer membrane.[UniProtKB/Swiss-Prot

Function]