

Product datasheet for MG221101

Cntfr (NM_001146080) Mouse Tagged ORF Clone

Product data:

Product Type: Expression Plasmids

Product Name: Cntfr (NM 001146080) Mouse Tagged ORF Clone

Tag: TurboGFP

Symbol: Cntfr

Synonyms: Cntfralpha
Mammalian Cell Neomycin

Selection:

Vector: pCMV6-AC-GFP (PS100010)

E. coli Selection: Ampicillin (100 ug/mL)

ORF Nucleotide >MG221101 representing NM_001146080 Sequence: Red=Cloning site Blue=ORF Green=Tags(s)

TTTTGTAATACGACTCACTATAGGGCGGCCGGGAATTCGTCGACTGGATCCGGTACCGAGGAGATCTGCC

GCCGCGATCGCC

ATGGCTGCTTCTGTCCCATGGGCCTGCTGTGCTGTGCTTGCCGCTGCCGCCGCCGCTGTCTACACGCAGA AACACAGTCCACAGGAGGCACCCCACGTGCAGTATGAGCGTCTGGGCGCAGATGTGACGCTGCCGTGTGG GACAGCGAGCTGGGACAGCTGTGACATGGAGGGTAAACGGGACAGATCTGGCCCCTGACCTCAAC GGCTCTCAGCTGATACTGCGAAGCTTAGAACTGGGCCACAGTGGCCTATACGCCTGTTTCCACCGTGACT

CCTGGCACCTGCGCCACCAAGTCCTTCTACATGTGGGTTTGGCTGGGCTTCAGTCTCCC

ACGCGTACGCGGCCGCTCGAG - GFP Tag - GTTTAA

Protein Sequence: >MG221101 representing NM_001146080

Red=Cloning site Green=Tags(s)

MAASVPWACCAVLAAAAAAVYTQKHSPQEAPHVQYERLGADVTLPCGTASWDAAVTWRVNGTDLAPDLLN

GSQLILRSLELGHSGLYACFHRDSWHLRHQVLLHVGLAGLQSP

TRTRPLE - GFP Tag - V

Restriction Sites: Sgfl-Mlul



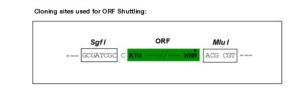
OriGene Technologies, Inc. 9620 Medical Center Drive, Ste 200

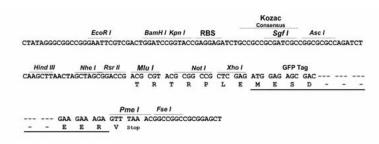
CN: techsupport@origene.cn

Rockville, MD 20850, US Phone: +1-888-267-4436 https://www.origene.com techsupport@origene.com EU: info-de@origene.com

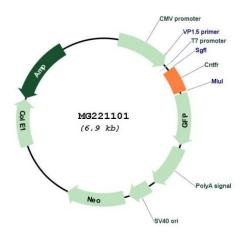


Cloning Scheme:





Plasmid Map:



ACCN: NM 001146080

ORF Size: 339 bp

OTI Disclaimer: The molecular sequence of this clone aligns with the gene accession number as a point of

reference only. However, individual transcript sequences of the same gene can differ through naturally occurring variations (e.g. polymorphisms), each with its own valid existence. This clone is substantially in agreement with the reference, but a complete review of all prevailing

variants is recommended prior to use. More info

Cntfr (NM_001146080) Mouse Tagged ORF Clone - MG221101

OTI Annotation: This clone was engineered to express the complete ORF with an expression tag. Expression

varies depending on the nature of the gene.

Components: The ORF clone is ion-exchange column purified and shipped in a 2D barcoded Matrix tube

containing 10ug of transfection-ready, dried plasmid DNA (reconstitute with 100 ul of water).

Reconstitution Method: 1. Centrifuge at 5,000xg for 5min.

2. Carefully open the tube and add 100ul of sterile water to dissolve the DNA.

3. Close the tube and incubate for 10 minutes at room temperature.

4. Briefly vortex the tube and then do a quick spin (less than 5000xg) to concentrate the liquid

at the bottom.

5. Store the suspended plasmid at -20°C. The DNA is stable for at least one year from date of

shipping when stored at -20°C.

RefSeq: <u>NM 001146080.1</u>, <u>NP 001139552.1</u>

4 21.81 cM

RefSeq Size:678 bpRefSeq ORF:342 bpLocus ID:12804

Cytogenetics:

Gene Summary: This gene encodes the alpha subunit of the ciliary neurotrophic factor (CNTF) receptor that

triggers the assembly of a trimolecular complex upon binding to CNTF, and initiate a

downstream signaling process. The encoded preproprotein undergoes proteolytic processing to generate a glycosylphosphatidylinositol-linked cell surface protein. Mice lacking the encoded protein die shortly after birth and exhibit a reduction of motoneuron number at birth. The transgenic disruption of this gene specifically in the skeletal muscle followed by a peripheral nerve lesion impairs motor neuron axonal regeneration across the lesion site. Alternative splicing of this gene results in multiple transcript variants. [provided by RefSeq,

Nov 2015]