

Product datasheet for MG220681

Rnf125 (NM_026301) Mouse Tagged ORF Clone

Product data:

Product Type: Expression Plasmids

Product Name: Rnf125 (NM_026301) Mouse Tagged ORF Clone

Tag: TurboGFP Symbol: Rnf125

Synonyms: 4930553F04Rik

Mammalian Cell Neomycin

Selection:

Vector: pCMV6-AC-GFP (PS100010)

E. coli Selection: Ampicillin (100 ug/mL)

ORF Nucleotide >MG220681 representing NM_026301

Sequence: Red=Cloning site Blue=ORF Green=Tags(s)

TTTTGTAATACGACTCACTATAGGGCGGCCGGGAATTCGTCGACTGGATCCGGTACCGAGGAGATCTGCC

GCCGCGATCGCC

ACGCGTACGCGGCCGCTCGAG - GFP Tag - GTTTAA

Protein Sequence: >MG220681 representing NM_026301

Red=Cloning site Green=Tags(s)

MKSEYQNCAECGTLVCLSDMRAHIRTCEKYIDKYGPLLELGDTTARCVCPFCQRELDEDCLLDHCIIHHR SERRPVFCPLCHSRPDESPSTFNGSLIRHLQVSHTLFYDDFIDFDIIEEAIIRRVLDRSLLEYVNQSNTT

TRTRPLE - GFP Tag - V

Restriction Sites: Sgfl-Mlul



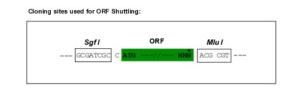
OriGene Technologies, Inc. 9620 Medical Center Drive, Ste 200

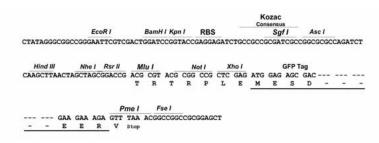
CN: techsupport@origene.cn

Rockville, MD 20850, US Phone: +1-888-267-4436 https://www.origene.com techsupport@origene.com EU: info-de@origene.com

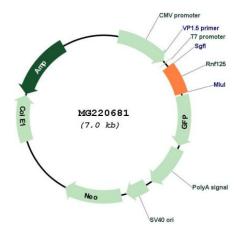


Cloning Scheme:





Plasmid Map:



ACCN: NM_026301 **ORF Size:** 420 bp

OTI Disclaimer: The molecular sequence of this clone aligns with the gene accession number as a point of

reference only. However, individual transcript sequences of the same gene can differ through naturally occurring variations (e.g. polymorphisms), each with its own valid existence. This clone is substantially in agreement with the reference, but a complete review of all prevailing

variants is recommended prior to use. More info

Rnf125 (NM_026301) Mouse Tagged ORF Clone - MG220681

OTI Annotation: This clone was engineered to express the complete ORF with an expression tag. Expression

varies depending on the nature of the gene.

Components: The ORF clone is ion-exchange column purified and shipped in a 2D barcoded Matrix tube

containing 10ug of transfection-ready, dried plasmid DNA (reconstitute with 100 ul of water).

Reconstitution Method: 1. Centrifuge at 5,000xg for 5min.

2. Carefully open the tube and add 100ul of sterile water to dissolve the DNA.

3. Close the tube and incubate for 10 minutes at room temperature.

4. Briefly vortex the tube and then do a quick spin (less than 5000xg) to concentrate the liquid

at the bottom.

5. Store the suspended plasmid at -20°C. The DNA is stable for at least one year from date of

shipping when stored at -20°C.

RefSeq: <u>NM 026301.3</u>

RefSeq Size: 1334 bp
RefSeq ORF: 423 bp
Locus ID: 67664
UniProt ID: Q9D9R0
Cytogenetics: 18 A2

Gene Summary: E3 ubiquitin-protein ligase that mediates ubiquitination and subsequent proteasomal

degradation of target proteins, such as DDX58/RIG-I, MAVS/IPS1, IFIH1/MDA5, JAK1 and p53/TP53. Acts as a negative regulator of type I interferon production by mediating ubiquitination of DDX58/RIG-I at 'Lys-181', leading to DDX58/RIG-I degradation. Mediates ubiquitination and subsequent degradation of p53/TP53. Mediates ubiquitination and

subsequent degradation of JAK1. Acts as a positive regulator of T-cell activation.

[UniProtKB/Swiss-Prot Function]