

Product datasheet for MG220253

Rbpms (NM 001042675) Mouse Tagged ORF Clone

Product data:

Product Type: Expression Plasmids

Product Name: Rbpms (NM_001042675) Mouse Tagged ORF Clone

Tag: TurboGFP
Symbol: Rbpms

Synonyms: 2010300K22Rik; 2700019M19Rik; AU017537; hermes; RBP-MS

Mammalian Cell

Selection:

Neomycin

Vector: pCMV6-AC-GFP (PS100010)

E. coli Selection: Ampicillin (100 ug/mL)

ORF Nucleotide >MG220253 representing NM_001042675
Sequence: Red=Cloning site Blue=ORF Green=Tags(s)

 ${\tt TTTTGTAATACGACTCACTATAGGGCGGCCGGGAATTCGTCGACTGGATCCGGTACCGAGGAGATCTGCC}$

GCCGCGATCGCC

ACTGCAGACCAGCAGAGGGAGCTCCCGTGT

ACGCGTACGCGGCCGCTCGAG - GFP Tag - GTTTAA



OriGene Technologies, Inc. 9620 Medical Center Drive, Ste 200

CN: techsupport@origene.cn

Rockville, MD 20850, US Phone: +1-888-267-4436 https://www.origene.com techsupport@origene.com EU: info-de@origene.com



Protein Sequence: >MG220253 representing NM_001042675

Red=Cloning site Green=Tags(s)


MNGGGKAEKENTPSEANLQEEEVRTLFVSGLPLDIKPRELYLLFRPFKGYEGSLIKLTSKQPVGFVSFDS RSEAEAAKNALNGIRFDPEIPQTLRLEFAKANTKMAKNKLVGTPNPSTPLPNTVPQFIAREPYELTVPAL YPSSPEVWAPYPLYPAELAPALPPPAAFTYPASLHAQCFSPEAKPNTPVFCPLLQQIRFVSGNVFVTYQP TADQQRELPC

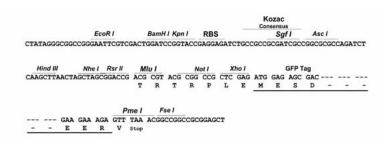
TRTRPLE - GFP Tag - V

Restriction Sites:

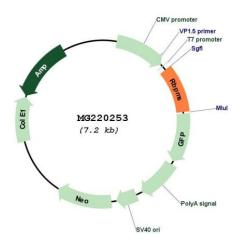
Sgfl-Mlul

Cloning Scheme:





Plasmid Map:



ACCN: NM 001042675

ORF Size: 660 bp

Rbpms (NM_001042675) Mouse Tagged ORF Clone - MG220253

OTI Disclaimer: The molecular sequence of this clone aligns with the gene accession number as a point of

reference only. However, individual transcript sequences of the same gene can differ through naturally occurring variations (e.g. polymorphisms), each with its own valid existence. This clone is substantially in agreement with the reference, but a complete review of all prevailing

variants is recommended prior to use. More info

OTI Annotation: This clone was engineered to express the complete ORF with an expression tag. Expression

varies depending on the nature of the gene.

Components: The ORF clone is ion-exchange column purified and shipped in a 2D barcoded Matrix tube

containing 10ug of transfection-ready, dried plasmid DNA (reconstitute with 100 ul of water).

Reconstitution Method: 1. Centrifuge at 5,000xg for 5min.

2. Carefully open the tube and add 100ul of sterile water to dissolve the DNA.

3. Close the tube and incubate for 10 minutes at room temperature.

4. Briefly vortex the tube and then do a quick spin (less than 5000xg) to concentrate the liquid

at the bottom.

5. Store the suspended plasmid at -20°C. The DNA is stable for at least one year from date of

shipping when stored at -20°C.

RefSeq: NM 001042675.2, NP 001036140.1

 RefSeq Size:
 1064 bp

 RefSeq ORF:
 663 bp

 Locus ID:
 19663

 UniProt ID:
 Q9WVB0

Cytogenetics: 8 A4

Gene Summary: Acts as a coactivator of transcriptional activity. Required to increase TGFB1/Smad-mediated

transactivation. Acts through SMAD2, SMAD3 and SMAD4 to increase transcriptional activity. Increases phosphorylation of SMAD2 and SMAD3 on their C-terminal SSXS motif, possibly through recruitment of TGFBR1. Promotes the nuclear accumulation of SMAD2, SMAD3 and

SMAD4 proteins. Binds to poly(A) RNA.[UniProtKB/Swiss-Prot Function]