

Product datasheet for MG219698

9620 Medical Center Drive, Ste 200 Rockville, MD 20850, US Phone: +1-888-267-4436 https://www.origene.com techsupport@origene.com EU: info-de@origene.com CN: techsupport@origene.cn

OriGene Technologies, Inc.

Gng12 (NM 001177557) Mouse Tagged ORF Clone

Product data:

Product Type: Expression Plasmids

Product Name: Gng12 (NM_001177557) Mouse Tagged ORF Clone

Tag: TurboGFP

Symbol: Gng12

Synonyms: 2010305F15Rik; AA536815; Al115529; Al314170; Al842738

Mammalian Cell

Selection:

Neomycin

Vector: pCMV6-AC-GFP (PS100010)

E. coli Selection: Ampicillin (100 ug/mL)

ORF Nucleotide >MG219698 representing NM_001177557
Sequence: Red=Cloning site Blue=ORF Green=Tags(s)

TTTTGTAATACGACTCACTATAGGGCGGCCGGGAATTCGTCGACTGGATCCGGTACCGAGGAGATCTGCC

GCCGCGATCGCC

ATGTCCAGCAAGACGGCAAGCACCAACAGCATAGCCCAAGCCAGGAGAACTGTGCAGCAGCTGAGATTGGAAGCCTCCATCGAAAAGAATAAAGGTCTCAAAAGCATCAGCAGACCTGATGTCATACTGTGAGGAGCATGCCCCGGAGCGACCCCCTGCTGATGGGCATACCGACCTCAGAAAAACCCGTTCAAGGATAAGAAGACCTGCATC

ATCTTA

ACGCGTACGCGGCCGCTCGAG - GFP Tag - GTTTAA

Protein Sequence: >MG219698 representing NM_001177557

Red=Cloning site Green=Tags(s)

MSSKTASTNSIAQARRTVQQLRLEASIERIKVSKASADLMSYCEEHARSDPLLMGIPTSENPFKDKKTCI

ΙL

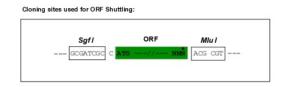
TRTRPLE - GFP Tag - V

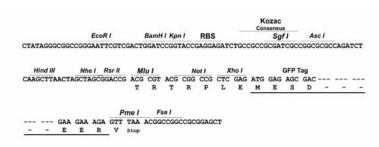
Restriction Sites: Sgfl-Mlul



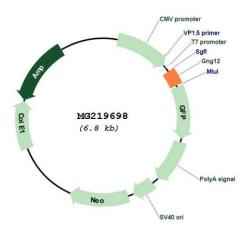


Cloning Scheme:





Plasmid Map:



ACCN: NM_001177557

ORF Size: 216 bp

OTI Disclaimer: The molecular sequence of this clone aligns with the gene accession number as a point of

reference only. However, individual transcript sequences of the same gene can differ through naturally occurring variations (e.g. polymorphisms), each with its own valid existence. This clone is substantially in agreement with the reference, but a complete review of all prevailing

variants is recommended prior to use. More info



Gng12 (NM_001177557) Mouse Tagged ORF Clone - MG219698

OTI Annotation: This clone was engineered to express the complete ORF with an expression tag. Expression

varies depending on the nature of the gene.

Components: The ORF clone is ion-exchange column purified and shipped in a 2D barcoded Matrix tube

containing 10ug of transfection-ready, dried plasmid DNA (reconstitute with 100 ul of water).

Reconstitution Method: 1. Centrifuge at 5,000xg for 5min.

2. Carefully open the tube and add 100ul of sterile water to dissolve the DNA.

3. Close the tube and incubate for 10 minutes at room temperature.

4. Briefly vortex the tube and then do a quick spin (less than 5000xg) to concentrate the liquid

at the bottom.

5. Store the suspended plasmid at -20°C. The DNA is stable for at least one year from date of

shipping when stored at -20°C.

RefSeq: <u>NM 001177557.1</u>, <u>NP 001171028.1</u>

RefSeq Size: 4206 bp
RefSeq ORF: 219 bp
Locus ID: 14701
UniProt ID: Q9DAS9
Cytogenetics: 6 30.68 cM

Gene Summary: Guanine nucleotide-binding proteins (G proteins) are involved as a modulator or transducer

in various transmembrane signaling systems. The beta and gamma chains are required for the GTPase activity, for replacement of GDP by GTP, and for G protein-effector interaction.

[UniProtKB/Swiss-Prot Function]