

Product datasheet for MG219403

II1f5 (NM_019451) Mouse Tagged ORF Clone

Product data:

Product Type: Expression Plasmids

Product Name: Il1f5 (NM_019451) Mouse Tagged ORF Clone

Tag: TurboGFP

Symbol: II1f5

Synonyms: Al413231; Fil1delta; Il-1h3; IL-36Ra; Il1hy1; IL36RN

Mammalian Cell Neomycin

Selection:

Vector: pCMV6-AC-GFP (PS100010)

E. coli Selection: Ampicillin (100 ug/mL)

ORF Nucleotide >MG219403 representing NM_019451

Sequence: Red=Cloning site Blue=ORF Green=Tags(s)

TTTTGTAATACGACTCACTATAGGGCGGCCGGGAATTCGTCGACTGGATCCGGTACCGAGGAGATCTGCC

GCCGCGATCGCC

ATGGTTCTGAGTGGGGCACTATGCTTCCGAATGAAGGATTCAGCCTTGAAGGTACTGTATCTGCACAATA ACCAGCTGCTGGCTGGAGGACTGCACGCAGAGAAGGTCATTAAAGGTGAGGAGATCAGTGTTGTCCCAAA TCGGGCACTGGATGCCAGTCCTCGTCATCCTGGGCGTTCAAGGAGGAAGCCAGTGCCTATCTTGT GGGACAGAAAAGGGCCAATTCTGAAACTTGAGCCAGTGAACATCATGGAGCTCTACCTCGGGGCCAAGG AATCAAAGAGCTTCACCTTCTACCGGGGGGATATGGGTCTTACCTCCAGCTTCGAATCCCTGCCCAGCTGCCCACCC AGGCTGGTTCCTCTGCACCTCACCGGAAGCTGACCAGCCTGTCAGGCTCACCTGAGGACCCC

GCCTGGGATGCTCCCATCACAGACTTCTACTTTCAGCAGTGTGAC

ACGCGTACGCGGCCGCTCGAG - GFP Tag - GTTTAA

Protein Sequence: >MG219403 representing NM_019451

Red=Cloning site Green=Tags(s)

MVLSGALCFRMKDSALKVLYLHNNQLLAGGLHAEKVIKGEEISVVPNRALDASLSPVILGVQGGSQCLSC GTEKGPILKLEPVNIMELYLGAKESKSFTFYRRDMGLTSSFESAAYPGWFLCTSPEADQPVRLTQIPEDP

AWDAPITDFYFQQCD

TRTRPLE - GFP Tag - V

Restriction Sites: Sgfl-Mlul



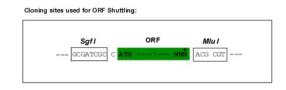
OriGene Technologies, Inc. 9620 Medical Center Drive, Ste 200

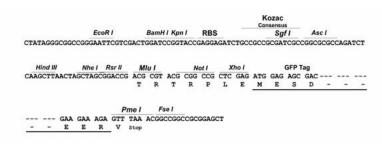
CN: techsupport@origene.cn

Rockville, MD 20850, US Phone: +1-888-267-4436 https://www.origene.com techsupport@origene.com EU: info-de@origene.com

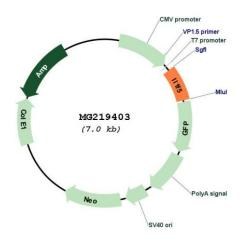


Cloning Scheme:





Plasmid Map:



ACCN: NM_019451

ORF Size: 468 bp

OTI Disclaimer: The molecular sequence of this clone aligns with the gene accession number as a point of

reference only. However, individual transcript sequences of the same gene can differ through naturally occurring variations (e.g. polymorphisms), each with its own valid existence. This clone is substantially in agreement with the reference, but a complete review of all prevailing

variants is recommended prior to use. More info

OTI Annotation: This clone was engineered to express the complete ORF with an expression tag. Expression

varies depending on the nature of the gene.



Components: The ORF clone is ion-exchange column purified and shipped in a 2D barcoded Matrix tube

containing 10ug of transfection-ready, dried plasmid DNA (reconstitute with 100 ul of water).

Reconstitution Method: 1. Centrifuge at 5,000xg for 5min.

2. Carefully open the tube and add 100ul of sterile water to dissolve the DNA.

3. Close the tube and incubate for 10 minutes at room temperature.

4. Briefly vortex the tube and then do a quick spin (less than 5000xg) to concentrate the liquid

at the bottom.

5. Store the suspended plasmid at -20°C. The DNA is stable for at least one year from date of

shipping when stored at -20°C.

RefSeq: <u>NM 019451.1</u>

 RefSeq Size:
 1759 bp

 RefSeq ORF:
 471 bp

 Locus ID:
 54450

 UniProt ID:
 Q9QYY1

Cytogenetics: 2 16.31 cM

Gene Summary: Inhibits the activity of interleukin-36 (IL36A,IL36B and IL36G) by binding to receptor IL1RL2/IL-

36R and preventing its association with the coreceptor IL1RAP for signaling. Part of the IL-36 signaling system that is thought to be present in epithelial barriers and to take part in local inflammatory response; similar to the IL-1 system with which it shares the coreceptor.

Proposed to play a role in skin inflammation. May be involved in the innate immune response

to fungal pathogens. May activate an anti-inflammatory signaling pathway by recruiting

SIGIRR.[UniProtKB/Swiss-Prot Function]