

Product datasheet for MG219158

Zfand2b (NM_026846) Mouse Tagged ORF Clone

Product data:

Product Type: Expression Plasmids

Product Name: Zfand2b (NM_026846) Mouse Tagged ORF Clone

Tag: TurboGFP Symbol: Zfand2b

Synonyms: 1110060O18Rik; C81256

Mammalian Cell Neomycin

Selection:

Vector: pCMV6-AC-GFP (PS100010)

E. coli Selection: Ampicillin (100 ug/mL)

ORF Nucleotide >MG219158 representing NM_026846

Sequence: Red=Cloning site Blue=ORF Green=Tags(s)

TTTTGTAATACGACTCACTATAGGGCGGCCGGGAATTCGTCGACTGGATCCGGTACCGAGGAGATCTGCC

GCCGCGATCGCC

C

ACGCGTACGCGGCCGCTCGAG - GFP Tag - GTTTAA



OriGene Technologies, Inc. 9620 Medical Center Drive, Ste 200

CN: techsupport@origene.cn

Rockville, MD 20850, US Phone: +1-888-267-4436 https://www.origene.com techsupport@origene.com EU: info-de@origene.com



Protein Sequence: >MG219158 representing NM_026846

Red=Cloning site Green=Tags(s)

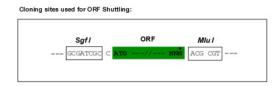
MEFPDLGAHCSEPSCQRLDFLPLKCDACSGIFCADHVAYAQHHCGSAYQKDIQVPVCPLCNVPVPVARGE PPDRAVGEHIDRDCRSDPAQQKRKIFTNKCERSGCRQREMMKLTCDRCGRNFCIKHRHPLDHECSGEGHQ TSRAGLAAISRAQGLASTSTAPSPSRTLPSSSSPSRATPQLPTRTASPVIALQNGLSEDEALQRALELSL AEAKPQVLSSQEEDDLALAQALSASEAEYQQQQAQSRSLKPSNCSLC

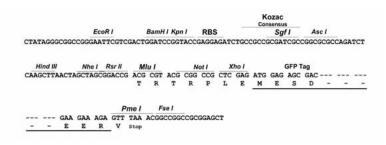
TRTRPLE - GFP Tag - V

Restriction Sites:

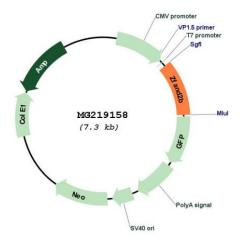
Sgfl-Mlul

Cloning Scheme:





Plasmid Map:



ACCN: NM_026846

ORF Size: 771 bp

Zfand2b (NM_026846) Mouse Tagged ORF Clone - MG219158

OTI Disclaimer: The molecular sequence of this clone aligns with the gene accession number as a point of

reference only. However, individual transcript sequences of the same gene can differ through naturally occurring variations (e.g. polymorphisms), each with its own valid existence. This clone is substantially in agreement with the reference, but a complete review of all prevailing

variants is recommended prior to use. More info

OTI Annotation: This clone was engineered to express the complete ORF with an expression tag. Expression

varies depending on the nature of the gene.

Components: The ORF clone is ion-exchange column purified and shipped in a 2D barcoded Matrix tube

containing 10ug of transfection-ready, dried plasmid DNA (reconstitute with 100 ul of water).

Reconstitution Method: 1. Centrifuge at 5,000xg for 5min.

2. Carefully open the tube and add 100ul of sterile water to dissolve the DNA.

3. Close the tube and incubate for 10 minutes at room temperature.

4. Briefly vortex the tube and then do a quick spin (less than 5000xg) to concentrate the liquid

at the bottom.

5. Store the suspended plasmid at -20°C. The DNA is stable for at least one year from date of

shipping when stored at -20°C.

RefSeq: <u>NM 026846.3</u>, <u>NP 081122.2</u>

1 C4

 RefSeq Size:
 1240 bp

 RefSeq ORF:
 774 bp

 Locus ID:
 68818

 UniProt ID:
 Q91X58

Cytogenetics:

Gene Summary: Plays a role in protein homeostasis by regulating both the translocation and the ubiquitin-

mediated proteasomal degradation of nascent proteins at the endoplasmic reticulum (PubMed:24160817, PubMed:26337389, PubMed:26692333). It is involved in the regulation of

signal-mediated translocation of proteins into the endoplasmic reticulum

(PubMed:24160817). It also plays a role in the ubiquitin-mediated proteasomal degradation of proteins for which signal-mediated translocation to the endoplasmic reticulum has failed

(PubMed:18467495, PubMed:26337389). May therefore function in the endoplasmic

reticulum stress-induced pre-emptive quality control, a mechanism that selectively attenuates the translocation of newly synthesized proteins into the endoplasmic reticulum and reroutes them to the cytosol for proteasomal degradation (PubMed:24160817, PubMed:26337389). By controlling the steady-state expression of the IGF1R receptor, indirectly regulates the insulinlike growth factor receptor signaling pathway (PubMed:26692333).[UniProtKB/Swiss-Prot

Function]