

Product datasheet for MG219056

OriGene Technologies, Inc.

9620 Medical Center Drive, Ste 200 Rockville, MD 20850, US Phone: +1-888-267-4436 https://www.origene.com techsupport@origene.com EU: info-de@origene.com CN: techsupport@origene.cn

Dusp13 (NM 001007268) Mouse Tagged ORF Clone

Product data:

Product Type: Expression Plasmids

Product Name: Dusp13 (NM_001007268) Mouse Tagged ORF Clone

Tag: TurboGFP
Symbol: Dusp13

Synonyms: DUSP13A; DUSP13B; Gm1203; LMW-D; LMW-DSP6; MDSP; TMD; TMDP; TS-D; TS-DSP6

Mammalian Cell

Selection:

Neomycin

Vector: pCMV6-AC-GFP (PS100010)

E. coli Selection: Ampicillin (100 ug/mL)

ORF Nucleotide >MG219056 representing NM_001007268
Sequence: Red=Cloning site Blue=ORF Green=Tags(s)

 $\verb|TTTGTAATACGACTCACTATAGGGCGGCCGGGAATTCGTCGACTGGATCCGGTACCGAGGAGATCTGCC| \\$

GCCGCGATCGCC

GAGC

ACGCGTACGCGGCCGCTCGAG - GFP Tag - GTTTAA

Protein Sequence: >MG219056 representing NM_001007268

Red=Cloning site Green=Tags(s)

MADASIPKPGEEKEATPCPSILQLEELLRAGRASCSRVDEVWPNLFIGDAATANNRFELWKLGITHVLNA AHGGLYCQGGPDFYGSSVCYLGIPAHDLPDFNISPYFSSAADFIHRALTVPGAKVLVHCVVGVSRSATLV

LAYLMLHQQLSLQQAIITVRERRWIFPNRGFLRQLCQLDQQLRGAGQS

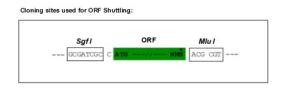
TRTRPLE - GFP Tag - V

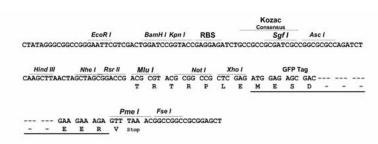
Restriction Sites: Sgfl-Mlul



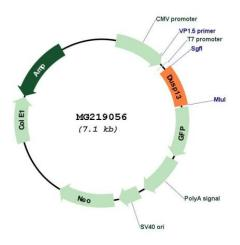


Cloning Scheme:





Plasmid Map:



ACCN: NM_001007268

ORF Size: 564 bp

OTI Disclaimer: The molecular sequence of this clone aligns with the gene accession number as a point of

reference only. However, individual transcript sequences of the same gene can differ through naturally occurring variations (e.g. polymorphisms), each with its own valid existence. This clone is substantially in agreement with the reference, but a complete review of all prevailing

variants is recommended prior to use. More info

OTI Annotation: This clone was engineered to express the complete ORF with an expression tag. Expression

varies depending on the nature of the gene.

Components: The ORF clone is ion-exchange column purified and shipped in a 2D barcoded Matrix tube

containing 10ug of transfection-ready, dried plasmid DNA (reconstitute with 100 ul of water).



Reconstitution Method:

- 1. Centrifuge at 5,000xg for 5min.
- 2. Carefully open the tube and add 100ul of sterile water to dissolve the DNA.
- 3. Close the tube and incubate for 10 minutes at room temperature.
- 4. Briefly vortex the tube and then do a quick spin (less than 5000xg) to concentrate the liquid at the bottom.
- 5. Store the suspended plasmid at -20°C. The DNA is stable for at least one year from date of shipping when stored at -20°C.

RefSeq: <u>NM 001007268.1</u>, <u>NP 001007269.1</u>

RefSeq Size: 1745 bp
RefSeq ORF: 567 bp
Locus ID: 27389
UniProt ID: Q6B8I0
Cytogenetics: 14 A3

Gene Summary: Members of the protein-tyrosine phosphatase superfamily cooperate with protein kinases to

regulate cell proliferation and differentiation. This superfamily is separated into two families

based on the substrate that is dephosphorylated. One family, the dual specificity

phosphatases (DSPs) acts on both phosphotyrosine and phosphoserine/threonine residues. This gene encodes different but related DSP proteins through the use of non-overlapping open reading frames, alternate splicing, and presumed different transcription promoters. Expression of the distinct proteins from this gene has been found to be tissue specific and the proteins may be involved in postnatal development of specific tissues. A protein encoded by the upstream ORF was found in skeletal muscle, whereas the encoded protein from the downstream ORF was found only in testis. In humans, a similar pattern of expression was found. Multiple alternatively spliced transcript variants were described, but the full-length

sequence of only some were determined. [provided by RefSeq, Jul 2008]