

Product datasheet for MG218386

Ormdl3 (NM 025661) Mouse Tagged ORF Clone

Product data:

Product Type: Expression Plasmids

Product Name: Ormdl3 (NM_025661) Mouse Tagged ORF Clone

Tag: TurboGFP Symbol: Ormdl3

Synonyms: 2810011N17Rik; Al315223

Mammalian Cell Neomycin

Selection:

Vector: pCMV6-AC-GFP (PS100010)

E. coli Selection: Ampicillin (100 ug/mL)

ORF Nucleotide >MG218386 representing NM_025661

Sequence: Red=Cloning site Blue=ORF Green=Tags(s)

TTTTGTAATACGACTCACTATAGGGCCGGCCGGGAATTCGTCGACTGGATCCGGTACCGAGGAGATCTGCC

GCCGCGATCGCC

ATGAATGTGGGCACAGCACACAGTGAGGTGAACCCCAACACACGGGTGATGAACAGTCGCGGCATCTGGC
TCTCCTACGTGCTGGCCATCGGACTCCTGCATGTCGTGCTGCTGAGCATTCCCTTTGTGAGCGTCCCTGT
CGTCTGGACCCTCACCAACCTTATCCACAACCTGGGCATGTACATCTTTCTGCACACCGTGAAAGGGACG
CCCTTCGAGACTCCAGACCAAGGCAAAGCAAGGTTGCTGACCCACTGGGAGCAGATGGACTACGGGGTCC
AGTTCACAGCCTCTAGGAAGTTCTTAACCATCACGCCTATAGTGCTGTACTTCCTCACCAGCTTCTACAC
CAAGTATGACCAAGTCCATTTCATACTCAACACTGTGTCCTTGATGACTGTGCTCATTCCCAAGCTCCCC

CAGCTCCACGGAGTCCGGATCTTTGGAATCAATAAGTAC

ACGCGTACGCGGCCGCTCGAG - GFP Tag - GTTTAA

Protein Sequence: >MG218386 representing NM_025661

Red=Cloning site Green=Tags(s)

MNVGTAHSEVNPNTRVMNSRGIWLSYVLAIGLLHVVLLSIPFVSVPVVWTLTNLIHNLGMYIFLHTVKGT PFETPDQGKARLLTHWEQMDYGVQFTASRKFLTITPIVLYFLTSFYTKYDQVHFILNTVSLMTVLIPKLP

QLHGVRIFGINKY

TRTRPLE - GFP Tag - V

Restriction Sites: Sgfl-Mlul



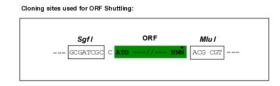
OriGene Technologies, Inc. 9620 Medical Center Drive, Ste 200

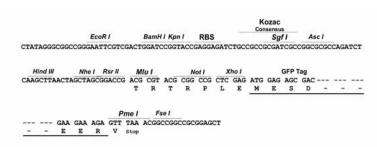
CN: techsupport@origene.cn

Rockville, MD 20850, US Phone: +1-888-267-4436 https://www.origene.com techsupport@origene.com EU: info-de@origene.com

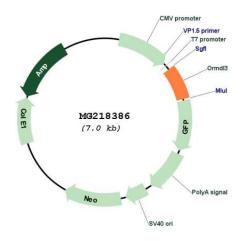


Cloning Scheme:





Plasmid Map:



ACCN: NM_025661

ORF Size: 459 bp



OTI Disclaimer:

Due to the inherent nature of this plasmid, standard methods to replicate additional amounts of DNA in E. coli are highly likely to result in mutations and/or rearrangements. Therefore, OriGene does not guarantee the capability to replicate this plasmid DNA. Additional amounts of DNA can be purchased from OriGene with batch-specific, full-sequence verification at a reduced cost. Please contact our customer care team at customercom or by calling 301.340.3188 option 3 for pricing and delivery.

The molecular sequence of this clone aligns with the gene accession number as a point of reference only. However, individual transcript sequences of the same gene can differ through naturally occurring variations (e.g. polymorphisms), each with its own valid existence. This clone is substantially in agreement with the reference, but a complete review of all prevailing variants is recommended prior to use. <u>More info</u>

OTI Annotation:

This clone was engineered to express the complete ORF with an expression tag. Expression varies depending on the nature of the gene.

Components:

The ORF clone is ion-exchange column purified and shipped in a 2D barcoded Matrix tube containing 10ug of transfection-ready, dried plasmid DNA (reconstitute with 100 ul of water).

Reconstitution Method:

- 1. Centrifuge at 5,000xg for 5min.
- 2. Carefully open the tube and add 100ul of sterile water to dissolve the DNA.
- 3. Close the tube and incubate for 10 minutes at room temperature.
- 4. Briefly vortex the tube and then do a quick spin (less than 5000xg) to concentrate the liquid

at the bottom.

5. Store the suspended plasmid at -20°C. The DNA is stable for at least one year from date of

shipping when stored at -20°C.

RefSeq: <u>NM 025661.4, NP 079937.1</u>

RefSeq Size: 2023 bp
RefSeq ORF: 462 bp
Locus ID: 66612
UniProt ID: Q9CPZ6
Cytogenetics: 11 D

Gene Summary: Negative regulator of sphingolipid synthesis. May indirectly regulate endoplasmic reticulum-

mediated Ca(+2) signaling (By similarity).[UniProtKB/Swiss-Prot Function]