

Product datasheet for MG217975

Cd160 (NM 001163497) Mouse Tagged ORF Clone

Product data:

Product Type: Expression Plasmids

Product Name: Cd160 (NM_001163497) Mouse Tagged ORF Clone

Tag: TurboGFP

Symbol: Cd160

Synonyms: AU045688; By55

Mammalian Cell Neomycin

Selection:

Vector: pCMV6-AC-GFP (PS100010)

E. coli Selection: Ampicillin (100 ug/mL)

ORF Nucleotide >MG217975 representing NM_001163497
Sequence: Red=Cloning site Blue=ORF Green=Tags(s)

TTTTGTAATACGACTCACTATAGGGCGGCCGGGAATTCGTCGACTGGATCCGGTACCGAGGAGATCTGCC

GCCGCGATCGCC

ATGCAAAGAATCCTGATGGCCCCTGGCCAAAGCTGCTGTGCCCTGGCCATCCTGCTGGCAATTGTGAACT TCCAACATGGTGGATGTATTCATGTCACCAGCATCAGCATCCCAGAAAGGAGGGCGACTGGACCTCACCTG TACTTTGTGGCACAAGAAAGACGAAGCTGAGGGGCTAATACTCTTCTGGTGCAAAGACAATCCTTGGAAC TGTTCCCCTGAGACCAACTTAGAACAGCTTAGGGTTAAAAGGGATCCTGAGACAGATGGCATCACTGAAA AGTCATCTCAGTTGGTGTTCACCATAGAACAAGCTACACCATCAGACAGTGGGACCTACCAGTGCTGTGC CAGAAGCCAGAAACCAGAAATCTACATTCATGGCCACTTTCTCCCGTTCTAGTCACAGCTCTATATACC

TTG

ACGCGTACGCGGCCGCTCGAG - GFP Tag - GTTTAA

Protein Sequence: >MG217975 representing NM_001163497

Red=Cloning site Green=Tags(s)

MQRILMAPGQSCCALAILLAIVNFQHGGCIHVTSSASQKGGRLDLTCTLWHKKDEAEGLILFWCKDNPWN CSPETNLEQLRVKRDPETDGITEKSSQLVFTIEQATPSDSGTYQCCARSQKPEIYIHGHFLSVLVTALYT

L

TRTRPLE - GFP Tag - V

Restriction Sites: Sgfl-Mlul



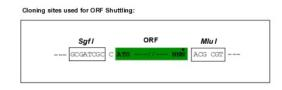
OriGene Technologies, Inc. 9620 Medical Center Drive, Ste 200

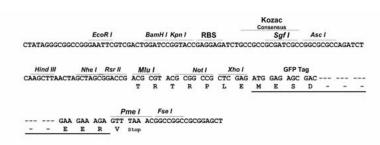
CN: techsupport@origene.cn

Rockville, MD 20850, US Phone: +1-888-267-4436 https://www.origene.com techsupport@origene.com EU: info-de@origene.com

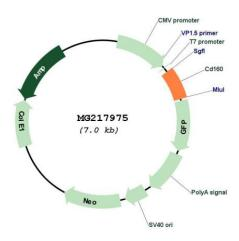


Cloning Scheme:





Plasmid Map:



ACCN: NM 001163497

ORF Size: 423 bp

OTI Disclaimer: The molecular sequence of this clone aligns with the gene accession number as a point of

reference only. However, individual transcript sequences of the same gene can differ through naturally occurring variations (e.g. polymorphisms), each with its own valid existence. This clone is substantially in agreement with the reference, but a complete review of all prevailing

variants is recommended prior to use. More info

OTI Annotation: This clone was engineered to express the complete ORF with an expression tag. Expression

varies depending on the nature of the gene.



Components:

The ORF clone is ion-exchange column purified and shipped in a 2D barcoded Matrix tube containing 10ug of transfection-ready, dried plasmid DNA (reconstitute with 100 ul of water).

Reconstitution Method:

- 1. Centrifuge at 5,000xg for 5min.
- 2. Carefully open the tube and add 100ul of sterile water to dissolve the DNA.
- 3. Close the tube and incubate for 10 minutes at room temperature.
- 4. Briefly vortex the tube and then do a quick spin (less than 5000xg) to concentrate the liquid at the bottom.

5. Store the suspended plasmid at -20°C. The DNA is stable for at least one year from date of shipping when stored at -20°C.

RefSeq: <u>NM 001163497.1</u>, <u>NP 001156969.1</u>

RefSeq Size: 2458 bp
RefSeq ORF: 426 bp
Locus ID: 54215
Cytogenetics: 3 F2.1

Gene Summary: CD160 antigen: Receptor on immune cells capable to deliver stimulatory or inhibitory signals

that regulate cell activation and differentiation. Exists as a GPI-anchored and as a

transmembrane form, each likely initiating distinct signaling pathways via phosphoinositol 3-kinase in activated NK cells and via LCK and CD247/CD3 zeta chain in activated T cells (By

similarity). Receptor for both classical and non-classical MHC class I molecules

(PubMed:16177084). Receptor or ligand for TNF superfamily member TNFRSF14, participating in bidirectional cell-cell contact signaling between antigen presenting cells and lymphocytes. Upon ligation of TNFRSF14, provides stimulatory signal to NK cells enhancing IFNG production and anti-tumor immune response (PubMed:25711213). On activated CD4+ T cells, interacts with TNFRSF14 and downregulates CD28 costimulatory signaling, restricting memory and alloantigen-specific immune response (By similarity). In the context of bacterial infection, acts as a ligand for TNFRSF14 on epithelial cells, triggering the production of antimicrobial

proteins and proinflammatory cytokines (PubMed:22801499).[UniProtKB/Swiss-Prot Function]