

# **Product datasheet for MG216547**

### 9620 Medical Center Drive, Ste 200 Rockville, MD 20850, US Phone: +1-888-267-4436 https://www.origene.com techsupport@origene.com EU: info-de@origene.com CN: techsupport@origene.cn

OriGene Technologies, Inc.

## Txnl4a (NM\_178604) Mouse Tagged ORF Clone

**Product data:** 

**Product Type:** Expression Plasmids

Product Name: Txnl4a (NM 178604) Mouse Tagged ORF Clone

Tag: TurboGFP Symbol: Txnl4a

**Synonyms:** D18Wsu98e; Dim1; ENSMUSG00000057130; Txnl4; U5-15kD; U5-15kDa

Mammalian Cell Neomycin

Selection:

**Vector:** pCMV6-AC-GFP (PS100010)

E. coli Selection: Ampicillin (100 ug/mL)

ORF Nucleotide >MG216547 representing NM\_178604

Sequence: Red=Cloning site Blue=ORF Green=Tags(s)

TTTTGTAATACGACTCACTATAGGGCGGCCGGGAATTCGTCGACTGGATCCGGTACCGAGGAGATCTGCC

GCCGCGATCGCC

ATGTCGTACATGCTTCCGCATCTGCACAATGGCTGGCAGGTAGACCAGGCCATCCTTTCGGAGGAGGACCGCGTGGTCGTCATTCGTTTCGGACACGACTGGACCCCACTTGCATGAAGATGGACGAGGTTCTGTACAG

CATCGCCGAAAAGAAATGGAAGATAGTGGGAGATCTTCCTCATCTTGTA

ACGCGTACGCGGCCGCTCGAG - GFP Tag - GTTTAA

**Protein Sequence:** >MG216547 representing NM\_178604

Red=Cloning site Green=Tags(s)

MSYMLPHLHNGWQVDQAILSEEDRVVVIRFGHDWDPTCMKMDEVLYSIAEKKWKIVGDLPHLV

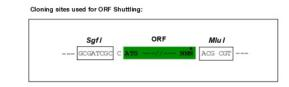
TRTRPLE - GFP Tag - V

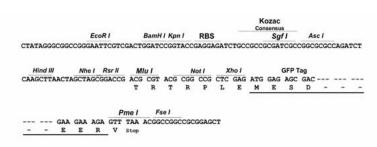
**Restriction Sites:** Sgfl-Mlul



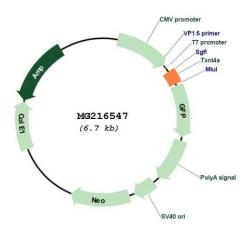


### **Cloning Scheme:**





### Plasmid Map:



**ACCN:** NM\_178604

ORF Size: 189 bp



#### Txnl4a (NM\_178604) Mouse Tagged ORF Clone - MG216547

**OTI Disclaimer:** The molecular sequence of this clone aligns with the gene accession number as a point of

reference only. However, individual transcript sequences of the same gene can differ through naturally occurring variations (e.g. polymorphisms), each with its own valid existence. This clone is substantially in agreement with the reference, but a complete review of all prevailing

variants is recommended prior to use. More info

**OTI Annotation:** This clone was engineered to express the complete ORF with an expression tag. Expression

varies depending on the nature of the gene.

**Components:** The ORF clone is ion-exchange column purified and shipped in a 2D barcoded Matrix tube

containing 10ug of transfection-ready, dried plasmid DNA (reconstitute with 100 ul of water).

**Reconstitution Method:** 1. Centrifuge at 5,000xg for 5min.

2. Carefully open the tube and add 100ul of sterile water to dissolve the DNA.

3. Close the tube and incubate for 10 minutes at room temperature.

4. Briefly vortex the tube and then do a quick spin (less than 5000xg) to concentrate the liquid

at the bottom.

5. Store the suspended plasmid at -20°C. The DNA is stable for at least one year from date of

shipping when stored at -20°C.

RefSeq: <u>NM 178604.4</u>

RefSeq Size: 1795 bp
RefSeq ORF: 192 bp
Locus ID: 27366

Cytogenetics: 18 53.34 cM

**Gene Summary:** Plays role in pre-mRNA splicing as component of the U5 snRNP and U4/U6-U5 tri-snRNP

complexes that are involved in spliceosome assembly, and as component of the precatalytic

spliceosome (spliceosome B complex).[UniProtKB/Swiss-Prot Function]