

Product datasheet for MG216350

Gypa (NM_010369) Mouse Tagged ORF Clone

Product data:

Product Type: Expression Plasmids

Product Name: Gypa (NM 010369) Mouse Tagged ORF Clone

Tag: TurboGFP

Symbol: Gypa

Synonyms: Al853584; CD235a; GPA

Mammalian Cell Neomycin

Selection:

Vector: pCMV6-AC-GFP (PS100010)

E. coli Selection: Ampicillin (100 ug/mL)

ORF Nucleotide >MG216350 representing NM_010369

Sequence: Red=Cloning site Blue=ORF Green=Tags(s)

TTTTGTAATACGACTCACTATAGGGCGGCCGGGAATTCGTCGACTGGATCCGGTACCGAGGAGATCTGCC

GCCGCGATCGCC

ATGACCGAGAGCACAGCTGCTGTGACAACATCAGGTCATTCTCTTACAACCACCTTCCATATACCTTCAAGTCAACACTTACCAAGAAGAAGAGACATTCACCATCATTGTCAGGATCAGATTCTCTTCTTCAAATAACCACTCCTGTGGTGGCTTCAACTGTAGGTAACCCAAATCAGCATTCAGCAACAATGTCAACACCAGCTATTCATGTCTCAACTTATCACACGGCCCCTACTGAAGTGTCTGCTGCGGTTTGAAGAACAGCCTGTCTCACCACACATTGGAGGAATGCCGTCACCAATTCAACACGATTTTCCTGCACTAGTGATGATACTCATAATTTTGGGCGTGATGGCAGGGGATTATCGGAACTATCCTTATCTCTTACTGTATCAGCCGAATGACAAAGAAAAGTTCAGTTGACATCCCTAATGAAGGACACCCTAATGAAG

AGTCCTCCAATGTT

ACGCGTACGCGGCCGCTCGAG - GFP Tag - GTTTAA

Protein Sequence: >MG216350 representing NM_010369

Red=Cloning site Green=Tags(s)

MTESTAAVTTSGHSLTTTFHIPSSQHYQEEHSPSLSGSDSLLQITTPVVASTVGNPNQHSATMSTPAIHV STYHTAPTEVSAAFEEQPVSPHIGGMPSPIQHDFPALVMILIILGVMAGIIGTILLISYCISRMTKKSSV

DIQSPEGGDNSVPLSSIEQTPNEESSNV

TRTRPLE - GFP Tag - V

Restriction Sites: Sgfl-Mlul



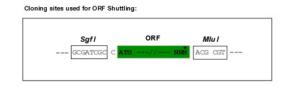
OriGene Technologies, Inc. 9620 Medical Center Drive, Ste 200

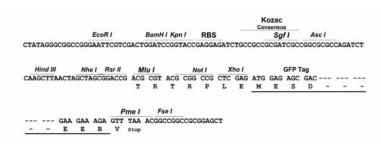
CN: techsupport@origene.cn

Rockville, MD 20850, US Phone: +1-888-267-4436 https://www.origene.com techsupport@origene.com EU: info-de@origene.com

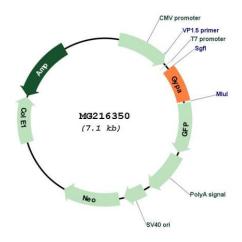


Cloning Scheme:





Plasmid Map:



ACCN: NM_010369

ORF Size: 504 bp



OTI Disclaimer:

Due to the inherent nature of this plasmid, standard methods to replicate additional amounts of DNA in E. coli are highly likely to result in mutations and/or rearrangements. Therefore, OriGene does not guarantee the capability to replicate this plasmid DNA. Additional amounts of DNA can be purchased from OriGene with batch-specific, full-sequence verification at a reduced cost. Please contact our customer care team at custsupport@origene.com or by calling 301.340.3188 option 3 for pricing and delivery.

The molecular sequence of this clone aligns with the gene accession number as a point of reference only. However, individual transcript sequences of the same gene can differ through naturally occurring variations (e.g. polymorphisms), each with its own valid existence. This clone is substantially in agreement with the reference, but a complete review of all prevailing variants is recommended prior to use. <u>More info</u>

OTI Annotation: This clone was engi

This clone was engineered to express the complete ORF with an expression tag. Expression varies depending on the nature of the gene.

Components: The ORF clone is ion-exchange column purified and shipped in a 2D barcoded Matrix tube

containing 10ug of transfection-ready, dried plasmid DNA (reconstitute with 100 ul of water).

Reconstitution Method: 1. Centrifuge at 5,000xg for 5min.

2. Carefully open the tube and add 100ul of sterile water to dissolve the DNA.

3. Close the tube and incubate for 10 minutes at room temperature.

4. Briefly vortex the tube and then do a quick spin (less than 5000xg) to concentrate the liquid

at the bottom.

5. Store the suspended plasmid at -20°C. The DNA is stable for at least one year from date of

shipping when stored at -20°C.

RefSeq: <u>NM 010369.3</u>, <u>NP 034499.3</u>

 RefSeq Size:
 1827 bp

 RefSeq ORF:
 507 bp

 Locus ID:
 14934

 UniProt ID:
 P14220

 Cytogenetics:
 8 38.27 cM

Gene Summary: Glycophorin A is the major intrinsic membrane sialoglycoprotein of the erythrocyte. Appears

to be important for the function of SLC4A1 and is required for high activity of SLC4A1. May be involved in translocation of SLC4A1 to the plasma membrane (By similarity).[UniProtKB/Swiss-

Prot Function]