

Product datasheet for MG216098

Nrep (NM_001109989) Mouse Tagged ORF Clone

Product data:

Product Type: Expression Plasmids

Product Name: Nrep (NM_001109989) Mouse Tagged ORF Clone

Tag: TurboGFP

Symbol: Nrep

Synonyms: Al325076; D0H4S114; Harp; P311; PTZ17; SEZ17

Mammalian Cell Neomycin

Selection:

Vector: pCMV6-AC-GFP (PS100010)

E. coli Selection: Ampicillin (100 ug/mL)

ORF Nucleotide >MG216098 representing NM_001109989
Sequence: Red=Cloning site Blue=ORF Green=Tags(s)

TTTTGTAATACGACTCACTATAGGGCGGCCGGGAATTCGTCGACTGGATCCGGTACCGAGGAGATCTGCC

GCCGCGATCGCC

CTCGCTGACTCCGCCAGGCAGCCGTGAATTCACCTCTCCAGCTACCAGTTACCTCCACCCTTTT

ACGCGTACGCGGCCGCTCGAG - GFP Tag - GTTTAA

Protein Sequence: >MG216098 representing NM_001109989

Red=Cloning site Green=Tags(s)

MVYYPELLVWVSQEPFAYKEMEGGLIKGRLPVPKEVNRKKMEETGAASLTPPGSREFTSPATSYLHPF

TRTRPLE - GFP Tag - V

Restriction Sites: Sgfl-Mlul



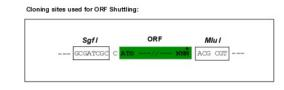
OriGene Technologies, Inc. 9620 Medical Center Drive, Ste 200

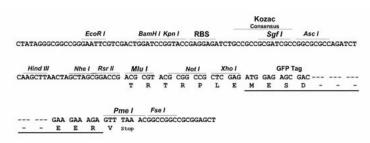
CN: techsupport@origene.cn

Rockville, MD 20850, US Phone: +1-888-267-4436 https://www.origene.com techsupport@origene.com EU: info-de@origene.com

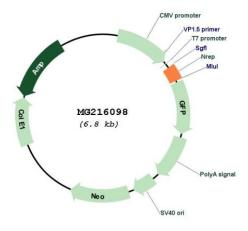


Cloning Scheme:





Plasmid Map:



ACCN: NM_001109989

ORF Size: 204 bp

Nrep (NM_001109989) Mouse Tagged ORF Clone - MG216098

OTI Disclaimer: The molecular sequence of this clone aligns with the gene accession number as a point of

reference only. However, individual transcript sequences of the same gene can differ through naturally occurring variations (e.g. polymorphisms), each with its own valid existence. This clone is substantially in agreement with the reference, but a complete review of all prevailing

variants is recommended prior to use. More info

OTI Annotation: This clone was engineered to express the complete ORF with an expression tag. Expression

varies depending on the nature of the gene.

Components: The ORF clone is ion-exchange column purified and shipped in a 2D barcoded Matrix tube

containing 10ug of transfection-ready, dried plasmid DNA (reconstitute with 100 ul of water).

Reconstitution Method: 1. Centrifuge at 5,000xg for 5min.

2. Carefully open the tube and add 100ul of sterile water to dissolve the DNA.

3. Close the tube and incubate for 10 minutes at room temperature.

4. Briefly vortex the tube and then do a quick spin (less than 5000xg) to concentrate the liquid

at the bottom.

5. Store the suspended plasmid at -20°C. The DNA is stable for at least one year from date of

shipping when stored at -20°C.

RefSeq: <u>NM 001109989.2</u>, <u>NP 001103459.1</u>

 RefSeq Size:
 2108 bp

 RefSeq ORF:
 207 bp

 Locus ID:
 27528

 UniProt ID:
 Q07475

 Cytogenetics:
 18 B1

Gene Summary: May have roles in cellular differentiation. Ectopic expression induces differentiation of

fibroblast into myofibroblast and myofibroblast ameboid migration. Increases retinoic-acid regulation of lipid-droplet biogenesis. May also have neural functions. Promotes axonal regeneration and augments motility of gliomas. Down-regulates the expression of TGFB1 and

TGFB2 but not of TGFB3. May play a role in the regulation of alveolar generation.

[UniProtKB/Swiss-Prot Function]