

Product datasheet for MG216034

Glrx2 (NM 001038592) Mouse Tagged ORF Clone

Product data:

Product Type: Expression Plasmids

Product Name: Glrx2 (NM_001038592) Mouse Tagged ORF Clone

Tag: TurboGFP

Symbol: Glrx2

Synonyms: 1700010P22Rik; Al645710; Grx2

Mammalian Cell Neomycin

Selection:

Vector:

pCMV6-AC-GFP (PS100010)

E. coli Selection: Ampicillin (100 ug/mL)

ORF Nucleotide >MG216034 representing NM_001038592
Sequence: Red=Cloning site Blue=ORF Green=Tags(s)

TTTTGTAATACGACTCACTATAGGGCGGCCGGGAATTCGTCGACTGGATCCGGTACCGAGGAGATCTGCC

GCCGCGATCGCC

ACGCGTACGCGGCCGCTCGAG - GFP Tag - GTTTAA

Protein Sequence: >MG216034 representing NM_001038592

Red=Cloning site Green=Tags(s)

MSWRRAASVGRRLVASGRILAGRRGAAGAAGSGMGNSTSSFWGKSTTTPVNQIQETISNNCVVIFSKTSC SYCSMAKKIFHDMNVNYKAVELDMLEYGNQFQDALHKMTGERTVPRIFVNGRFIGGAADTHRLHKEGKLL

PLVHQCYLKKKQEERH

TRTRPLE - GFP Tag - V

Restriction Sites: Sgfl-Mlul



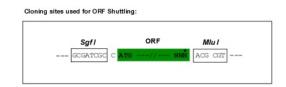
OriGene Technologies, Inc. 9620 Medical Center Drive, Ste 200

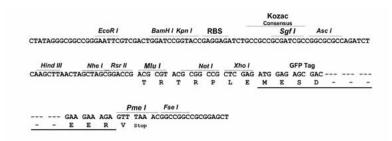
CN: techsupport@origene.cn

Rockville, MD 20850, US Phone: +1-888-267-4436 https://www.origene.com techsupport@origene.com EU: info-de@origene.com

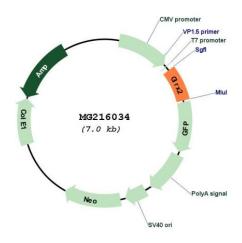


Cloning Scheme:





Plasmid Map:



ACCN: NM 001038592

ORF Size: 468 bp

OTI Disclaimer: The molecular sequence of this clone aligns with the gene accession number as a point of

reference only. However, individual transcript sequences of the same gene can differ through naturally occurring variations (e.g. polymorphisms), each with its own valid existence. This clone is substantially in agreement with the reference, but a complete review of all prevailing

variants is recommended prior to use. More info

OTI Annotation: This clone was engineered to express the complete ORF with an expression tag. Expression

varies depending on the nature of the gene.



Components: The ORF clone is ion-exchange column purified and shipped in a 2D barcoded Matrix tube

containing 10ug of transfection-ready, dried plasmid DNA (reconstitute with 100 ul of water).

Reconstitution Method: 1. Centrifuge at 5,000xg for 5min.

2. Carefully open the tube and add 100ul of sterile water to dissolve the DNA.

3. Close the tube and incubate for 10 minutes at room temperature.

4. Briefly vortex the tube and then do a quick spin (less than 5000xg) to concentrate the liquid

at the bottom.

5. Store the suspended plasmid at -20°C. The DNA is stable for at least one year from date of

shipping when stored at -20°C.

RefSeq: <u>NM 001038592.1</u>, <u>NP 001033681.1</u>

 RefSeq Size:
 3603 bp

 RefSeq ORF:
 471 bp

 Locus ID:
 69367

 UniProt ID:
 Q923X4

 Cytogenetics:
 1 62.53 cM

Gene Summary: Glutathione-dependent oxidoreductase that facilitates the maintenance of mitochondrial

redox homeostasis upon induction of apoptosis by oxidative stress. Involved in response to hydrogen peroxide and regulation of apoptosis caused by oxidative stress. Acts as a very efficient catalyst of monothiol reactions because of its high affinity for protein glutathione-mixed disulfides. Can receive electrons not only from glutathione (GSH), but also from thioredoxin reductase supporting both monothiol and dithiol reactions. Efficiently catalyzes both glutathionylation and deglutathionylation of mitochondrial complex I, which in turn regulates the superoxide production by the complex. Overexpression decreases the susceptibility to apoptosis and prevents loss of cardiolipin and cytochrome c release.

[UniProtKB/Swiss-Prot Function]