

Product datasheet for MG215374

9620 Medical Center Drive, Ste 200 Rockville, MD 20850, US Phone: +1-888-267-4436 https://www.origene.com techsupport@origene.com

OriGene Technologies, Inc.

EU: info-de@origene.com CN: techsupport@origene.cn

Kif16b (NM 001081133) Mouse Tagged ORF Clone

Product data:

Product Type: Expression Plasmids

Product Name: Kif16b (NM_001081133) Mouse Tagged ORF Clone

Tag: TurboGFP

Symbol: Kif16b

Synonyms: 8430434E15Rik; AA623607; AI789011; C80253; C80902; mKIAA1590

Mammalian Cell

Selection:

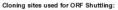
Neomycin


Vector: pCMV6-AC-GFP (PS100010)

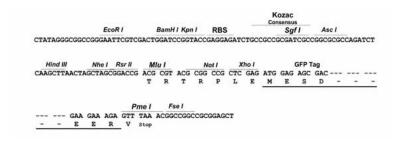
E. coli Selection: Ampicillin (100 ug/mL)

Restriction Sites: Sgfl-Mlul

Cloning Scheme:







ACCN: NM_001081133

ORF Size: 3936 bp



Kif16b (NM_001081133) Mouse Tagged ORF Clone - MG215374

OTI Disclaimer: The molecular sequence of this clone aligns with the gene accession number as a point of

reference only. However, individual transcript sequences of the same gene can differ through naturally occurring variations (e.g. polymorphisms), each with its own valid existence. This clone is substantially in agreement with the reference, but a complete review of all prevailing

variants is recommended prior to use. More info

OTI Annotation: This clone was engineered to express the complete ORF with an expression tag. Expression

varies depending on the nature of the gene.

Components: The ORF clone is ion-exchange column purified and shipped in a 2D barcoded Matrix tube

containing 10ug of transfection-ready, dried plasmid DNA (reconstitute with 100 ul of water).

Reconstitution Method: 1. Centrifuge at 5,000xg for 5min.

2. Carefully open the tube and add 100ul of sterile water to dissolve the DNA.

3. Close the tube and incubate for 10 minutes at room temperature.

4. Briefly vortex the tube and then do a quick spin (less than 5000xg) to concentrate the liquid

at the bottom.

5. Store the suspended plasmid at -20°C. The DNA is stable for at least one year from date of

shipping when stored at -20°C.

Note: Plasmids are not sterile. For experiments where strict sterility is required, filtration with

0.22um filter is required.

RefSeq: <u>NM 001081133.2</u>, <u>NP 001074602.1</u>

RefSeq Size: 5446 bp
RefSeq ORF: 3939 bp
Locus ID: 16558
UniProt ID: B1AVY7

Cytogenetics: 2 G1

Gene Summary: Plus end-directed microtubule-dependent motor protein involved in endosome transport and

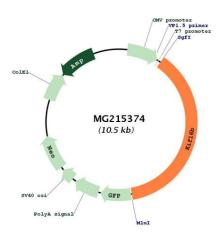
receptor recycling and degradation. Regulates the plus end motility of early endosomes and the balance between recycling and degradation of receptors such as EGF receptor (EGFR) and FGF receptor (FGFR). Regulates the Golgi to endosome transport of FGFR-containing vesicles during early development, a key process for developing basement membrane and epiblast

and primitive endoderm lineages during early postimplantation development.

[UniProtKB/Swiss-Prot Function]



Product images:



Circular map for MG215374