

## **Product datasheet for MG214772**

## AU022751 (NM 001166433) Mouse Tagged ORF Clone

## **Product data:**

**Product Type: Expression Plasmids** 

**Product Name:** AU022751 (NM\_001166433) Mouse Tagged ORF Clone

Tag: TurboGFP Symbol: AU022751 AU023811 Synonyms: **Mammalian Cell** 

Selection:

Vector:

pCMV6-AC-GFP (PS100010)


Neomycin

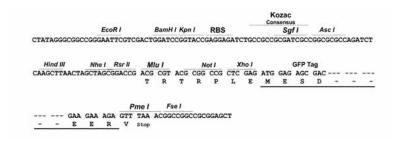
E. coli Selection: Ampicillin (100 ug/mL)

**Restriction Sites:** Sgfl-Mlul

**Cloning Scheme:** 

Cloning sites used for ORF Shuttling:





ACCN: NM 001166433

**ORF Size:** 1767 bp



OriGene Technologies, Inc. 9620 Medical Center Drive, Ste 200

CN: techsupport@origene.cn

Rockville, MD 20850, US Phone: +1-888-267-4436 https://www.origene.com techsupport@origene.com EU: info-de@origene.com



**OTI Disclaimer:** 

Due to the inherent nature of this plasmid, standard methods to replicate additional amounts of DNA in E. coli are highly likely to result in mutations and/or rearrangements. Therefore, OriGene does not guarantee the capability to replicate this plasmid DNA. Additional amounts of DNA can be purchased from OriGene with batch-specific, full-sequence verification at a reduced cost. Please contact our customer care team at <a href="mailto:customport@origene.com">customport@origene.com</a> or by calling 301.340.3188 option 3 for pricing and delivery.

The molecular sequence of this clone aligns with the gene accession number as a point of reference only. However, individual transcript sequences of the same gene can differ through naturally occurring variations (e.g. polymorphisms), each with its own valid existence. This clone is substantially in agreement with the reference, but a complete review of all prevailing variants is recommended prior to use. <u>More info</u>

**OTI Annotation:** 

This clone was engineered to express the complete ORF with an expression tag. Expression varies depending on the nature of the gene.

Components:

The ORF clone is ion-exchange column purified and shipped in a 2D barcoded Matrix tube containing 10ug of transfection-ready, dried plasmid DNA (reconstitute with 100 ul of water).

**Reconstitution Method:** 

- 1. Centrifuge at 5,000xg for 5min.
- 2. Carefully open the tube and add 100ul of sterile water to dissolve the DNA.
- 3. Close the tube and incubate for 10 minutes at room temperature.
- 4. Briefly vortex the tube and then do a quick spin (less than 5000xg) to concentrate the liquid

at the bottom.

X A1.1

5. Store the suspended plasmid at -20°C. The DNA is stable for at least one year from date of

shipping when stored at -20°C.

Note:

RefSeq:

Plasmids are not sterile. For experiments where strict sterility is required, filtration with 0.22um filter is required.

NM 001166433.1, NP 001159905.1

 RefSeq Size:
 2203 bp

 RefSeq ORF:
 1770 bp

 Locus ID:
 102991

 UniProt ID:
 Q3UWZ4

**Gene Summary:** 

Cytogenetics:

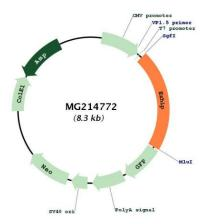
Inhibits PRC2/EED-EZH1 and PRC2/EED-EZH2 complex function by inhibiting EZH1/EZH2 methyltransferase activity, thereby causing down-regulation of histone H3 trimethylation at 'Lys-27' (H3K27me3) (PubMed:31086175). Probably inhibits methyltransferase activity by

limiting the stimulatory effect of cofactors such as AEBP2 and JARID2 (By similarity). Inhibits H3K27me3 deposition during spermatogenesis and oogenesis (PubMed:31451685).

[UniProtKB/Swiss-Prot Function]



## **Product images:**



Circular map for MG214772