

Product datasheet for MG212098

9620 Medical Center Drive, Ste 200 Rockville, MD 20850, US Phone: +1-888-267-4436 https://www.origene.com techsupport@origene.com EU: info-de@origene.com CN: techsupport@origene.cn

OriGene Technologies, Inc.

Chd4 (NM_145979) Mouse Tagged ORF Clone

Product data:

Product Type: Expression Plasmids

Product Name: Chd4 (NM 145979) Mouse Tagged ORF Clone

Tag: TurboGFP

Symbol: Chd4

Synonyms: 9530019N15Rik; AA617397; BC005710; D6Ertd380e; Mi-2beta; mKIAA4075

Mammalian Cell

Selection:

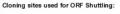
Neomycin

Vector: pCMV6-AC-GFP (PS100010)

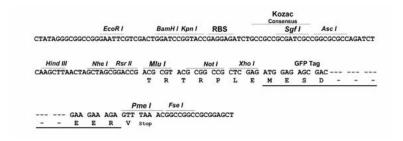
E. coli Selection: Ampicillin (100 ug/mL)

Restriction Sites: Sgfl-Mlul

Cloning Scheme:







ACCN: NM_145979

ORF Size: 5745 bp





OTI Disclaimer: The molecular sequence of this clone aligns with the gene accession number as a point of

reference only. However, individual transcript sequences of the same gene can differ through naturally occurring variations (e.g. polymorphisms), each with its own valid existence. This clone is substantially in agreement with the reference, but a complete review of all prevailing

variants is recommended prior to use. More info

OTI Annotation: This clone was engineered to express the complete ORF with an expression tag. Expression

varies depending on the nature of the gene.

Components: The ORF clone is ion-exchange column purified and shipped in a 2D barcoded Matrix tube

containing 10ug of transfection-ready, dried plasmid DNA (reconstitute with 100 ul of water).

Reconstitution Method: 1. Centrifuge at 5,000xg for 5min.

2. Carefully open the tube and add 100ul of sterile water to dissolve the DNA.

3. Close the tube and incubate for 10 minutes at room temperature.

4. Briefly vortex the tube and then do a quick spin (less than 5000xg) to concentrate the liquid

at the bottom.

5. Store the suspended plasmid at -20°C. The DNA is stable for at least one year from date of

shipping when stored at -20°C.

RefSeq: <u>NM 145979.2</u>, <u>NP 666091.1</u>

 RefSeq Size:
 6438 bp

 RefSeq ORF:
 5748 bp

 Locus ID:
 107932

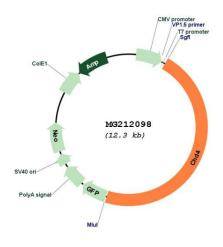
 UniProt ID:
 Q6PDQ2

 Cytogenetics:
 6 59.28 cM

Gene Summary: Component of the histone deacetylase NuRD complex which participates in the remodeling of

chromatin by deacetylating histones.[UniProtKB/Swiss-Prot Function]

Product images:



Circular map for MG212098