

## **Product datasheet for MG206218**

## Arc (NM\_018790) Mouse Tagged ORF Clone

**Product data:** 

**Product Type:** Expression Plasmids

**Product Name:** Arc (NM\_018790) Mouse Tagged ORF Clone

Tag: TurboGFP

Symbol: Arc

Synonyms: Arc3.1; arg3.1; C86064; mArc

Mammalian Cell Neomycin

Selection:

**Vector:** pCMV6-AC-GFP (PS100010)

E. coli Selection: Ampicillin (100 ug/mL)

ORF Nucleotide >MG206218 representing NM\_018790

Sequence: Red=Cloning site Blue=ORF Green=Tags(s)

TTTTGTAATACGACTCACTATAGGGCGGCCGGGAATTCGTCGACTGGATCCGGTACCGAGGAGATCTGCC

GCCGCGATCGCC

AACCCAATGTGATCCTGCAGATTGGTAAGTGCCGAGCTGAGATGCTGGAACACGTACGGAGGACCCACCG GCATCTGTTGACCGAAGTGTCCAAGCAGGTGGAGCGAGAGCTGAAAGGGTTGCACAGGTCGGTGGGCAAG CTGGAGAACAACTTGGACGGCTACGTGCCCACCGGCGACTCACAGCGCTGGAAGAAGTCCATCAAGGCCT GTCTTTGCCGCTGCCAGGAGACCATCGCCAACCTGGAGCGCTGGGTCAAGCGTGAGATGCACGTGTGGAG GGAGGTCTTCTACCGTCTGGAGAGGTGGGCTGACCGCCTGGAGTCCATGGGCGGCAAATACCCAGTGGGC AGCGAGCCGGCCCACACTGTCTCTGTAGGTGTGGGGGGGTCCAGAGCCCTACTGCCAGGAAGCTGATG GCTATGACTATACCGTTAGCCCCTATGCCATCACCCCGCCACCTGCCGCAGGAGAACTGCCTGAACAGGA GTCAGTTGAGGCTCAGCAATATCAGTCTTGGGGGCCCAGGTGAGGATGGGCAACCGAGCCCTGGTGTGGAT GCAGGGCTCGGTGAAGAACTGGGTGGAGTTCAAGAAGGAGTTTCTGCAATACAGTGAGGGTACACTCTCC CGTGAAGCCATTCAGCGGGAGCTGGAGCTGCCGCAGAAGCAGGGTGAACCACTCGACCAGTTCCTCTGGC GCAAGCGGGACCTGTACCAGACACTGTATGTGGACGCTGAGGAGGAGGAGATCATTCAGTATGTGGTGGG AGGGGTATGGAAGTGCAGGACGGCCTGGAGCAGGCAGCTGAGCCTTCTGGCACCCCACTGCCCACAGAGG ATGAGACGGAGGCACTCACACCTGCTCTTACCAGCGAGTCAGTAGCCAGTGACAGGACCCAGCCTGAA

ACGCGTACGCGGCCGCTCGAG - GFP Tag - GTTTAA



**OriGene Technologies, Inc.** 9620 Medical Center Drive, Ste 200

CN: techsupport@origene.cn

Rockville, MD 20850, US Phone: +1-888-267-4436 https://www.origene.com techsupport@origene.com EU: info-de@origene.com



**Protein Sequence:** 

>MG206218 representing NM\_018790 Red=Cloning site Green=Tags(s)

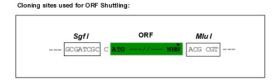
MELDHMTTGGLHAYPAPRGGPAAKPNVILQIGKCRAEMLEHVRRTHRHLLTEVSKQVERELKGLHRSVGK LENNLDGYVPTGDSQRWKKSIKACLCRCQETIANLERWVKREMHVWREVFYRLERWADRLESMGGKYPVG SEPARHTVSVGVGGPEPYCQEADGYDYTVSPYAITPPPAAGELPEQESVEAQQYQSWGPGEDGQPSPGVD TQIFEDPREFLSHLEEYLRQVGGSEEYWLSQIQNHMNGPAKKWWEFKQGSVKNWVEFKKEFLQYSEGTLS REAIQRELELPQKQGEPLDQFLWRKRDLYQTLYVDAEEEEIIQYVVGTLQPKLKRFLRHPLPKTLEQLIQ RGMEVQDGLEQAAEPSGTPLPTEDETEALTPALTSESVASDRTQPE

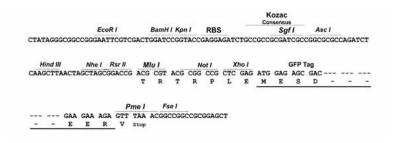
TRTRPLE - GFP Tag - V

**Restriction Sites:** 

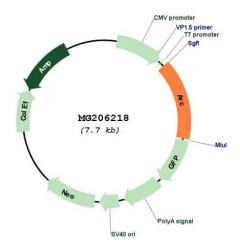
Sgfl-Mlul

**Cloning Scheme:** 





## Plasmid Map:



**ACCN:** NM\_018790



ORF Size: 1188 bp

**OTI Disclaimer:** Due to the inherent nature of this plasmid, standard methods to replicate additional amounts

of DNA in E. coli are highly likely to result in mutations and/or rearrangements. Therefore, OriGene does not guarantee the capability to replicate this plasmid DNA. Additional amounts of DNA can be purchased from OriGene with batch-specific, full-sequence verification at a reduced cost. Please contact our customer care team at <a href="mailto:customercom">customercom</a> or by

calling 301.340.3188 option 3 for pricing and delivery.

The molecular sequence of this clone aligns with the gene accession number as a point of reference only. However, individual transcript sequences of the same gene can differ through naturally occurring variations (e.g. polymorphisms), each with its own valid existence. This clone is substantially in agreement with the reference, but a complete review of all prevailing

variants is recommended prior to use. More info

**OTI Annotation:** This clone was engineered to express the complete ORF with an expression tag. Expression

varies depending on the nature of the gene.

**Components:** The ORF clone is ion-exchange column purified and shipped in a 2D barcoded Matrix tube

containing 10ug of transfection-ready, dried plasmid DNA (reconstitute with 100 ul of water).

**Reconstitution Method:** 1. Centrifuge at 5,000xg for 5min.

2. Carefully open the tube and add 100ul of sterile water to dissolve the DNA.

3. Close the tube and incubate for 10 minutes at room temperature.

4. Briefly vortex the tube and then do a quick spin (less than 5000xg) to concentrate the liquid

at the bottom.

5. Store the suspended plasmid at -20°C. The DNA is stable for at least one year from date of

shipping when stored at -20°C.

**RefSeq:** <u>NM 018790.3</u>

RefSeq Size: 3059 bp
RefSeq ORF: 1191 bp
Locus ID: 11838
UniProt ID: Q9WV31

Cytogenetics: 15 34.25 cM



## **Gene Summary:**

Master regulator of synaptic plasticity that self-assembles into virion-like capsids that encapsulate RNAs and mediate intercellular RNA transfer in the nervous system (By similarity). ARC protein is released from neurons in extracellular vesicles that mediate the transfer of ARC mRNA into new target cells, where ARC mRNA can undergo activitydependent translation (By similarity). ARC capsids are endocytosed and are able to transfer ARC mRNA into the cytoplasm of neurons (By similarity). Acts as a key regulator of synaptic plasticity: required for protein synthesis-dependent forms of long-term potentiation (LTP) and depression (LTD) and for the formation of long-term memory (PubMed:29264923, PubMed:24094104). Regulates synaptic plasticity by promoting endocytosis of AMPA receptors (AMPARs) in response to synaptic activity: this endocytic pathway maintains levels of surface AMPARs in response to chronic changes in neuronal activity through synaptic scaling, thereby contributing to neuronal homeostasis (PubMed:17088213, PubMed:20211139, PubMed:20228806). Acts as a postsynaptic mediator of activitydependent synapse elimination in the developing cerebellum by mediating elimination of surplus climbing fiber synapses (PubMed:23791196). Accumulates at weaker synapses, probably to prevent their undesired enhancement (By similarity). This suggests that ARCcontaining virion-like capsids may be required to eliminate synaptic material (By similarity). Required to transduce experience into long-lasting changes in visual cortex plasticity and for long-term memory (PubMed:17088210, PubMed:20228806). Involved in postsynaptic trafficking and processing of amyloid-beta A4 (APP) via interaction with PSEN1 (PubMed:22036569). In addition to its role in synapses, also involved in the regulation of the immune system: specifically expressed in skin-migratory dendritic cells and regulates fast dendritic cell migration, thereby regulating T-cell activation (PubMed:28783680). [UniProtKB/Swiss-Prot Function]