

Product datasheet for MG205863

Gna13 (NM_010303) Mouse Tagged ORF Clone

Product data:

Product Type: Expression Plasmids

Product Name: Gna13 (NM_010303) Mouse Tagged ORF Clone

Tag: TurboGFP

Symbol: Gna13

Synonyms: AU024132; AU043124; Galpha13

Mammalian Cell

Selection:

Neomycin


Vector: pCMV6-AC-GFP (PS100010)

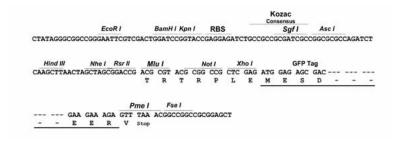
E. coli Selection: Ampicillin (100 ug/mL)

Restriction Sites: Sgfl-Mlul

Cloning Scheme:

Cloning sites used for ORF Shuttling:





ACCN: NM_010303

ORF Size: 1131 bp



OriGene Technologies, Inc. 9620 Medical Center Drive, Ste 200

CN: techsupport@origene.cn

Rockville, MD 20850, US Phone: +1-888-267-4436 https://www.origene.com techsupport@origene.com EU: info-de@origene.com



OTI Disclaimer: The molecular sequence of this clone aligns with the gene accession number as a point of

reference only. However, individual transcript sequences of the same gene can differ through naturally occurring variations (e.g. polymorphisms), each with its own valid existence. This clone is substantially in agreement with the reference, but a complete review of all prevailing

variants is recommended prior to use. More info

OTI Annotation: This clone was engineered to express the complete ORF with an expression tag. Expression

varies depending on the nature of the gene.

Components: The ORF clone is ion-exchange column purified and shipped in a 2D barcoded Matrix tube

containing 10ug of transfection-ready, dried plasmid DNA (reconstitute with 100 ul of water).

Reconstitution Method: 1. Centrifuge at 5,000xg for 5min.

2. Carefully open the tube and add 100ul of sterile water to dissolve the DNA.

3. Close the tube and incubate for 10 minutes at room temperature.

4. Briefly vortex the tube and then do a quick spin (less than 5000xg) to concentrate the liquid

at the bottom.

5. Store the suspended plasmid at -20°C. The DNA is stable for at least one year from date of

shipping when stored at -20°C.

RefSeq: <u>NM 010303.2</u>

 RefSeq Size:
 6217 bp

 RefSeq ORF:
 1134 bp

 Locus ID:
 14674

 UniProt ID:
 P27601

Cytogenetics: 11 71.88 cM

Gene Summary: Guanine nucleotide-binding proteins (G proteins) are involved as modulators or transducers

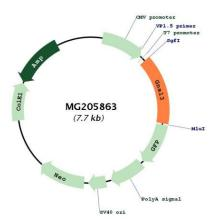
in various transmembrane signaling systems (PubMed:21212405, PubMed:19151758, PubMed:16388592). Activates effector molecule RhoA by binding and activating RhoGEFs (ARHGEF1/p115RhoGEF, ARHGEF11/PDZ-RhoGEF and ARHGEF12/LARG) (PubMed:16388592). GNA13-dependent Rho signaling subsequently regulates transcription factor AP-1 (activating protein-1) (PubMed:19151758, PubMed:21212405). Promotes tumor cell invasion and

metastasis by activating Rho/ROCK signaling pathway (By similarity). Inhibits CDH1-mediated cell adhesion in process independent from Rho activation (By similarity).[UniProtKB/Swiss-

Prot Function]



Product images:



Circular map for MG205863