

Product datasheet for MG205788

Glul (BC015086) Mouse Tagged ORF Clone

Product data:

Product Type: Expression Plasmids

Product Name: Glul (BC015086) Mouse Tagged ORF Clone

Tag: TurboGFP

Symbol: Glul

Synonyms: Glns; GS

Mammalian Cell Neomycin

Selection:

Vector: pCMV6-AC-GFP (PS100010)

E. coli Selection: Ampicillin (100 ug/mL)

ORF Nucleotide >MG205788 representing BC015086

Sequence: Red=Cloning site Blue=ORF Green=Tags(s)

TTTTGTAATACGACTCACTATAGGGCGGCCGGGAATTCGTCGACTGGATCCGGTACCGAGGAGATCTGCC

GCCGCGATCGCC

ATGGCCACCTCAGCAAGTTCCCACTTGAACAAAGGCATCAAGCAAATGTACATGTCCCTGCCCCAGGGTG AGAAAGTCCAAGCCATGTATATCTGGGTTGATGGTACCGGAGAAGGACTGCGCTGCAAGACCCGTACCCT GGACTGTGAGCCCAAGTGTGTGGAAGAGTTACCTGAGTGGAACTTTGATGGCTCTAGTACCTTTCAGTCT GAAGGCTCCAACAGCGACATGTACCTCCATCCTGTTGCCATGTTTCGAGACCCCTTCCGCAAAGACCCCA ACAAGCTGGTGCTATGTGAAGTTTTCAAGTATAACCGGAAGCCTGCAGAGACCAACTTGAGGCACATCTG TAAACGGATAATGGACATGGTGAGCAACCAGCACCCCTGGTTTGGAATGGAGCAGGAATATACTCTTATG GGAACAGACGGCCACCCATTTGGTTGGCCTTCCAATGGCTTCCCTGGACCCCAAGGCCCGTATTACTGCG GTGTGGGAGCAGACAAGGCCTACGGCAGGGACATCGTGGAGGCTCACTACCGGGCCTGCTTGTATGCTGG GGGATCCGAATGGGAGATCATCTTTGGATAGCCCGTTTTATCTTGCATCGGGTGTGCGAAGACTTTGGGG TGATAGCAACCTTTGACCCCAAGCCCATTCCAGGGAACTGGAATGGTGCAGGCTGCCATACCAACTTCAG CACCAAGGCCATGCGGGAGGAGAATGGTCTGAAGTGCATTGAGGAGGCCATTGACAAACTGAGCAAGAGG CACCAGTACCACATCCGCGCCTACGATCCCAAGGGGGGCCTGGACAACGCCCGGCGTCTGACTGGATTCC ACGAAACCTCCAACATCAACGACTTTTCTGCCGGTGTTGCCAACCGCGGTGCCAGTATCCGCATTCCCCG GACTGTCGGCCAGGAGAAGAAGGGCTACTTTGAAGACCGTCGGCCTTCTGCCAATTGTGACCCCTATGCG GTGACAGAAGCCATCGTCCGCACGTGTCTCCTCAACGAAACAGGCGACGAACCCTTCCAATACAAGAAC

ACGCGTACGCGGCCGCTCGAG - GFP Tag - GTTTAA



OriGene Technologies, Inc. 9620 Medical Center Drive, Ste 200

CN: techsupport@origene.cn

Rockville, MD 20850, US Phone: +1-888-267-4436 https://www.origene.com techsupport@origene.com EU: info-de@origene.com



Protein Sequence:

>MG205788 representing BC015086 Red=Cloning site Green=Tags(s)


MATSASSHLNKGIKQMYMSLPQGEKVQAMYIWVDGTGEGLRCKTRTLDCEPKCVEELPEWNFDGSSTFQS EGSNSDMYLHPVAMFRDPFRKDPNKLVLCEVFKYNRKPAETNLRHICKRIMDMVSNQHPWFGMEQEYTLM GTDGHPFGWPSNGFPGPQGPYYCGVGADKAYGRDIVEAHYRACLYAGVKITGTNAEVMPAQWEFQIGPCE GIRMGDHLWIARFILHRVCEDFGVIATFDPKPIPGNWNGAGCHTNFSTKAMREENGLKCIEEAIDKLSKR HQYHIRAYDPKGGLDNARRLTGFHETSNINDFSAGVANRGASIRIPRTVGQEKKGYFEDRRPSANCDPYA VTEAIVRTCLLNETGDEPFQYKN

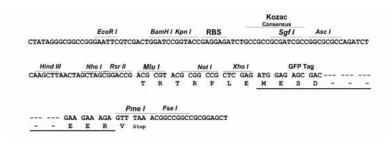
TRTRPLE - GFP Tag - V

Restriction Sites:

Sgfl-Mlul

Cloning Scheme:





ACCN: BC015086 **ORF Size:** 1119 bp

OTI Disclaimer: Due to the inherent nature of this plasmid, standard methods to replicate additional amounts

of DNA in E. coli are highly likely to result in mutations and/or rearrangements. Therefore, OriGene does not guarantee the capability to replicate this plasmid DNA. Additional amounts of DNA can be purchased from OriGene with batch-specific, full-sequence verification at a reduced cost. Please contact our customer care team at customercom or by

calling 301.340.3188 option 3 for pricing and delivery.

The molecular sequence of this clone aligns with the gene accession number as a point of reference only. However, individual transcript sequences of the same gene can differ through naturally occurring variations (e.g. polymorphisms), each with its own valid existence. This clone is substantially in agreement with the reference, but a complete review of all prevailing

variants is recommended prior to use. More info

OTI Annotation: This clone was engineered to express the complete ORF with an expression tag. Expression

varies depending on the nature of the gene.



Components:

The ORF clone is ion-exchange column purified and shipped in a 2D barcoded Matrix tube containing 10ug of transfection-ready, dried plasmid DNA (reconstitute with 100 ul of water).

Reconstitution Method:

- 1. Centrifuge at 5,000xg for 5min.
- 2. Carefully open the tube and add 100ul of sterile water to dissolve the DNA.
- 3. Close the tube and incubate for 10 minutes at room temperature.
- 4. Briefly vortex the tube and then do a quick spin (less than 5000xg) to concentrate the liquid at the bottom.
- 5. Store the suspended plasmid at -20°C. The DNA is stable for at least one year from date of shipping when stored at -20°C.

RefSeq: <u>BC015086</u>, <u>AAH15086</u>

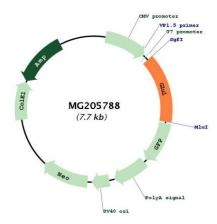
RefSeq Size: 1435 bp
RefSeq ORF: 1121 bp
Locus ID: 14645
Cytogenetics: 1 G3

Gene Summary:

Glutamine synthetase that catalyzes the ATP-dependent conversion of glutamate and ammonia to glutamine (By similarity). Its role depends on tissue localization: in the brain, it regulates the levels of toxic ammonia and converts neurotoxic glutamate to harmless glutamine, whereas in the liver, it is one of the enzymes responsible for the removal of ammonia (PubMed:25870278). Essential for proliferation of fetal skin fibroblasts (By similarity). Independently of its glutamine synthetase activity, required for endothelial cell migration during vascular development (PubMed:30158707). Involved in angiogenesis by regulating membrane localization and activation of the GTPase RHOJ, possibly by promoting RHOJ palmitoylation (By similarity). May act as a palmitoyltransferase for RHOJ: able to autopalmitoylate and then transfer the palmitoyl group to RHOJ (By similarity). Plays a role in ribosomal 40S subunit biogenesis (By similarity). [UniProtKB/Swiss-Prot Function]



Product images:



Circular map for MG205788