

## **Product datasheet for MG203891**

## Marchf8 (NM\_027920) Mouse Tagged ORF Clone

## **Product data:**

**Product Type:** Expression Plasmids

**Product Name:** Marchf8 (NM\_027920) Mouse Tagged ORF Clone

Tag: TurboGFP Symbol: Marchf8

Synonyms: 1300017E09Rik; M; Marc; MARCH-VIII; March8; Mir

Mammalian Cell Neomycin

Selection:


**Vector:** pCMV6-AC-GFP (PS100010)

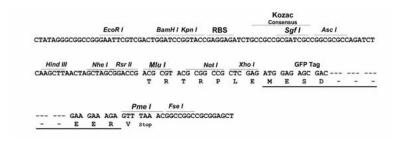
E. coli Selection: Ampicillin (100 ug/mL)

**Restriction Sites:** Sgfl-Mlul

**Cloning Scheme:** 

Cloning sites used for ORF Shuttling:





**ACCN:** NM\_027920

ORF Size: 858 bp



**OriGene Technologies, Inc.** 9620 Medical Center Drive, Ste 200

CN: techsupport@origene.cn

Rockville, MD 20850, US Phone: +1-888-267-4436 https://www.origene.com techsupport@origene.com EU: info-de@origene.com ORIGENE

**OTI Disclaimer:** The molecular sequence of this clone aligns with the gene accession number as a point of

> reference only. However, individual transcript sequences of the same gene can differ through naturally occurring variations (e.g. polymorphisms), each with its own valid existence. This clone is substantially in agreement with the reference, but a complete review of all prevailing

variants is recommended prior to use. More info

**OTI Annotation:** This clone was engineered to express the complete ORF with an expression tag. Expression

varies depending on the nature of the gene.

Components: The ORF clone is ion-exchange column purified and shipped in a 2D barcoded Matrix tube

containing 10ug of transfection-ready, dried plasmid DNA (reconstitute with 100 ul of water).

**Reconstitution Method:** 1. Centrifuge at 5,000xg for 5min.

2. Carefully open the tube and add 100ul of sterile water to dissolve the DNA.

3. Close the tube and incubate for 10 minutes at room temperature.

4. Briefly vortex the tube and then do a quick spin (less than 5000xg) to concentrate the liquid

at the bottom.

5. Store the suspended plasmid at -20°C. The DNA is stable for at least one year from date of

shipping when stored at -20°C.

NM 027920.5 RefSeq:

RefSeq Size: 4521 bp RefSeq ORF: 861 bp Locus ID: 71779 UniProt ID: Q9DBD2

Cytogenetics: 6 E3

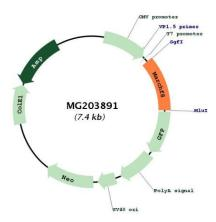
**Gene Summary:** The protein encoded by this gene is a member of the membrane-associated really interesting

> new gene-CH family of proteins. These proteins are E3 ubiquitin-protein ligases that modulate antigen presentation by downregulating major histocompatibility complex class II surface expression through endocytosis. The transcript is primarily expressed by dendritic cells and macrophages. Overexpression of this gene in antigen presenting cells results in immune defective phenotypes, including resistance to autoimmune disease onset. Alternative splicing

results in multiple transcript variants. [provided by RefSeq, Oct 2014]



## **Product images:**



Circular map for MG203891