

# **Product datasheet for MG203147**

## Ndufv2 (NM\_028388) Mouse Tagged ORF Clone

#### **Product data:**

**Product Type:** Expression Plasmids

Product Name: Ndufv2 (NM\_028388) Mouse Tagged ORF Clone

Tag: TurboGFP Symbol: Ndufv2

**Synonyms:** 2900010C23Rik

Mammalian Cell Neomycin

Selection:

**Vector:** pCMV6-AC-GFP (PS100010)

E. coli Selection: Ampicillin (100 ug/mL)

ORF Nucleotide >MG203147 representing NM\_028388

Sequence: Red=Cloning site Blue=ORF Green=Tags(s)

TTTTGTAATACGACTCACTATAGGGCGGCCGGGAATTCGTCGACTGGATCCGGTACCGAGGAGATCTGCC

GCCGCGATCGCC

CTGAACCACCCAAAGGACCTGGCTTTGGTGTGCAAGCAGGCCTT

ACGCGTACGCGGCCGCTCGAG - GFP Tag - GTTTAA



**OriGene Technologies, Inc.** 9620 Medical Center Drive, Ste 200

CN: techsupport@origene.cn

Rockville, MD 20850, US Phone: +1-888-267-4436 https://www.origene.com techsupport@origene.com EU: info-de@origene.com



Protein Sequence: >MG203147 representing NM\_028388


Red=Cloning site Green=Tags(s)

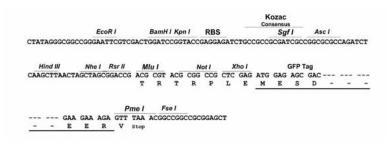
MFSLALRARATGLAAQWGRHARNLHKTAVHNGAGGALFVHRDTPENNPDTPFDFTPENYKRIEAIVKNYP EGHQAAAVLPVLDLAQRQNGWLPISAMNKVAEVLQVPPMRVYEVATFYTMYNRKPVGKYHIQVCTTTPCM LRDSDSILETLQRKLGIKVGETTPDKLFTLIEVECLGACVNAPMVQINDNYYEDLTPKDIEEIIDELKAG KVPKPGPRSGRFCCEPAGGLTSLTEPPKGPGFGVQAGL

**Restriction Sites:** 

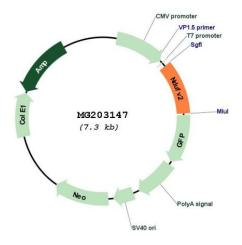
Sgfl-Mlul

**Cloning Scheme:** 





### Plasmid Map:



**ACCN:** NM\_028388

ORF Size: 744 bp

#### Ndufv2 (NM\_028388) Mouse Tagged ORF Clone - MG203147

**OTI Disclaimer:** The molecular sequence of this clone aligns with the gene accession number as a point of

reference only. However, individual transcript sequences of the same gene can differ through naturally occurring variations (e.g. polymorphisms), each with its own valid existence. This clone is substantially in agreement with the reference, but a complete review of all prevailing

variants is recommended prior to use. More info

**OTI Annotation:** This clone was engineered to express the complete ORF with an expression tag. Expression

varies depending on the nature of the gene.

**Components:** The ORF clone is ion-exchange column purified and shipped in a 2D barcoded Matrix tube

containing 10ug of transfection-ready, dried plasmid DNA (reconstitute with 100 ul of water).

**Reconstitution Method:** 1. Centrifuge at 5,000xg for 5min.

2. Carefully open the tube and add 100ul of sterile water to dissolve the DNA.

3. Close the tube and incubate for 10 minutes at room temperature.

4. Briefly vortex the tube and then do a quick spin (less than 5000xg) to concentrate the liquid

at the bottom.

5. Store the suspended plasmid at -20°C. The DNA is stable for at least one year from date of

shipping when stored at -20°C.

RefSeq: <u>NM 028388.3</u>, <u>NP 082664.1</u>

17 E1.1

 RefSeq Size:
 1474 bp

 RefSeq ORF:
 747 bp

 Locus ID:
 72900

 UniProt ID:
 Q9D6|6

Cytogenetics:

Gene Summary: This gene encodes a subunit of the NADH-ubiquinone oxidoreductase (complex I) enzyme,

which is a large, multimeric protein. It is the first enzyme complex in the mitochondrial electron transport chain and catalyzes the transfer of electrons from NADH to the electron acceptor ubiquinone. The proton gradient created by electron transfer drives the conversion of ADP to ATP. This gene is a core subunit and is conserved in prokaryotes and eukaryotes. The bovine ortholog of this protein has been characterized and is reported to contain an iron-sulfur cluster, which may be involved in electron transfer. In humans mutations in this gene are implicated in Parkinson's disease, bipolar disorder, schizophrenia, and have been found in one case of early onset hypertrophic cardiomyopathy and encephalopathy. A pseudogene of this gene is located on chromosome 3. Alternative splicing results in multiple transcript

variants encoding different isoforms. [provided by RefSeq, Jun 2013]