

## **Product datasheet for MG203141**

## Psma7 (NM\_011969) Mouse Tagged ORF Clone

## **Product data:**

**Product Type:** Expression Plasmids

**Product Name:** Psma7 (NM\_011969) Mouse Tagged ORF Clone

Tag: TurboGFP

Symbol: Psma7

Synonyms: C6-I

Mammalian Cell Neomycin

Selection:

**Vector:** pCMV6-AC-GFP (PS100010)

E. coli Selection: Ampicillin (100 ug/mL)

ORF Nucleotide >MG203141 representing NM\_011969

Sequence: Red=Cloning site Blue=ORF Green=Tags(s)

TTTTGTAATACGACTCACTATAGGGCGGCCGGGAATTCGTCGACTGGATCCGGTACCGAGGAGATCTGCC

GCCGCGATCGCC

ATGAGCTACGACCGCCCATCACCGTCTTCTCGCCCGACGGCCACCTCTTCCAAGTGGAGTACGCGCAGG
AGGCGGTCAAAAAGGGCTCCACCGCGGTTGGTGTTCTGAGGAAAAGAACATTGTTGTTCTTGGTGTGGAAAA
AAAATCAGTGGCCAAGCTACAAGATGAAAGAACAGTACGAAAAATCTGCGCCTTGGACGATAACGTCTGT
ATGGCCTTTGCAGGTCTCACCGCTGATGCAAGGATAGTCATCAACAGAGCCCGGGTAGAGTGCCAGAGCC
ACCGGCTGACAGTGGAGGACCCAGTGACTGTGGAGTACATCACCCGCTACATTGCGAGTCTGAAGCAGCG
TTATACACAGAGCAATGGGCGCAGGCCATTTGGTATCTCGGCCCTAATTGTGGGTTTTGACTTTGATGGC
ACTCCCAGACTCTATCAGACTGACCCCTCGGGCACATACCATGCTTGGAAGGCCAATGCCATAGGCCGGG
GCGCCAAGTCAGTGCGTGAATTTCTGGAGAAGAACTACACAGATGATGCCATTGAAACAGATGATCTGAC
CATCAAACTTGTGATCAAGGCACTGTTAGAGGTGGTCCAGTCAGGTGGCAAAAACATCGAACTTGCCGTC
ATGAGGCGGGATCAGCCCCTCAAGATTCTAAATCCTGAAGAAATTGAGAAGTATGTTGCTGAAATTGAGA

AGGAGAAAGAAAATGAAAAGAAGAAGCAAAAGAAAGCATCT

ACGCGTACGCGGCCGCTCGAG - GFP Tag - GTTTAA



**OriGene Technologies, Inc.** 9620 Medical Center Drive, Ste 200

CN: techsupport@origene.cn

Rockville, MD 20850, US Phone: +1-888-267-4436 https://www.origene.com techsupport@origene.com EU: info-de@origene.com



**Protein Sequence:** >MG203141 representing NM\_011969

Red=Cloning site Green=Tags(s)

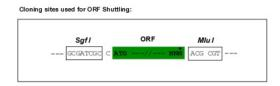
MSYDRAITVFSPDGHLFQVEYAQEAVKKGSTAVGVRGKDIVVLGVEKKSVAKLQDERTVRKICALDDNVC MAFAGLTADARIVINRARVECQSHRLTVEDPVTVEYITRYIASLKQRYTQSNGRRPFGISALIVGFDFDG TPRLYQTDPSGTYHAWKANAIGRGAKSVREFLEKNYTDDAIETDDLTIKLVIKALLEVVQSGGKNIELAV MRRDQPLKILNPEEIEKYVAEIEKEKEENEKKKQKKAS

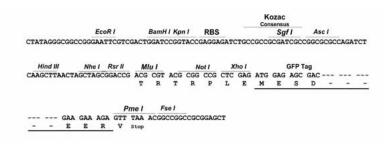
TRTRPLE - GFP Tag - V

**Restriction Sites:** 

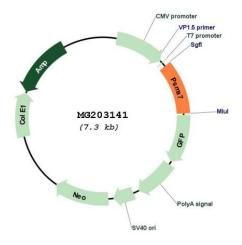
Sgfl-Mlul

**Cloning Scheme:** 





## Plasmid Map:



**ACCN:** NM\_011969

ORF Size: 744 bp



**OTI Disclaimer:** 

Due to the inherent nature of this plasmid, standard methods to replicate additional amounts of DNA in E. coli are highly likely to result in mutations and/or rearrangements. Therefore, OriGene does not guarantee the capability to replicate this plasmid DNA. Additional amounts of DNA can be purchased from OriGene with batch-specific, full-sequence verification at a reduced cost. Please contact our customer care team at <a href="mailto:customercom">customercom</a> or by calling 301.340.3188 option 3 for pricing and delivery.

The molecular sequence of this clone aligns with the gene accession number as a point of reference only. However, individual transcript sequences of the same gene can differ through naturally occurring variations (e.g. polymorphisms), each with its own valid existence. This clone is substantially in agreement with the reference, but a complete review of all prevailing variants is recommended prior to use. <u>More info</u>

**OTI Annotation:** 

This clone was engineered to express the complete ORF with an expression tag. Expression varies depending on the nature of the gene.

Components:

The ORF clone is ion-exchange column purified and shipped in a 2D barcoded Matrix tube containing 10ug of transfection-ready, dried plasmid DNA (reconstitute with 100 ul of water).

**Reconstitution Method:** 

- 1. Centrifuge at 5,000xg for 5min.
- 2. Carefully open the tube and add 100ul of sterile water to dissolve the DNA.
- 3. Close the tube and incubate for 10 minutes at room temperature.
- 4. Briefly vortex the tube and then do a quick spin (less than 5000xg) to concentrate the liquid at the bottom.
- 5. Store the suspended plasmid at -20°C. The DNA is stable for at least one year from date of shipping when stored at -20°C.

**RefSeq:** NM 011969.1, NP 036099.1

2 H4

RefSeq Size: 881 bp
RefSeq ORF: 747 bp
Locus ID: 26444
UniProt ID: Q9Z2U0

**Gene Summary:** 

Cytogenetics:

Component of the 20S core proteasome complex involved in the proteolytic degradation of most intracellular proteins. This complex plays numerous essential roles within the cell by associating with different regulatory particles. Associated with two 19S regulatory particles, forms the 26S proteasome and thus participates in the ATP-dependent degradation of ubiquitinated proteins. The 26S proteasome plays a key role in the maintenance of protein homeostasis by removing misfolded or damaged proteins that could impair cellular functions, and by removing proteins whose functions are no longer required. Associated with the PA200 or PA28, the 20S proteasome mediates ubiquitin-independent protein degradation. This type of proteolysis is required in several pathways including spermatogenesis (20S-PA200 complex) or generation of a subset of MHC class I-presented antigenic peptides (20S-PA28 complex).[UniProtKB/Swiss-Prot Function]