

## **Product datasheet for MG202568**

## Sod2 (NM\_013671) Mouse Tagged ORF Clone

## **Product data:**

**Product Type:** Expression Plasmids

**Product Name:** Sod2 (NM\_013671) Mouse Tagged ORF Clone

Tag: TurboGFP

Symbol: Sod2

Synonyms: MnSOD; Sod-2

Mammalian Cell

Selection:

Neomycin

**Vector:** pCMV6-AC-GFP (PS100010)

E. coli Selection: Ampicillin (100 ug/mL)

ORF Nucleotide >MG202568 representing NM\_013671

Sequence: Red=Cloning site Blue=ORF Green=Tags(s)

TTTTGTAATACGACTCACTATAGGGCGGCCGGGAATTCGTCGACTGGATCCGGTACCGAGGAGATCTGCC

GCCGCGATCGCC

GAGAATGTTACTGAAAGATACACAGCTTGCAAGAAG

ACGCGTACGCGGCCGCTCGAG - GFP Tag - GTTTAA



**OriGene Technologies, Inc.** 9620 Medical Center Drive, Ste 200

CN: techsupport@origene.cn

Rockville, MD 20850, US Phone: +1-888-267-4436 https://www.origene.com techsupport@origene.com EU: info-de@origene.com



**Protein Sequence:** >MG202568 representing NM\_013671

Red=Cloning site Green=Tags(s)


MLCRAACSTGRRLGPVAGAAGSRHKHSLPDLPYDYGALEPHINAQIMQLHHSKHHAAYVNNLNATEEKYH EALAKGDVTTQVALQPALKFNGGGHINHTIFWTNLSPKGGGEPKGELLEAIKRDFGSFEKFKEKLTAVSV GVQGSGWGWLGFNKEQGRLQIAACSNQDPLQGTTGLIPLLGIDVWEHAYYLQYKNVRPDYLKAIWNVINW ENVTERYTACKK

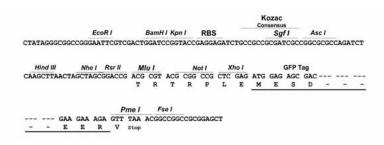
TRTRPLE - GFP Tag - V

**Restriction Sites:** 

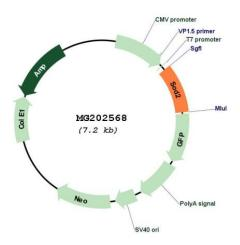
Sgfl-Mlul

**Cloning Scheme:** 





## Plasmid Map:



**ACCN:** NM\_013671

ORF Size: 666 bp



**OTI Disclaimer:** 

Due to the inherent nature of this plasmid, standard methods to replicate additional amounts of DNA in E. coli are highly likely to result in mutations and/or rearrangements. Therefore, OriGene does not guarantee the capability to replicate this plasmid DNA. Additional amounts of DNA can be purchased from OriGene with batch-specific, full-sequence verification at a reduced cost. Please contact our customer care team at <a href="mailto:customercom">customercom</a> or by calling 301.340.3188 option 3 for pricing and delivery.

The molecular sequence of this clone aligns with the gene accession number as a point of reference only. However, individual transcript sequences of the same gene can differ through naturally occurring variations (e.g. polymorphisms), each with its own valid existence. This clone is substantially in agreement with the reference, but a complete review of all prevailing variants is recommended prior to use. <u>More info</u>

OTI Annotation: This clone was engineered to express the complete ORF with an expression tag. Expression

varies depending on the nature of the gene.

**Components:** The ORF clone is ion-exchange column purified and shipped in a 2D barcoded Matrix tube

containing 10ug of transfection-ready, dried plasmid DNA (reconstitute with 100 ul of water).

**Reconstitution Method:** 1. Centrifuge at 5,000xg for 5min.

2. Carefully open the tube and add 100ul of sterile water to dissolve the DNA.

3. Close the tube and incubate for 10 minutes at room temperature.

4. Briefly vortex the tube and then do a quick spin (less than 5000xg) to concentrate the liquid

at the bottom.

5. Store the suspended plasmid at -20°C. The DNA is stable for at least one year from date of

shipping when stored at -20°C.

**RefSeq:** <u>NM 013671.3</u>, <u>NP 038699.2</u>

 RefSeq Size:
 3824 bp

 RefSeq ORF:
 669 bp

 Locus ID:
 20656

 UniProt ID:
 P09671

Cytogenetics: 17 8.75 cM

**Gene Summary:** Destroys superoxide anion radicals which are normally produced within the cells and which

are toxic to biological systems.[UniProtKB/Swiss-Prot Function]