

# **Product datasheet for MG202564**

## Rab21 (NM\_024454) Mouse Tagged ORF Clone

### **Product data:**

**Product Type:** Expression Plasmids

Product Name: Rab21 (NM\_024454) Mouse Tagged ORF Clone

Tag: TurboGFP

Symbol: Rab21

**Synonyms:** 9630024B22

Mammalian Cell

Selection:

Neomycin

Vector: pCMV6-AC-GFP (PS100010)

E. coli Selection: Ampicillin (100 ug/mL)

ORF Nucleotide >MG202564 representing NM\_024454

Sequence: Red=Cloning site Blue=ORF Green=Tags(s)

TTTTGTAATACGACTCACTATAGGGCGGCCGGGAATTCGTCGACTGGATCCGGTACCGAGGAGATCTGCC

GCCGCGATCGCC

CAAGCTCAGAGCAGCGGAGGGTGCTGTTCCTCCGGC

ACGCGTACGCGGCCGCTCGAG - GFP Tag - GTTTAA



**OriGene Technologies, Inc.** 9620 Medical Center Drive, Ste 200

CN: techsupport@origene.cn

Rockville, MD 20850, US Phone: +1-888-267-4436 https://www.origene.com techsupport@origene.com EU: info-de@origene.com



**Protein Sequence:** >MG202564 representing NM\_024454

Red=Cloning site Green=Tags(s)

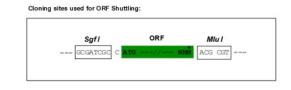
MAAAGGGAAAAAGRAYSFKVVLLGEGCVGKTSLVLRYCENKFNDKHITTLQASFLTKKLNIGGKRVNLAI WDTAGQERFHALGPIYYRDSNGAILVYDVTDEDSFQKVKNWVKELRKMLGNEICLCIVGNKIDLEKERHV SIQEAESYAESVGAKHYHTSAKQNKGIEELFLDLCKRMIETAQVDERAKGNGSSQAGAARRGVQIIDDEP QAQSSGGCCSSG

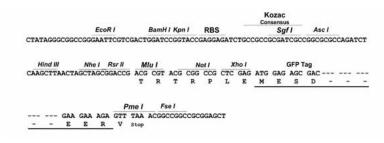
TRTRPLE - GFP Tag - V

Restriction Sites:

Sgfl-Mlul

**Cloning Scheme:** 





**ACCN:** NM\_024454

ORF Size: 666 bp

**OTI Disclaimer:** The molecular sequence of this clone aligns with the gene accession number as a point of

reference only. However, individual transcript sequences of the same gene can differ through naturally occurring variations (e.g. polymorphisms), each with its own valid existence. This clone is substantially in agreement with the reference, but a complete review of all prevailing

variants is recommended prior to use. More info

OTI Annotation: This clone was engineered to express the complete ORF with an expression tag. Expression

varies depending on the nature of the gene.

Components: The ORF clone is ion-exchange column purified and shipped in a 2D barcoded Matrix tube

containing 10ug of transfection-ready, dried plasmid DNA (reconstitute with 100 ul of water).



#### **Reconstitution Method:**

- 1. Centrifuge at 5,000xg for 5min.
- 2. Carefully open the tube and add 100ul of sterile water to dissolve the DNA.
- 3. Close the tube and incubate for 10 minutes at room temperature.
- 4. Briefly vortex the tube and then do a quick spin (less than 5000xg) to concentrate the liquid at the bottom.
- 5. Store the suspended plasmid at -20°C. The DNA is stable for at least one year from date of shipping when stored at -20°C.

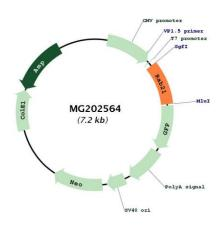
RefSeq: <u>NM 024454.1</u>, <u>NP 077774.1</u>

RefSeq Size: 1856 bp
RefSeq ORF: 669 bp
Locus ID: 216344
UniProt ID: P35282
Cytogenetics: 10 D2

**Gene Summary:** 

Regulates integrin internalization and recycling, but does not influence the traffic of endosomally translocated receptors in general (PubMed:16754960). As a result, may regulate cell adhesion and migration (PubMed:16754960). During the mitosis of adherent cells, controls the endosomal trafficking of integrins which is required for the successful completion of cytokinesis (PubMed:18804435). Involved in neurite growth (By similarity). Following SBF2/MTMT13-mediated activation in response to starvation-induced autophagy, binds to and regulates SNARE protein VAMP8 endolysosomal transport required for SNARE-mediated autophagosome-lysosome fusion (By similarity). [UniProtKB/Swiss-Prot Function]

## **Product images:**



Circular map for MG202564