

Product datasheet for MG202372

Hmg20b (BC003924) Mouse Tagged ORF Clone

Product data:

Product Type: Expression Plasmids

Product Name: Hmg20b (BC003924) Mouse Tagged ORF Clone

Tag: TurboGFP
Symbol: Hmg20b

Synonyms: Smarce1r, Hmgx2, BRAF35

Mammalian Cell Neomycin

Selection:

Vector: pCMV6-AC-GFP (PS100010)

E. coli Selection: Ampicillin (100 ug/mL)

ORF Nucleotide >MG202372 representing BC003924

Sequence: Red=Cloning site Blue=ORF Green=Tags(s)

TTTTGTAATACGACTCACTATAGGGCGGCCGGGAATTCGTCGACTGGATCCGGTACCGAGGAGATCTGCC

GCCGCGATCGCC

GCCAGCGAGCACCTG

ACGCGTACGCGGCCGCTCGAG - GFP Tag - GTTTAA



OriGene Technologies, Inc. 9620 Medical Center Drive, Ste 200

CN: techsupport@origene.cn

Rockville, MD 20850, US Phone: +1-888-267-4436 https://www.origene.com techsupport@origene.com EU: info-de@origene.com



Protein Sequence: >MG202372 representing BC003924

Red=Cloning site Green=Tags(s)


MLGAEWSKLQPAEKQRYLDEAEKEKQQYLKELWAYQQSEAYKVCTEKIQENKIKKEDSSSGLMNTLLNGH KGVDCDGFSTFDVPIFTEEFLDQNKAREAELRRLRKMNVAFEEQNAVLQRHTQSMSSARERLEQELALEE RRTLALQQQLQAVRQALTASFASLPVPGTGETPTLGTLDFYMARLHGAIERDPAQHERLIARVKEILARV ASEHL

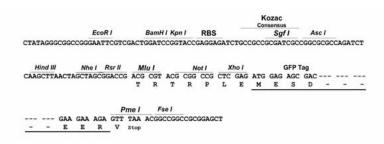
TRTRPLE - GFP Tag - V

Restriction Sites:

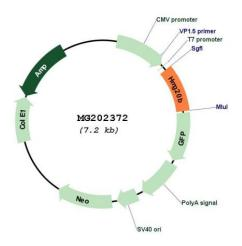
Sgfl-Mlul

Cloning Scheme:





Plasmid Map:



ACCN: BC003924

ORF Size: 645 bp

Hmg20b (BC003924) Mouse Tagged ORF Clone - MG202372

OTI Disclaimer: The molecular sequence of this clone aligns with the gene accession number as a point of

reference only. However, individual transcript sequences of the same gene can differ through naturally occurring variations (e.g. polymorphisms), each with its own valid existence. This clone is substantially in agreement with the reference, but a complete review of all prevailing

variants is recommended prior to use. More info

OTI Annotation: This clone was engineered to express the complete ORF with an expression tag. Expression

varies depending on the nature of the gene.

Components: The ORF clone is ion-exchange column purified and shipped in a 2D barcoded Matrix tube

containing 10ug of transfection-ready, dried plasmid DNA (reconstitute with 100 ul of water).

Reconstitution Method: 1. Centrifuge at 5,000xg for 5min.

2. Carefully open the tube and add 100ul of sterile water to dissolve the DNA.

3. Close the tube and incubate for 10 minutes at room temperature.

4. Briefly vortex the tube and then do a quick spin (less than 5000xg) to concentrate the liquid

at the bottom.

5. Store the suspended plasmid at -20°C. The DNA is stable for at least one year from date of

shipping when stored at -20°C.

 RefSeq:
 BC003924.1

 RefSeq Size:
 1545 bp

 RefSeq ORF:
 647 bp

 Locus ID:
 15353

Cytogenetics: 10 39.72 cM

Gene Summary: Required for correct progression through G2 phase of the cell cycle and entry into mitosis.

Required for RCOR1/CoREST mediated repression of neuronal specific gene promoters (By

similarity).[UniProtKB/Swiss-Prot Function]