

Product datasheet for MG202237

Mpzl1 (NM 001001880) Mouse Tagged ORF Clone

Product data:

Product Type: Expression Plasmids

Product Name: Mpzl1 (NM_001001880) Mouse Tagged ORF Clone

Tag: TurboGFP

Symbol: Mpzl1

Synonyms: 1110007A10Rik; PZR

Mammalian Cell

Selection:

Neomycin

Vector: pCMV6-AC-GFP (PS100010)

E. coli Selection: Ampicillin (100 ug/mL)

ORF Nucleotide >MG202237 representing NM_001001880 Sequence: Red=Cloning site Blue=ORF Green=Tags(s)

TTTTGTAATACGACTCACTATAGGGCGGCCGGGAATTCGTCGACTGGATCCGGTACCGAGGAGATCTGCC

GCCGCGATCGCC

ACGCGTACGCGGCCGCTCGAG - GFP Tag - GTTTAA

Protein Sequence: >MG202237 representing NM_001001880

Red=Cloning site Green=Tags(s)

MAEAVGAVALIAAPARRRWLWSVLAAMLGLLTARISALEVHTPKEIFVVNGTQGKLTCTFDSPNTTGWLT TVSWSFQPDGTDSAVSFFHYSQGQVYIGDYPPFKDRVTWAGDLDKKDASINIENIQAVHNGTYICDVKNP PDIVVRPGHIRLHVVEIDNLLVFLVWVVVGTVTAVVLGLTLLISLVLVVLYRRKHSKRDYTGAQSFTHS

TRTRPLE - GFP Tag - V

Restriction Sites: Sgfl-Mlul



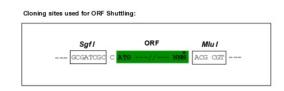
OriGene Technologies, Inc. 9620 Medical Center Drive, Ste 200

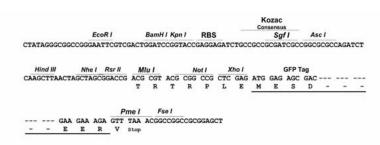
CN: techsupport@origene.cn

Rockville, MD 20850, US Phone: +1-888-267-4436 https://www.origene.com techsupport@origene.com EU: info-de@origene.com

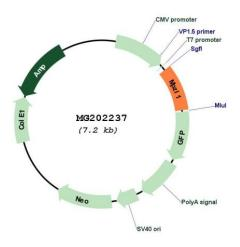


Cloning Scheme:





Plasmid Map:



ACCN: NM_001001880

ORF Size: 627 bp

OTI Disclaimer: The molecular sequence of this clone aligns with the gene accession number as a point of

reference only. However, individual transcript sequences of the same gene can differ through naturally occurring variations (e.g. polymorphisms), each with its own valid existence. This clone is substantially in agreement with the reference, but a complete review of all prevailing

variants is recommended prior to use. More info

OTI Annotation: This clone was engineered to express the complete ORF with an expression tag. Expression

varies depending on the nature of the gene.

Components: The ORF clone is ion-exchange column purified and shipped in a 2D barcoded Matrix tube

containing 10ug of transfection-ready, dried plasmid DNA (reconstitute with 100 ul of water).



Reconstitution Method:

- 1. Centrifuge at 5,000xg for 5min.
- 2. Carefully open the tube and add 100ul of sterile water to dissolve the DNA.
- 3. Close the tube and incubate for 10 minutes at room temperature.
- 4. Briefly vortex the tube and then do a quick spin (less than 5000xg) to concentrate the liquid at the bottom.
- 5. Store the suspended plasmid at -20°C. The DNA is stable for at least one year from date of shipping when stored at -20°C.

RefSeq: <u>NM 001001880.2</u>

RefSeq Size: 2205 bp
RefSeq ORF: 630 bp
Locus ID: 68481
UniProt ID: Q3TEW6
Cytogenetics: 1 H2.3

Gene Summary: Cell surface receptor, which is involved in signal transduction processes. Recruits

PTPN11/SHP-2 to the cell membrane and is a putative substrate of PTPN11/SHP-2. Is a major receptor for concanavalin-A (ConA) and is involved in cellular signaling induced by ConA, which probably includes Src family tyrosine-protein kinases. Isoform 2 seems to have a dominant negative role; it blocks tyrosine phosphorylation of MPZL1 induced by ConA. Isoform 1, but not isoform 2, may be involved in regulation of integrin-mediated cell motility

(By similarity).[UniProtKB/Swiss-Prot Function]