

# **Product datasheet for MG202191**

# Sike1 (NM 025679) Mouse Tagged ORF Clone

## **Product data:**

**Product Type:** Expression Plasmids

**Product Name:** Sike1 (NM\_025679) Mouse Tagged ORF Clone

Tag: TurboGFP

Symbol: Sike1

**Synonyms:** 2810005O12Rik; 5730470L24Rik; Al450236; Al839862; Sike; Sikeb

Mammalian Cell

Selection:

Neomycin

**Vector:** pCMV6-AC-GFP (PS100010)

E. coli Selection: Ampicillin (100 ug/mL)

ORF Nucleotide >MG202191 representing NM\_025679

Sequence: Red=Cloning site Blue=ORF Green=Tags(s)

TTTTGTAATACGACTCACTATAGGGCGGCCGGGAATTCGTCGACTGGATCCGGTACCGAGGAGATCTGCC

GCCGCGATCGCC

 ${\tt CAGTGAATCTCTGCAGGTTGGAAAAGAAAGCTCTGTGGCTCCTGCCTCTCAGACCATCAAG}$ 

ACGCGTACGCGGCCGCTCGAG - GFP Tag - GTTTAA

**Protein Sequence:** >MG202191 representing NM\_025679

Red=Cloning site Green=Tags(s)

MSCTIEKILTDAKTLLERLREHDAAAESLVDQSAALHRRVAAMREAGAVLPEQYQEDASDVKDMSKYKPH ILLSQENTQIRDLQQENRELWVSLEEHQDALELIMSKYRKQMLQLMVAKKAVDAEPVLKAHQSHSAEIES QIDRICEMGAVMRRAVQVDDNQFCKVQERLAQLELENKELRELLSISSESLQVGKESSVAPASQTIK

TRTRPLE - GFP Tag - V

**Restriction Sites:** Sgfl-Mlul



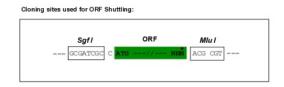
**OriGene Technologies, Inc.** 9620 Medical Center Drive, Ste 200

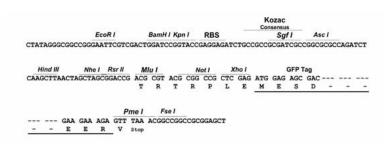
CN: techsupport@origene.cn

Rockville, MD 20850, US Phone: +1-888-267-4436 https://www.origene.com techsupport@origene.com EU: info-de@origene.com

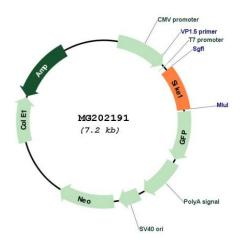


### **Cloning Scheme:**





#### Plasmid Map:



**ACCN:** NM\_025679

ORF Size: 621 bp

**OTI Disclaimer:** The molecular sequence of this clone aligns with the gene accession number as a point of

reference only. However, individual transcript sequences of the same gene can differ through naturally occurring variations (e.g. polymorphisms), each with its own valid existence. This clone is substantially in agreement with the reference, but a complete review of all prevailing

variants is recommended prior to use. More info

**OTI Annotation:** This clone was engineered to express the complete ORF with an expression tag. Expression

varies depending on the nature of the gene.

**Components:** The ORF clone is ion-exchange column purified and shipped in a 2D barcoded Matrix tube

containing 10ug of transfection-ready, dried plasmid DNA (reconstitute with 100 ul of water).



**Reconstitution Method:** 

- 1. Centrifuge at 5,000xg for 5min.
- 2. Carefully open the tube and add 100ul of sterile water to dissolve the DNA.
- 3. Close the tube and incubate for 10 minutes at room temperature.
- 4. Briefly vortex the tube and then do a quick spin (less than 5000xg) to concentrate the liquid at the bottom.
- 5. Store the suspended plasmid at -20°C. The DNA is stable for at least one year from date of shipping when stored at -20°C.

**RefSeq:** <u>NM 025679.3</u>

RefSeq Size: 2802 bp
RefSeq ORF: 624 bp
Locus ID: 66641
UniProt ID: Q9CPR7
Cytogenetics: 3 F2.2

**Gene Summary:** Physiological suppressor of IKK-epsilon and TBK1 that plays an inhibitory role in virus- and

TLR3-triggered IRF3. Inhibits TLR3-mediated activation of interferon-stimulated response elements (ISRE) and the IFN-beta promoter. May act by disrupting the interactions of IKBKE or

TBK1 with TICAM1/TRIF, IRF3 and DDX58/RIG-I. Does not inhibit NF-kappa-B activation

pathways (By similarity).[UniProtKB/Swiss-Prot Function]