

## **Product datasheet for MG201904**

## Mbp (NM 001025245) Mouse Tagged ORF Clone

**Product data:** 

**Product Type:** Expression Plasmids

**Product Name:** Mbp (NM\_001025245) Mouse Tagged ORF Clone

Tag: TurboGFP

Symbol: Mbp

Synonyms: C76307; goll; golli-mbp; Hmbpr; jv; jve; mld; R75289; shi

Mammalian Cell

Selection:

Neomycin

Vector: pCMV6-AC-GFP (PS100010)

E. coli Selection: Ampicillin (100 ug/mL)

ORF Nucleotide >MG201904 representing NM\_001025245
Sequence: Red=Cloning site Blue=ORF Green=Tags(s)

TTTTGTAATACGACTCACTATAGGGCGGCCGGGAATTCGTCGACTGGATCCGGTACCGAGGAGATCTGCC

GCCGCGATCGCC

ATGGGAAACCACTCTGGAAAGAGAGAATTATCTGCTGAGAAGGCCAGTAAGGATGGAGAGATTCACCGAG
GAGAGGCTGGAAAGAAGAGAGAGAGATTTCTCCAGACGGCCTCAGAGGACAGTGATGTTTTGG
GGAGGCAGATGCGATCCAGAACAATGGGACCTCGGCTGAGGACACGGCGGTGACAGACTCCAAGCACACA
GCAGACCCAAAGAATAACTGGCAAGGCGCCCCACCCAGCTGACCCAGGGAACCGCCCCCACTTGATCCGCC
TCTTTTCCCGAGATGCCCCGGGAAGGGACGACACACCTTCAAAGACAGGCCCTCAGAGTCCGACGAGCT
TCAGACCATCCAAGAAGACCCCACAGCAGCTTCCGGAGGCCTGGATGTGATGGCATCACAGAAGACCC
TCACAGCGATCCAAGTACCTGGCCACAGCAAGTACCATGGACCATGCCAGGCATGGCTTCCTCCCAAGGC
ACAGAGACACGGGCATCCTTGACTCCATCGGGCGCTTCTTTAGCGGTGACAGGGGTGCCCCAAGCGGGG

CTCTGGCAAGGTGAGCTCCGAGCCG

ACGCGTACGCGGCCGCTCGAG - GFP Tag - GTTTAA

Protein Sequence: >MG201904 representing NM\_001025245

Red=Cloning site Green=Tags(s)

MGNHSGKRELSAEKASKDGEIHRGEAGKKRSVGKLSQTASEDSDVFGEADAIQNNGTSAEDTAVTDSKHT ADPKNNWQGAHPADPGNRPHLIRLFSRDAPGREDNTFKDRPSESDELQTIQEDPTAASGGLDVMASQKRP

SQRSKYLATASTMDHARHGFLPRHRDTGILDSIGRFFSGDRGAPKRGSGKVSSEP

TRTRPLE - GFP Tag - V

**Restriction Sites:** Sgfl-Mlul



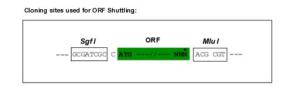
**OriGene Technologies, Inc.** 9620 Medical Center Drive, Ste 200

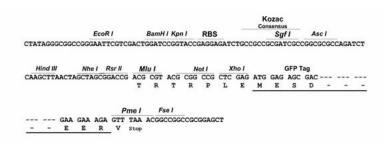
CN: techsupport@origene.cn

Rockville, MD 20850, US Phone: +1-888-267-4436 https://www.origene.com techsupport@origene.com EU: info-de@origene.com



## **Cloning Scheme:**





**ACCN:** NM\_001025245

ORF Size: 585 bp

**OTI Disclaimer:** The molecular sequence of this clone aligns with the gene accession number as a point of

reference only. However, individual transcript sequences of the same gene can differ through naturally occurring variations (e.g. polymorphisms), each with its own valid existence. This clone is substantially in agreement with the reference, but a complete review of all prevailing

variants is recommended prior to use. More info

**OTI Annotation:** This clone was engineered to express the complete ORF with an expression tag. Expression

varies depending on the nature of the gene.

Components: The ORF clone is ion-exchange column purified and shipped in a 2D barcoded Matrix tube

containing 10ug of transfection-ready, dried plasmid DNA (reconstitute with 100 ul of water).

**Reconstitution Method:** 1. Centrifuge at 5,000xg for 5min.

2. Carefully open the tube and add 100ul of sterile water to dissolve the DNA.

3. Close the tube and incubate for 10 minutes at room temperature.

4. Briefly vortex the tube and then do a quick spin (less than 5000xg) to concentrate the liquid

at the bottom.

5. Store the suspended plasmid at -20°C. The DNA is stable for at least one year from date of

shipping when stored at -20°C.

**Note:** Plasmids are not sterile. For experiments where strict sterility is required, filtration with

0.22um filter is required.

**RefSeq:** <u>NM 001025245.1</u>, <u>NP 001020416.1</u>

RefSeq Size: 4820 bp
RefSeq ORF: 588 bp
Locus ID: 17196



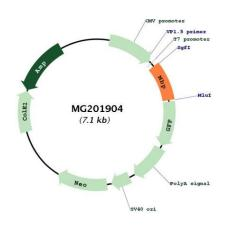
UniProt ID: P04370

Cytogenetics: 18 55.84 cM

**Gene Summary:** The protein encoded by the classic Mbp gene is a major constituent of the myelin sheath of

oligodendrocytes and Schwann cells in the nervous system. However, Mbp-related transcripts are also present in the bone marrow and the immune system. These mRNAs arise from the long Mbp gene (otherwise called "Golli-Mbp") that contains 3 additional exons located upstream of the classic Mbp exons. Alternative splicing from the Golli and the Mbp transcription start sites gives rise to 2 sets of Mbp-related transcripts and gene products. The Golli mRNAs contain 3 exons unique to Golli-Mbp, spliced in-frame to 1 or more Mbp exons. They encode hybrid proteins that have N-terminal Golli aa sequence linked to Mbp aa sequence. The second family of transcripts contain only Mbp exons and produce the well characterized myelin basic proteins. This complex gene structure is conserved among species suggesting that the Mbp transcription unit is an integral part of the Golli transcription unit and that this arrangement is important for the function and/or regulation of these genes. Mutation of the Mbp gene is associated with the 'shiverer' and 'myelin deficient' phenotypes in mouse. [provided by RefSeq, Jul 2008]

## **Product images:**



Circular map for MG201904