

Product datasheet for MG201606

Igf2 (BC053489) Mouse Tagged ORF Clone

Product data:

Product Type: Expression Plasmids

Product Name: Igf2 (BC053489) Mouse Tagged ORF Clone

Tag: TurboGFP

Symbol: lgf2

Synonyms: lgf-Il, Mpr, M6pr, Peg2

Mammalian Cell Neomycin

Selection:

Vector: pCMV6-AC-GFP (PS100010)

E. coli Selection: Ampicillin (100 ug/mL)

ORF Nucleotide >MG201606 representing BC053489

Sequence: Red=Cloning site Blue=ORF Green=Tags(s)

TTTTGTAATACGACTCACTATAGGGCGGCCGGGAATTCGTCGACTGGATCCGGTACCGAGGAGATCTGCC

GCCGCGATCGCC

ATGGGGATCCCAGTGGGGAAGTCGATGTTGGTGCTTCTCATCTCTTTTGGCCTTCGCCTTGTGCTGCATCG
CTGCTTACGGCCCCGGAGAGACTCTGTGCGGAGGGGAGCTTGTTGACACGCTTCAGTTTGTCTGTTCGGA
CCGCGGCTTCTACTTCAGCAGGCCTTCAAGCCGTGCCAACCGTCGCAGCCGTGGCATCGTGGAAGAGTGC
TGCTTCCGCAGCTGCGACCTGGCCCTCCTGGAGACATACTGTGCCACCCCCGCCAAGTCCGAGAGGGACG
TGTCTACCTCTCAGGCCGTACTTCCCGACGACTTCCCCAGATACCCCGTGGGCAAGTTCTTCCAATATGA
CACCTGGAGACAGTCCGCGGGACGCCTGCGCAGAGGCCTGCCCTCCTGCGTGCCCCCCGCCGGGGTCGC
ATGCTTGCCAAAGAGCTCAAAGAGTTCAGAGAGGCCAAACGTCATCGTCCCCTGATCGTTTACCACCCA

AAGACCCCGCCCACGGGGGAGCCTCTTCGGAGATGTCCAGCAACCATCAG

ACGCGTACGCGGCCGCTCGAG - GFP Tag - GTTTAA

Protein Sequence: >MG201606 representing BC053489

Red=Cloning site Green=Tags(s)

MGIPVGKSMLVLLISLAFALCCIAAYGPGETLCGGELVDTLQFVCSDRGFYFSRPSSRANRRSRGIVEEC CFRSCDLALLETYCATPAKSERDVSTSQAVLPDDFPRYPVGKFFQYDTWRQSAGRLRRGLPALLRARRGR

 ${\tt MLAKELKEFREAKRHRPLIVLPPKDPAHGGASSEMSSNHQ}$

TRTRPLE - GFP Tag - V

Restriction Sites: Sgfl-Mlul



OriGene Technologies, Inc. 9620 Medical Center Drive, Ste 200

CN: techsupport@origene.cn

Rockville, MD 20850, US Phone: +1-888-267-4436 https://www.origene.com techsupport@origene.com EU: info-de@origene.com



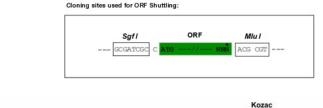
Cloning Scheme:

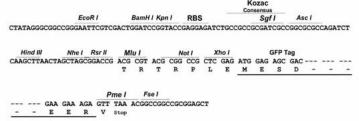
OTI Disclaimer:

OTI Annotation:

Components:

Reconstitution Method:





ACCN: BC053489 **ORF Size:** 540 bp

Due to the inherent nature of this plasmid, standard methods to replicate additional amounts of DNA in E. coli are highly likely to result in mutations and/or rearrangements. Therefore, OriGene does not guarantee the capability to replicate this plasmid DNA. Additional amounts of DNA can be purchased from OriGene with batch-specific, full-sequence verification at a reduced cost. Please contact our customer care team at custsupport@origene.com or by calling 301.340.3188 option 3 for pricing and delivery.

The molecular sequence of this clone aligns with the gene accession number as a point of reference only. However, individual transcript sequences of the same gene can differ through naturally occurring variations (e.g. polymorphisms), each with its own valid existence. This clone is substantially in agreement with the reference, but a complete review of all prevailing variants is recommended prior to use. <u>More info</u>

This clone was engineered to express the complete ORF with an expression tag. Expression varies depending on the nature of the gene.

The ORF clone is ion-exchange column purified and shipped in a 2D barcoded Matrix tube containing 10ug of transfection-ready, dried plasmid DNA (reconstitute with 100 ul of water).

1. Centrifuge at 5,000xg for 5min.

- 2. Carefully open the tube and add 100ul of sterile water to dissolve the DNA.
- 3. Close the tube and incubate for 10 minutes at room temperature.
- 4. Briefly vortex the tube and then do a quick spin (less than 5000xg) to concentrate the liquid at the bottom.
- 5. Store the suspended plasmid at -20°C. The DNA is stable for at least one year from date of shipping when stored at -20°C.



RefSeq: <u>BC053489</u>, <u>AAH53489</u>

RefSeq Size:1532 bpRefSeq ORF:542 bpLocus ID:16002

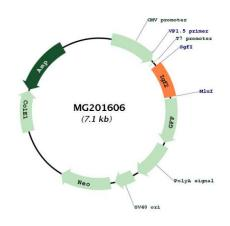
Cytogenetics: 7 87.99 cM

Gene Summary: This gene encodes a member of the insulin-like growth factor (IGF) family of proteins that

promote growth and development during fetal and postnatal life. It is an imprinted gene that is expressed only from the paternal allele. The encoded protein undergoes proteolytic processing to generate a mature peptide. The transgenic overexpression of this gene in mice results in prenatal overgrowth, polyhydramnios, fetal and neonatal lethality, disproportionate organ overgrowth including tongue enlargement, and skeletal abnormalities. Mice lacking the encoded protein exhibit growth deficiency. Alternative splicing results in multiple transcript variants encoding different isoforms that may undergo similar processing to generate mature

protein. [provided by RefSeq, Oct 2015]

Product images:



Circular map for MG201606