

Product datasheet for MG201552

Copz1 (NM_019817) Mouse Tagged ORF Clone

Product data:

Product Type: Expression Plasmids

Product Name: Copz1 (NM 019817) Mouse Tagged ORF Clone

Tag: TurboGFP

Symbol: Copz1

Synonyms: 5930435A22Rik; AA407760; D4Ertd360e

Mammalian Cell

Selection:

Neomycin

Vector: pCMV6-AC-GFP (PS100010)

E. coli Selection: Ampicillin (100 ug/mL)

ORF Nucleotide >MG201552 representing NM_019817

Sequence: Red=Cloning site Blue=ORF Green=Tags(s)

TTTTGTAATACGACTCACTATAGGGCCGGCCGGGAATTCGTCGACTGGATCCGGTACCGAGGAGATCTGCC

GCCGCGATCGCC

ATGGAGGCGCTGATTTTGGAGCCCTCCCTGTACACTGTCAAGGCCATCCTGATTCTGGACAATGATGAGAGACCGACTCTTCGCCCAAGTACTATGACGACACCTACCCCAGTGTCAAGGAGCAAAAAGGCCTTTGAGAAGAACCCATCCGCACGACCGATCGGACGACACCTACCCCCAGTGTCAAGAGGATTGACAGTGGTCTATAAAAAGTAGCATCGATCTCTATTTCTATGTGATTGGCAGCTCCTATGAAAATGAGCTGATGCTTATGCTGGAGAACTGCCTCTTCGATTCCCTGAGCCAGATGCTGAGGAAAATGTAGAAAAAGCGAGCTTTGCTGGAGAACAGTGGAGAGCCCTCTTCTTGGCTGTGGATGAAATTGTAGATGGAGGGGTGATCCTAGAGAGCGACCCCCAGCAAGTGGTGCACCGGGTGGCTTTTGAGGGGGTGAAGACGTCCCCCTTACAGAGACCAGACCGTGTCTCAGGTGC

TGCAGTCAGCCAAAGAACAGATCAAGTGGTCCCTCCTTCGG

ACGCGTACGCGGCCGCTCGAG - GFP Tag - GTTTAA

Protein Sequence: >MG201552 representing NM_019817

Red=Cloning site Green=Tags(s)

MEALILEPSLYTVKAILILDNDGDRLFAKYYDDTYPSVKEQKAFEKNIFNKTHRTDSEIALLEGLTVVYK SSIDLYFYVIGSSYENELMLMAVLNCLFDSLSQMLRKNVEKRALLENMEGLFLAVDEIVDGGVILESDPQ

QVVHRVALRGEDVPLTEQTVSQVLQSAKEQIKWSLLR

TRTRPLE - GFP Tag - V

Restriction Sites: Sgfl-Mlul



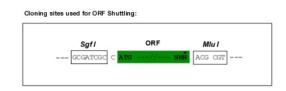
OriGene Technologies, Inc. 9620 Medical Center Drive, Ste 200

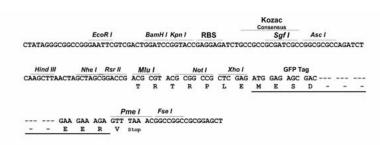
CN: techsupport@origene.cn

Rockville, MD 20850, US Phone: +1-888-267-4436 https://www.origene.com techsupport@origene.com EU: info-de@origene.com

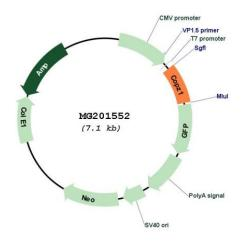


Cloning Scheme:





Plasmid Map:



ACCN: NM_019817

ORF Size: 531 bp

OTI Disclaimer: The molecular sequence of this clone aligns with the gene accession number as a point of

reference only. However, individual transcript sequences of the same gene can differ through naturally occurring variations (e.g. polymorphisms), each with its own valid existence. This clone is substantially in agreement with the reference, but a complete review of all prevailing

variants is recommended prior to use. More info

OTI Annotation: This clone was engineered to express the complete ORF with an expression tag. Expression

varies depending on the nature of the gene.



Components: The ORF clone is ion-exchange column purified and shipped in a 2D barcoded Matrix tube

containing 10ug of transfection-ready, dried plasmid DNA (reconstitute with 100 ul of water).

Reconstitution Method: 1. Centrifuge at 5,000xg for 5min.

2. Carefully open the tube and add 100ul of sterile water to dissolve the DNA.

3. Close the tube and incubate for 10 minutes at room temperature.

4. Briefly vortex the tube and then do a quick spin (less than 5000xg) to concentrate the liquid

at the bottom.

5. Store the suspended plasmid at -20°C. The DNA is stable for at least one year from date of

shipping when stored at -20°C.

RefSeq: <u>NM 019817.2</u>

 RefSeq Size:
 1672 bp

 RefSeq ORF:
 534 bp

 Locus ID:
 56447

 UniProt ID:
 P61924

Cytogenetics: 15 58.74 cM

Gene Summary: The coatomer is a cytosolic protein complex that binds to dilysine motifs and reversibly

associates with Golgi non-clathrin-coated vesicles, which further mediate biosynthetic protein transport from the ER, via the Golgi up to the trans Golgi network. Coatomer complex is required for budding from Golgi membranes, and is essential for the retrograde Golgi-to-ER transport of dilysine-tagged proteins. In mammals, the coatomer can only be recruited by membranes associated to ADP-ribosylation factors (ARFs), which are small GTP-binding proteins; the complex also influences the Golgi structural integrity, as well as the processing,

activity, and endocytic recycling of LDL receptors (By similarity).[UniProtKB/Swiss-Prot

Function]