

Product datasheet for MG201183

Uxt (BC082294) Mouse Tagged ORF Clone

Product data:

Product Type: Expression Plasmids

Product Name: Uxt (BC082294) Mouse Tagged ORF Clone

Tag: TurboGFP

Symbol: Uxt

Synonyms: 0910002B17Rik

Mammalian Cell Neomycin

Selection:

Vector: pCMV6-AC-GFP (PS100010)

E. coli Selection: Ampicillin (100 ug/mL)

ORF Nucleotide >MG201183 representing BC082294

Sequence: Red=Cloning site Blue=ORF Green=Tags(s)

TTTTGTAATACGACTCACTATAGGGCGGCCGGGAATTCGTCGACTGGATCCGGTACCGAGGAGATCTGCC

GCCGCGATCGCC

ATGGCGACGCCCCGAAACGGCGGGCCTTGGATACGGTGGGGGAGAAAGTGCTGCGGTACGAGACCTTTA
TCAGTGACGTACTGCAGCGAGACTTGCAAAAGGTGCTGGATCATCGAGACAAGGTATATGAGCAGCTGTC
CGTATATCTTCAACTAAGAAATGTCATTGAGCGACTCCAGGAAACTAATCACTCGGAGTTATATATGCAG
GTGGATTTGGGCTGTAACTTCTTCGTTGACACAGTGGTCCCAGATACTTCACGCATCTATGTGGCCCTGG
GATATGGTTTTTTCCTGGAACTGACACTGGCTGAAGCACTCAAGTTCATTGACCGAAAGAGTTCTCTCCT
CACAGAGCTCAGCGACAGCCTCACCAAGGACTCCATGAATATCAAGGCCCATATCCACATGATGCTAGAG

GGACTTAGAGAACTACAAGGCCTGCAGAATTTCCCAGAGCCATCTCCCCAT

ACGCGTACGCGGCCGCTCGAG - GFP Tag - GTTTAA

Protein Sequence: >MG201183 representing BC082294

Red=Cloning site Green=Tags(s)

MATPPKRRALDTVGEKVLRYETFISDVLQRDLQKVLDHRDKVYEQLSVYLQLRNVIERLQETNHSELYMQ VDLGCNFFVDTVVPDTSRIYVALGYGFFLELTLAEALKFIDRKSSLLTELSDSLTKDSMNIKAHIHMMLE

GLRELQGLQNFPEPSPH

TRTRPLE - GFP Tag - V

Restriction Sites: Sgfl-Mlul



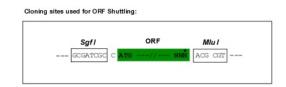
OriGene Technologies, Inc. 9620 Medical Center Drive, Ste 200

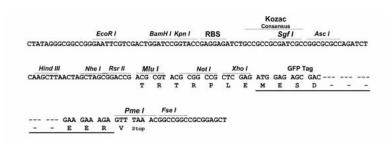
CN: techsupport@origene.cn

Rockville, MD 20850, US Phone: +1-888-267-4436 https://www.origene.com techsupport@origene.com EU: info-de@origene.com

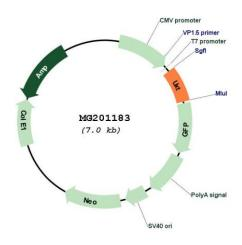


Cloning Scheme:





Plasmid Map:



ACCN: BC082294 **ORF Size:** 473 bp

OTI Disclaimer: The molecular sequence of this clone aligns with the gene accession number as a point of

reference only. However, individual transcript sequences of the same gene can differ through naturally occurring variations (e.g. polymorphisms), each with its own valid existence. This clone is substantially in agreement with the reference, but a complete review of all prevailing

variants is recommended prior to use. More info

OTI Annotation: This clone was engineered to express the complete ORF with an expression tag. Expression

varies depending on the nature of the gene.



Components:

The ORF clone is ion-exchange column purified and shipped in a 2D barcoded Matrix tube containing 10ug of transfection-ready, dried plasmid DNA (reconstitute with 100 ul of water).

Reconstitution Method:

- 1. Centrifuge at 5,000xg for 5min.
- 2. Carefully open the tube and add 100ul of sterile water to dissolve the DNA.
- 3. Close the tube and incubate for 10 minutes at room temperature.
- 4. Briefly vortex the tube and then do a quick spin (less than 5000xg) to concentrate the liquid at the bottom.
- 5. Store the suspended plasmid at -20°C. The DNA is stable for at least one year from date of shipping when stored at -20°C.

RefSeq: <u>BC082294</u>, <u>AAH82294</u>

RefSeq Size: 558 bp
RefSeq ORF: 473 bp
Locus ID: 22294
Cytogenetics: X A1.3

Gene Summary: Inv

Involved in gene transcription regulation. Acts in concert with the corepressor URI1 to regulate androgen receptor AR-mediated transcription. Together with URI1, associates with chromatin to the NKX3-1 promoter region. Negatively regulates the transcriptional activity of the estrogen receptor ESR1 by inducing its translocation into the cytoplasm. May act as nuclear chaperone that facilitates the formation of the NF-kappa-B enhanceosome and thus positively regulates NF-kappa-B transcription activity. Potential component of mitochondrial-associated LRPPRC, a multidomain organizer that potentially integrates mitochondria and the microtubular cytoskeleton with chromosome remodeling. Increasing concentrations of UXT contributes to progressive aggregation of mitochondria and cell death potentially through its association with LRPPRC. Suppresses cell transformation and it might mediate this function by interaction and inhibition of the biological activity of cell proliferation and survival stimulatory factors like MECOM.[UniProtKB/Swiss-Prot Function]